









#### **Monthly Investor Report**

#### Index

- 1. Contact Information
- 2. Reporting Contact Details
- 3. Counterparty History
- 4. Overview Dates
- 5. Portfolio Information
- 6. Replenishment Fund / Reserves
- 7. Performance Data
- 8. Defaulted Amount & Recovery Amount
- 8.a Defaulted Amount & Recovery Amount -Lease Level Data
- 8.b Defaulted Amount & Recovery Amount -Lease Level Data (Out of Deal)
- 9. Outstanding Notes Balance
- 10. Initial Aggregate Lease Balance
- 10.a Initial Aggregate Lease Balance (Graph)
- 11. Aggregate Discounted Lease Balance
- 11.a Aggregate Discounted Lease Balance (Graph)
- 12. Lessee Concentration
- 13. Geographical Distribution
- 13.a Geographical Distribution (Graph)
- 14. Object Type
- 15. Fuel Type
- 16. Delinguencies
- 16.a. Delinquency Analysis
- 17. Seasoning
- 17.a Seasoning (Graph)
- 18. Remaining Term
- 18.a Remaining Term (Graph)
- 19. Original Term
- 19.a Original Term (Graph)
- 20. Vehicle Class
- 21. Payment Type
- 22. Contracts per Lessee
- 23. Amortisation
- 24. Priority of Payments
- 25. Transaction Costs
- 26. Ratings
- 27. Swap Information

Reporting Date: May 08, 2024 Payment Date: May 21, 2024

Period No.: 19 Monthly Period: Apr, 2024

Interest Period: Apr 22, 2024 to May 21, 2024









### **Monthly Investor Report**

## 1. Contact Information

Issuer: Bavarian Sky S.A.

Acting in respect of its Compartment German Auto Leases 7

287-289 route d'Arlon L-1150 Luxembourg

Grand Duchy of Luxembourg

Attn.: The Directors

LU-BavarianSky@intertrustgroup.com

+352 26 56 31 71

Corporate Administrator: Intertrust (Luxembourg) S.à r.l.

28 Boulevard F.W. Raiffeisen

L-2411 Luxembourg

Luxembourg

Attn.: BUO - Capital Markets

LU-BavarianSky@intertrustgroup.com

+352 26 44 91

Originator/Servicer: BMW Bank GmbH

Lilienthalallee 26 80939 Munich Germany

Attn.: ABS Servicing Team abs.bmwgroup@bmw.de

Calculation Agent: The Bank of New York Mellon

160 Queen Victoria Street

EC4V 4LA London United Kingdom

Attn.: BNYM Structured Finance Team 8

BNYM.Structured.Finance.Team.8@bnymellon.com

Reporting Date: May 08, 2024 Payment Date: May 21, 2024

Period No.: 19 Monthly Period: Apr, 2024

Interest Period: Apr 22, 2024 to May 21, 2024









### **Monthly Investor Report**

#### 1. Contact Information

**Paying Agent:** The Bank of New York Mellon

160 Queen Victoria Street

EC4V 4LA London **United Kingdom** 

Attn.: BNYM Structured Finance Team 8

BNYM.Structured.Finance.Team.8@bnymellon.com

Reporting Date:

Payment Date:

Monthly Period:

Interest Period:

Period No.:

May 08, 2024

May 21, 2024

Apr 22, 2024 to May 21, 2024

Apr, 2024

= 29 days

19

The Bank of New York Mellon **Issuer Account Bank:** 

Friedrich-Ebert-Anlage 49, Messeturm

60327 Frankfurt am Main

Germany

Attn.: BNYM Structured Finance Team 8

BNYM.Structured.Finance.Team.8@bnymellon.com

Trustee: BNY MELLON CORPORATE TRUSTEE SERVICES LIMITED

160 Queen Victoria Street

EC4V 4AL London **United Kingdom** 

Attn.: BNYM Structured Finance Team 8

BNYM.Structured.Finance.Team.8@bnymellon.com

**Data Trustee:** The Bank of New York Mellon

Friedrich-Ebert-Anlage 49, Messeturm

60327 Frankfurt am Main

Germany

Attn.: BNYM Structured Finance Team 8

BNYM.Structured.Finance.Team.8@bnymellon.com









**Monthly Investor Report** 

#### 1. Contact Information

**Swap Counterparty:** 

**DZ BANK AG** 

Deutsche Zentral-Genossenschaftsbank 60265 Frankfurt am Main Germany confirmations.otcderivatives@dzbank.de Reporting Date: May 08, 2024 Payment Date: May 21, 2024

Period No.: 19 Monthly Period: Apr, 2024

Interest Period: Apr 22, 2024 to May 21, 2024









**Monthly Investor Report** 

#### 2. Reporting Contact Details

**Contact for Investor Reporting:** 

**BMW Bank GmbH** 

Lilienthalallee 26 80939 Munich Germany

Attn.: BMW Bank - ABS Servicing Team

abs.bmwgroup@bmw.de +49-89-382-42480/-53070 Reporting Date: May 08, 2024 Payment Date: May 21, 2024

Period No.: 19 Monthly Period: Apr, 2024

Interest Period: Apr 22, 2024 to May 21, 2024









**Monthly Investor Report** 

### 3. Counterparty History

Replacement Party to be added if applicable

Reporting Date: May 08, 2024 Payment Date: May 21, 2024

Period No.: 19 Monthly Period:

Apr, 2024 Interest Period: Apr 22, 2024 to May 21, 2024









Reporting Date: May 08, 2024 Payment Date: May 21, 2024

Period No.: 19 Monthly Period: Apr, 2024

Interest Period: Apr 22, 2024 to May 21, 2024

= 29 days

#### 4. Overview Dates

Initial Cut-Off Date: Issue Date:	Sept 30, 2022 Oct 20, 2022	Revolving Period End Date (including): Legal Maturity Date:	Oct 20, 2023 Oct 21, 2030
Reporting Date:	May 08, 2024		
Investor Reporting Date:	May 16, 2024		
Interest Determination Date:	Apr 18, 2024		
Reporting Frequency:	monthly		
Monthly Period No.:	19	(since Issue Date)	
Payment Date:	May 21, 2024		
Next Payment Date:	June 20, 2024		
Monthly Period:	Apr 01, 2024 unt	il Apr 30, 2024	









### **Monthly Investor Report**

Reporting Date: May 08, 2024 May 21, 2024 Payment Date:

Period No.: 19 Monthly Period: Apr, 2024

Interest Period: Apr 22, 2024 to May 21, 2024

= 29 days

#### 5. Portfolio Information

current period prior period

		p p
Outstanding receivables (in EUR)	Aggregate Discounted Lease Balance	Aggregate Discounted Lease Balance
Beginning of period	580,798,802.05	622,061,094.13
Scheduled Principal payments	37,504,947.71	38,292,392.91
Repurchases* principal	2,409,809.10	2,802,408.01
Repurchases* number of contracts	1,479	1,446
Total principal collections	39,914,756.81	41,094,800.92
Total interest collections	2,873,842.43	3,078,951.63
Unpaid Interest	12,569.99	13,275.24
Defaulted Amounts	490,891.21	180,766.40
Recoveries	9,233.15	4,083.17
Additional Lease Receivables amount	0.00	0.00
End of Period	540,405,724.02	580,798,802.05
Current repurchase rate (annualised)	4.87%	5.27%

Repurchases include all contracts repurchased due to early terminations or financial changes









## **Monthly Investor Report**

### **6. Replenishment Fund / Reserves**

Replenishment Fund	in EUR
Outstanding replenishment fund beginning of period	0.00
Interest on replenishment fund - previous period	0.00
Additional Lease Receivables	0.00
Outstanding replenishment fund end of period	0.00

Cash Reserve	in %	in EUR
Outstanding cash reserve beginning of period		7,598,000.00
Interest on cash reserve - previous period		0.00
Required cash reserve		7,598,000.00
Outstanding cash reserve end of period		7,598,000.00

Reporting Date: May 08, 2024 Payment Date: May 21, 2024

Period No.: 19 Monthly Period: Apr, 2024

Interest Period: Apr 22, 2024 to May 21, 2024









Reporting Date: May 08, 2024 Payment Date: May 21, 2024

Period No.: 19 Monthly Period: Apr, 2024

Interest Period: Apr 22, 2024 to May 21, 2024

= 29 days

#### 6. Replenishment Fund / Reserves (Cont')

Additional Reserves Triggers*										
Reserves	Current ratio	Trigger		Required Rating BMW AG						
				Fitch	S&P	Moody's	DBRS			
Commingling Reserve	N/A	N/A	Long Term Short Term	BBB	BBB N/A	N/A N/A	N/A	no		
Tax Reserve	N/A	N/A	Long Term	F2 N/A	BBB	N/A N/A	N/A N/A	no		

Additional Reserves	in EUR
Outstanding Commingling Reserve end of period	0.00
Outstanding Tax Reserve end of period	0.00

<sup>\*</sup> Breach of this trigger in conjunction with any other event as set out in the Servicing Agreement and/or the Lease Receivables Purchase Agreement will oblige BMW Bank GmbH to post additional cash collateral. The Reserves will be adjusted on a monthly basis and shall be deposited in the Issuer Account and exclusively reserved to cover risks.









### **Monthly Investor Report**

Reporting Date: May 08, 2024 Payment Date: May 21, 2024

Period No.: 19 Monthly Period: Apr

Monthly Period: Apr, 2024 Interest Period: Apr 22, 2024 to May 21, 2024

= 29 days

#### 7. Performance Data

#### Aggregate outstanding notes balance

 Beginning of period in EUR
 571,282,254.04

 End of period in EUR
 529,876,805.05

Ratios	in EUR	in %
31- 60 days past due		
31- 60 days past due period before previous period	808,270.70	0.13
31- 60 days past due previous period	970,510.23	0.17
31- 60 days past due current period	748,736.25	0.14
61- 90 days past due		
61-90 days past due period before previous period	470,993.01	0.08
61- 90 days past due previous period	487,278.14	0.08
61- 90 days past due current period	706,822.49	0.13

103	
69	
748,736.25	
706,822.49	
490,891.21	
3,464,883.92	
9,233.15	
61,907.97	
	69 748,736.25 706,822.49 490,891.21 3,464,883.92 9,233.15









Reporting Date: May 08, 2024 Payment Date: May 21, 2024

Period No.: 19

Monthly Period: Apr, 2024

Interest Period: Apr 22, 2024 to May 21, 2024

= 29 days

### 8. Defaulted Amount & Recovery Amount

Collection Period		Number of Defaulted Agreements in Collection Period	Defaulted Amount in Collection Period	Aggregate Defaulted Amount Since Initial Cut-Off Date	Number of Tolerance Write-Off's*	Tolerance Write-Off Amount*	Aggregate Tolerance Write-Off Amount Since Initial Cut-Off Date *	Purchased Amount of New Receiveables	Aggregate Amount of Purchased Receivables	Cum. Default Ratio (in % of Aggr. Amount of Purch. Rec.)	Recovery	Recovery Total	Recovery Total (in % of Aggr. Defaulted Amount)
Sept - 22	1	0	n/a	n/a	n/a	n/a	n/a	844,199,946.02	844,199,946.02	n/a	n/a	n/a	n/a
Oct - 22	2	0	0.00	0.00	0	0.00	0.00	38,904,759.93	883,104,705.95	0.00%	0.00	0.00	0.00%
Nov - 22	3	0	0.00	0.00	0	0.00	0.00	40,498,482.59	923,603,188.54	0.00%	0.00	0.00	0.00%
Dec - 22	4	44	37.32	37.32	44	37.32	37.32	41,108,803.28	964,711,991.82	0.00%	0.00	0.00	0.00%
Jan - 23	5	55	4,994.25	5,031.57	33	57.80	95.12	41,238,155.17	1,005,950,146.99	0.00%	0.00	0.00	0.00%
Feb - 23	6	43	59,791.48	64,823.05	21	32.84	127.96	41,349,977.44	1,047,300,124.43	0.01%	0.00	0.00	0.00%
Mar - 23	7	51	97,777.00	162,600.05	32	38.11	166.07	41,971,248.29	1,089,271,372.72	0.01%	0.00	0.00	0.00%
Apr - 23	8	65	59,239.39	221,839.44	21	20.53	186.60	41,449,591.15	1,130,720,963.87	0.02%	1,576.14	1,576.14	0.71%
May - 23	9	43	217,190.13	439,029.57	14	3.66	190.26	42,194,729.15	1,172,915,693.02	0.04%	1,502.57	3,078.71	0.70%
June - 23	10	55	196,483.21	635,512.78	35	26.47	216.73	43,261,566.70	1,216,177,259.72	0.05%	215.19	3,293.90	0.52%
July - 23	11	52	241,426.09	876,938.87	22	0.22	216.95	43,091,358.86	1,259,268,618.58	0.07%	538.70	3,832.60	0.44%
Aug - 23	12	58	389,553.13	1,266,492.00	14	0.14	217.09	43,560,741.07	1,302,829,359.65	0.10%	4,618.84	8,451.44	0.67%
Sept - 23	13	53	238,619.94	1,505,111.94	23	10.20	227.29	44,072,682.55	1,346,902,042.20	0.11%	1,839.04	10,290.48	0.68%
Oct - 23	14	59	264,244.08	1,769,356.02	20	0.20	227.49	0.00	1,346,902,042.20	0.13%	3,154.45	13,444.93	0.76%
Nov - 23	15	65	298,174.10	2,067,530.12	22	9.94	237.43	0.00	1,346,902,042.20	0.15%	11,150.93	24,595.86	1.19%
Dec - 23	16	85	231,684.98	2,299,215.10	58	6.32	243.75	0.00	1,346,902,042.20	0.17%	2,539.80	27,135.66	1.18%
Jan - 24	17	42	210,390.74	2,509,605.84	7	0.07	243.82	0.00	1,346,902,042.20	0.19%	13,353.81	40,489.47	1.61%
Feb - 24	18	87	283,620.47	2,793,226.31	50	202.14	445.96	0.00	1,346,902,042.20	0.21%	8,102.18	48,591.65	1.74%
Mar - 24	19	32	180,766.40	2,973,992.71	10	0.10	446.06	0.00	1,346,902,042.20	0.22%	4,083.17	52,674.82	1.77%
Apr - 24	20	73	490,891.21	3,464,883.92	14	0.14	446.20	0.00	1,346,902,042.20	0.26%	9,233.15	61,907.97	1.79%

<sup>\*</sup> tolerance write-off amount <=10 EUR









Reporting Date: May 08, 2024 Payment Date: May 21, 2024

Period No.: 19 Monthly Period: Apr, 2024

Interest Period: Apr 22, 2024 to May 21, 2024

= 29 days

#### 8a. Defaulted Amount & Recovery Amount - Lease Level Data\*

	Month / Year of Default	Month / Year of Lease Origination	Discounted Lease Balance (Initial)	Discounted Lease Balance at Default **	Recovery (Current Period)	Recovery Total	Discounted Lease Balance End of Period	Net Loss in %	Vehicle Type (New / Used)	Vehicle Class	Customer Type	Out of Deal (Month / Year)
219	Feb - 24	July - 21	22,645.52	15,726.06	0.00	0.00	15,726.06	69.44%	New	X6 Series	Commercial	
220	Feb - 24	Sept - 21	7,352.10	2,292.18	342.00	684.00	1,608.18	21.87%	New	i3 Series	Commercial	
221	Feb - 24	Oct - 21	4,541.23	1,975.06	0.00	0.00	1,975.06	43.49%	New	X1 Series	Commercial	
222	Feb - 24	Nov - 21	6,717.31	5,631.29	0.00	0.00	5,631.29	83.83%	New	5 Series	Private Individual	
223	Feb - 24	Nov - 21	5,888.39	3,192.48	0.00	0.00	3,192.48	54.22%	New	1 Series	Commercial	
224	Feb - 24	Jan - 22	34,024.83	25,811.51	0.00	0.00	25,811.51	75.86%	New	X3 Series	Commercial	
225	Feb - 24	Jan - 22	15,013.97	9,512.50	0.00	0.00	9,512.50	63.36%	New	3 Series	Commercial	
226	Feb - 24	May - 22	7,330.62	4,252.68	0.00	0.00	4,252.68	58.01%	New	1 Series	Commercial	
227	Feb - 24	May - 22	7,395.09	4,824.22	0.00	0.00	4,824.22	65.24%	New	1 Series	Commercial	
228	Feb - 24	June - 22	7,395.39	4,824.41	0.00	0.00	4,824.41	65.24%	New	1 Series	Commercial	
229	Feb - 24	June - 22	26,150.05	21,297.27	0.00	0.00	21,297.27	81.44%	New	X3 Series	Commercial	
230	Feb - 24	June - 22	7,269.05	2,604.82	610.84	1,221.68	1,383.14	19.03%	New	3 Series	Commercial	
231	Feb - 24	July - 22	15,875.17	11,083.41	0.00	0.00	11,083.41	69.82%	New	3 Series	Commercial	
232	Feb - 24	Aug - 22	8,027.61	5,434.49	0.00	0.00	5,434.49	67.70%	New	1 Series	Commercial	
233	Feb - 24	Aug - 22	8,027.61	4,921.00	0.00	0.00	4,921.00	61.30%	New	1 Series	Commercial	
234	Feb - 24	Aug - 22	13,884.87	10,523.67	0.00	0.00	10,523.67	75.79%	New	2 Series	Commercial	
235	Feb - 24	Sept - 22	48,866.42	47,044.01	0.00	0.00	47,044.01	96.27%	New	5 Series	Commercial	
236	Feb - 24	Oct - 22	10,241.76	9,684.13	0.00	0.00	9,684.13	94.56%	New	2 Series	Private Individual	
237	Feb - 24	Feb - 23	13,773.49	12,876.95	0.00	0.00	12,876.95	93.49%	New	MINI Hatch	Commercial	
238	Feb - 24	Mar - 23	57,609.83	55,934.76	0.00	0.00	55,934.76	97.09%	New	X7 Series	Commercial	
239	Mar - 24	Feb - 21	25,188.81	19,066.37	0.00	0.00	19,066.37	75.69%	New	X6 Series	Commercial	
240	Mar - 24	Apr - 21	23,616.02	14,937.31	0.00	0.00	14,937.31	63.25%	New	X5 Series	Commercial	
241	Mar - 24	Feb - 22	13,704.85	8,799.49	0.00	0.00	8,799.49	64.21%	New	X3 Series	Commercial	
242	Mar - 24	Feb - 22	33,465.01	22,961.47	0.00	0.00	22,961.47	68.61%	New	7 Series	Commercial	
243	Mar - 24	Apr - 22	43,107.23	32,545.58	0.00	0.00	32,545.58	75.50%	New	X7 Series	Commercial	
244	Mar - 24	May - 22	9,438.28	7,629.37	0.00	0.00	7,629.37	80.83%	New	i3 Series	Commercial	
245	Mar - 24	May - 22	7,330.62	4,270.18	0.00	0.00	4,270.18	58.25%	New	1 Series	Commercial	
246	Mar - 24	June - 22	25,698.50	17,883.36	0.00	0.00	17,883.36	69.59%	New	X5 Series	Commercial	
247	Mar - 24	Sept - 22	43,759.91	32,531.53	0.00	0.00	32,531.53	74.34%	New	iX	Commercial	
248	Mar - 24	Nov - 22	21,936.57	17,341.64	0.00	0.00	17,341.64	79.05%	New	X2 Series	Commercial	
249	Apr - 24	Aug - 20	17,768.54	8,528.08	0.00	0.00	8,528.08	48.00%	New	X5 Series	Commercial	
250	Apr - 24	July - 21	4,921.30	3,474.55	0.00	0.00	3,474.55	70.60%	New	3 Series	Commercial	









Reporting Date: May 08, 2024 Payment Date: May 21, 2024

Period No.: 19 Monthly Period: Apr,

Interest Period:

Apr, 2024 Apr 22, 2024 to May 21, 2024

= 29 days

### 8a. Defaulted Amount & Recovery Amount - Lease Level Data\*

	Month / Year of Default	Month / Year of Lease	Discounted Lease Balance	Discounted Lease Balance at Default **	Recovery (Current Period)	Recovery Total	Discounted Lease Balance	Net Loss in %	Vehicle Type (New / Used)	Vehicle Class	Customer Type	Out of Deal (Month / Year)
		Origination	(Initial)	at Default ***			End of Period					
251	Apr - 24	July - 21	8,105.75	3,411.73	0.00	0.00	3,411.73	42.09%	New	2 Series	Private Individual	
252	Apr - 24	Aug - 21	17,863.30	10,501.44	0.00	0.00	10,501.44	58.79%	New	X3 Series	Commercial	
253	Apr - 24	Aug - 21	21,635.72	11,380.53	0.00	0.00	11,380.53	52.60%	New	X5 Series	Commercial	
254	Apr - 24	Sept - 21	4,083.72	2,098.07	0.00	0.00	2,098.07	51.38%	New	X3 Series	Private Individual	
255	Apr - 24	Sept - 21	12,253.56	6,370.78	0.00	0.00	6,370.78	51.99%	New	4 Series	Commercial	
256	Apr - 24	Sept - 21	3,696.85	1,933.22	0.00	0.00	1,933.22	52.29%	New	X5 Series	Commercial	
257	Apr - 24	Nov - 21	39,142.65	27,885.86	0.00	0.00	27,885.86	71.24%	New	X5 Series	Commercial	
258	Apr - 24	Dec - 21	5,356.28	2,046.19	0.00	0.00	2,046.19	38.20%	New	MINI Hatch	Commercial	
259	Apr - 24	Dec - 21	11,439.27	7,550.05	0.00	0.00	7,550.05	66.00%	New	Z4 Series	Commercial	
260	Apr - 24	Jan - 22	36,498.26	25,777.75	0.00	0.00	25,777.75	70.63%	New	7 Series	Commercial	
261	Apr - 24	Feb - 22	28,012.50	17,007.71	0.00	0.00	17,007.71	60.71%	New	6 Series	Private Individual	
262	Apr - 24	Mar - 22	23,548.49	12,731.52	0.00	0.00	12,731.52	54.07%	New	X5 Series	Commercial	
263	Apr - 24	Apr - 22	30,247.01	18,241.61	0.00	0.00	18,241.61	60.31%	New	X5 Series	Commercial	
264	Apr - 24	May - 22	24,983.44	17,001.97	0.00	0.00	17,001.97	68.05%	New	X5 Series	Commercial	
265	Apr - 24	May - 22	16,834.85	11,046.62	0.00	0.00	11,046.62	65.62%	New	X1 Series	Commercial	
266	Apr - 24	June - 22	9,392.97	5,588.50	0.00	0.00	5,588.50	59.50%	New	1 Series	Commercial	
267	Apr - 24	July - 22	35,455.81	25,695.39	0.00	0.00	25,695.39	72.47%	New	X3 Series	Private Individual	
268	Apr - 24	July - 22	22,255.22	14,983.29	0.00	0.00	14,983.29	67.32%	New	5 Series	Commercial	
269	Apr - 24	July - 22	8,539.33	6,495.01	0.00	0.00	6,495.01	76.06%	New	1 Series	Commercial	
270	Apr - 24	July - 22	16,713.89	11,881.29	0.00	0.00	11,881.29	71.09%	New	X2 Series	Commercial	
271	Apr - 24	July - 22	30,561.39	21,724.97	0.00	0.00	21,724.97	71.09%	New	5 Series	Commercial	
272	Apr - 24	Aug - 22	37,284.60	27,279.76	0.00	0.00	27,279.76	73.17%	Used	8 Series	Commercial	
273	Apr - 24	Aug - 22	23,586.45	20,069.92	0.00	0.00	20,069.92	85.09%	New	4 Series	Commercial	
274	Apr - 24	Sept - 22	9,883.76	8,641.11	0.00	0.00	8,641.11	87.43%	New	MINI Hatch	Commercial	
275	Apr - 24	Sept - 22	17,779.54	13,794.29	0.00	0.00	13,794.29	77.59%	New	2 Series	Commercial	
276	Apr - 24	Nov - 22	28,114.05	21,893.71	0.00	0.00	21,893.71	77.87%	New	X5 Series	Commercial	
277	Apr - 24	Nov - 22	29,818.87	22,957.94	0.00	0.00	22,957.94	76.99%	New	X6 Series	Commercial	
278	Apr - 24	Dec - 22	26,291.62	22,764.62	0.00	0.00	22,764.62	86.59%	New	X3 Series	Commercial	
279	Apr - 24	Jan - 23	13,068.72	12,494.21	0.00	0.00	12,494.21	95.60%	New	MINI Hatch	Commercial	
280	Apr - 24	Feb - 23	16,504.85	16,935.26	0.00	0.00	16,935.26	102.61%	New	5 Series	Commercial	
281	Apr - 24	Feb - 23	18,911.03	18,891.08	0.00	0.00	18,891.08	99.89%	New	3 Series	Commercial	
282	Apr - 24	Mar - 23	27,876.20	25,977.80	0.00	0.00	25,977.80	93.19%	New	X3 Series	Commercial	









\*Applicable only if leases have defaulted. Does not include defaulted amounts less than 10 EUR.

\*\*This amount mostly includes proceeds from vehicle sale.

Reporting Date: May 08, 2024 Payment Date: May 21, 2024

Period No.: 19
Monthly Period: Apr

Monthly Period: Apr, 2024 Interest Period: Apr 22, 2024 to May 21, 2024









Reporting Date: May 08, 2024 Payment Date: May 21, 2024

Period No.: 19 Monthly Period: Apr, 2024

Interest Period: Apr 22, 2024 to May 21, 2024

= 29 days

#### 8b. Defaulted Amount & Recovery Amount - Lease Level Data\* (Out of Deal)

	Month / Year of Default	Month / Year of Lease Origination	Discounted Lease Balance (Initial)	Discounted Lease Balance at Default **	Recovery (Current Period)	Recovery Total	Discounted Lease Balance End of Period	Net Loss in %	Vehicle Type (New / Used)	Vehicle Class	Customer Type	Out of Deal (Month / Year)
216	Apr - 24	Dec - 20	3,828.54	186.68	0.00	0.00	186.68	4.88%	New	5 Series	Commercial	Apr - 24
219	Apr - 24	Mar - 21	21,119.96	43.30	0.00	0.00	43.30	0.21%	New	5 Series	Private Individual	Apr - 24
221	Apr - 24	Mar - 21	7,625.30	15.63	0.00	0.00	15.63	0.20%	New	Z4 Series	Private Individual	Apr - 24
222	Apr - 24	Mar - 21	14,514.91	38.53	0.00	0.00	38.53	0.27%	New	X5 Series	Commercial	Apr - 24
223	Apr - 24	Mar - 21	6,831.23	14.01	0.00	0.00	14.01	0.21%	New	X1 Series	Private Individual	Apr - 24
225	Apr - 24	Mar - 21	8,025.42	16.45	0.00	0.00	16.45	0.20%	New	X1 Series	Private Individual	Apr - 24
233	Apr - 24	Mar - 21	7,766.26	15.92	0.00	0.00	15.92	0.20%	New	X1 Series	Commercial	Apr - 24
237	Apr - 24	Mar - 22	5,196.79	35.17	0.00	0.00	35.17	0.68%	New	X5 Series	Commercial	Apr - 24
238	Apr - 24	Mar - 22	1,651.84	45.97	0.00	0.00	45.97	2.78%	New	i3 Series	Commercial	Apr - 24

<sup>\*</sup> Applicable only if leases have defaulted. Does not include defaulted amounts less than 10 EUR.

<sup>\*\*</sup> This amount mostly includes proceeds from vehicle sale.

<sup>\*\*\*</sup> Only contracts of the current reporting period and the previous period are displayed.









### **Monthly Investor Report**

Reporting Date: May 08, 2024 Payment Date: May 21, 2024

Period No.: 19
Monthly Period: Apr, 2024

Interest Period: Apr 22, 2024 to May 21, 2024

= 29 days

#### 9. Outstanding Notes Balance

1. Note Balance	All Notes	Class A	ı	Class B
Initial Note Information				
ISIN code		XS2537249	786	XS2537250792
Currency		EUR		EUR
Legal final maturity		Oct 2030	0	Oct 2030
Rating (Fitch   Moody's   S&P   DBRS)		AAA I N/A I AA	A I N/A	N/A   N/A   N/A   N/A
Initial notes aggregate principal outstanding balance	844,200,000.00	780,000,00		64,200,000.00
Nominal amount per note (in EUR)		100,000.0	00	100,000.00
Initial number of notes per class (in EUR)		7,800		642
Current Note Information				
Notes aggregate principal outstanding balance - BoP (in EUR)	571,282,254.04	507,082,25	4.04	64,200,000.00
Available distribution amount (in EUR)	50,963,795.12			
Additional purchase price	0.00			
Redemption per class (in EUR)		41,405,448	3.99	0.00
Redemption per note (in EUR)		5,308.39		0.00
Notes aggregate principal outstanding balance - EoP (in EUR)	529,876,805.05	465,676,80	5.05	64,200,000.00
Current pool factor		0.60		1.00
2. Payments to Investor per Note		Class A	l	Class B
Interest Type		Floating Ra	ate	Fixed Rate
Reference Rate		1M_EURIB		NONE
Actual Interest Rate		3.855%	)	NONE
Spread		0.500%		0.00%
Coupon		4.355%		3.50%
Day count fraction		Actual/36		Actual/360
Interest days		29 days		29 days
Principal outstanding per note in EUR - BoP		65,010.5		100,000.00
Principal repayment per note in EUR		5,308.3		0.00
Principal outstanding per note in EUR - EoP		59,702.15		100,000.00
Interest payment per Note in EUR	1 11 15 1 1	228.07		281.94
3.Credit Enhancement	Initial Period	Initial CE	Current Period	Current CE
Class A	780,000,000.00	8.50%	465,676,805.05	15.23%
Class B	64,200,000.00	0.90%	64,200,000.00	3.35%
Cash Reserve (+ Overcollateralisation)	7,598,000.00	-	18,126,918.97	-

BMW Bank GmbH complies with the retention requirement of a material net economic interest in accordance with article 6 of the Securitisation Regulation. A minimum of 5.0% of the net economic interest will be retained on an ongoing basis in form of retention of the Class B Notes and Subordinated Loan.









Reporting Date: May 08, 2024 Payment Date: May 21, 2024

Period No.: 19 Monthly Period: Apr,

Monthly Period: Apr, 2024 Interest Period: Apr 22, 2024 to May 21, 2024

= 29 days

#### 9. Outstanding Notes Balance (Cont')

### **Clean-up Call Option**

If the current aggregate discounted outstanding lease balance is less than 10.00% of the initial aggregate discounted outstanding lease balance on the issue date or if all outstanding Class A notes are repaid in full, the seller will have the option under the lease receivables purchase agreement to demand from the issuer the resale of all outstanding purchased lease receivables.

Current aggregate discounted outstanding lease balance at end of period

540,405,724.02

Clean-up option exercisable

No









Reporting Date: May 08, 2024 Payment Date: May 21, 2024

Period No.: 19 Monthly Period: Apr

Monthly Period: Apr, 2024 Interest Period: Apr 22, 2024 to May 21, 2024

= 29 days

### 10. Initial Aggregate Lease Balance

#### **Initial Portfolio**

Group in EUR	Initial Aggregate Lease	Initial Aggregate Lease		
	Balance in EUR	Balance in %	Contracts	Contracts in %
0,00 - 5.000,00	32,967,542.37	2.15%	9,588	9.35%
5.000,01 - 10.000,00	228,436,321.86	14.92%	29,626	28.88%
10.000,01 - 15.000,00	301,822,579.42	19.72%	24,612	23.99%
15.000,01 - 20.000,00	258,718,779.33	16.90%	14,965	14.59%
20.000,01 - 25.000,00	206,479,359.97	13.49%	9,256	9.02%
25.000,01 - 30.000,00	159,218,187.05	10.40%	5,830	5.68%
30.000,01 - 35.000,00	112,097,138.34	7.32%	3,479	3.39%
35.000,01 - 40.000,00	83,099,729.43	5.43%	2,231	2.17%
40.000,01 - 45.000,00	53,811,580.80	3.52%	1,273	1.24%
45.000,01 - 50.000,00	35,392,002.56	2.31%	750	0.73%
50.000,01 - 55.000,00	20,473,446.00	1.34%	392	0.38%
55.000,01 - 60.000,00	13,686,984.59	0.89%	239	0.23%
> 60.000,00	24,633,477.56	1.61%	353	0.34%
Total	1,530,837,129.28	100.00%	102,594	100.00%

WA: 14,921.31 MIN: 203.10 MAX: 114,724.80









Reporting Date: May 08, 2024 Payment Date: May 21, 2024

Period No.: 19

Monthly Period: Apr, 2024 Interest Period: Apr 22, 2024 to May 21, 2024

= 29 days

### 10. Initial Aggregate Lease Balance (Cont')

#### **Current Portfolio:**

Group in EUR	Initial Aggregate Lease Balance in EUR	00 0		Number of Contracts in %
< 0,00	0.00	0.00%	0	0.00%
0,00 - 5.000,00	21,263,317.37	1.35%	6,033	6.32%
5.000,01 - 10.000,00	185,143,866.30	11.72%	23,647	24.77%
10.000,01 - 15.000,00	288,393,674.13	18.26%	23,450	24.57%
15.000,01 - 20.000,00	258,103,113.54	16.34%	14,916	15.63%
20.000,01 - 25.000,00	225,236,827.33	14.26%	10,074	10.55%
25.000,01 - 30.000,00	188,152,710.52	11.91%	6,889	7.22%
30.000,01 - 35.000,00	134,673,564.74	8.53%	4,178	4.38%
35.000,01 - 40.000,00	99,489,114.01	6.30%	2,670	2.80%
40.000,01 - 45.000,00	61,577,303.11	3.90%	1,456	1.53%
45.000,01 - 50.000,00	43,171,603.82	2.73%	915	0.96%
50.000,01 - 55.000,00	24,311,217.84	1.54%	465	0.49%
55.000,01 - 60.000,00	17,685,333.87	1.12%	309	0.32%
> 60.000,00	32,281,991.34	2.04%	454	0.48%
Total	1,579,483,637.92	100.00%	95,456	100.00%

WA: 16,546.72 MIN: 594.96 MAX: 128,609.76









Reporting Date: May 08, 2024 Payment Date: May 21, 2024

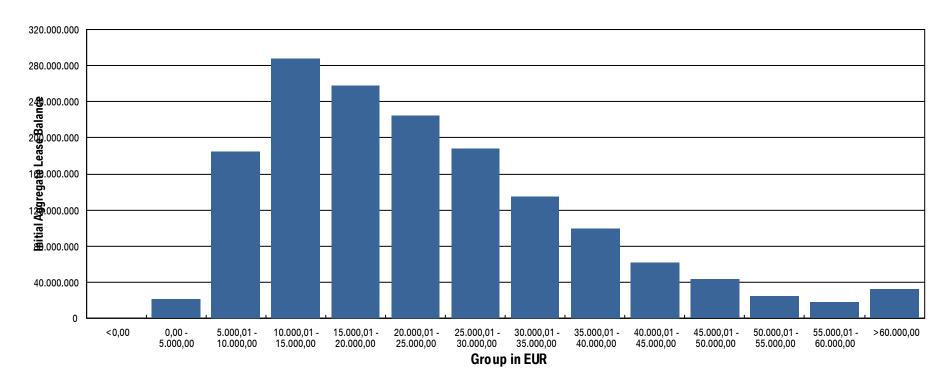
Period No.: 19 Monthly Period: Apr, 2024

Interest Period: Apr 22, 2024 to May 21, 2024

= 29 days

#### 10.a Initial Aggregate Lease Balance (Graph)

#### **Current Portfolio:**











Reporting Date: May 08, 2024 Payment Date: May 21, 2024

Period No.: 19 Monthly Period: Apr, 2024

Interest Period: Apr 22, 2024 to May 21, 2024

= 29 days

### 11. Aggregate Discounted Lease Balance

#### **Initial Portfolio**

Group in EUR	Current Aggregate Discounted Lease Balance in EUR	Current Aggregate Discounted Lease Balance in %	Number of Contracts	Number of Contracts in %
0,00 - 5.000,00	108,283,159.49	12.83%	42,874	41.79%
5.000,01 - 10.000,00	216,986,392.10	25.70%	30,097	29.34%
10.000,01 - 15.000,00	176,598,241.67	20.92%	14,446	14.08%
15.000,01 - 20.000,00	125,061,945.56	14.81%	7,242	7.06%
20.000,01 - 25.000,00	86,101,374.31	10.20%	3,872	3.77%
25.000,01 - 30.000,00	54,259,768.34	6.43%	1,991	1.94%
30.000,01 - 35.000,00	34,063,798.58	4.04%	1,057	1.03%
35.000,01 - 40.000,00	19,139,401.15	2.27%	515	0.50%
40.000,01 - 45.000,00	10,032,716.93	1.19%	238	0.23%
45.000,01 - 50.000,00	6,091,283.84	0.72%	129	0.13%
50.000,01 - 55.000,00	3,651,611.24	0.43%	70	0.07%
55.000,01 - 60.000,00	2,075,119.63	0.25%	36	0.04%
> 60.000,00	1,855,133.18	0.22%	27	0.03%
Total	844,199,946.02	100.00%	102,594	100.00%

WA: 8,228.55 MIN: 14.55 MAX: 84,639.53









Reporting Date: May 08, 2024 Payment Date: May 21, 2024

Period No.: 19 Monthly Period: Apr, 2024

Interest Period: Apr 22, 2024 to May 21, 2024

= 29 days

### 11. Aggregate Discounted Lease Balance (Cont')

#### **Current Portfolio:**

Group in EUR	Current Aggregate Discounted Lease Balance in EUR	Current Aggregate Discounted Lease Balance in %	Number of Contracts	Number of Contracts in %
0,00 - 5.000,00	117,546,611.88	21.75%	55,538	58.18%
5.000,01 - 10.000,00	169,033,775.72	31.28%	23,720	24.85%
10.000,01 - 15.000,00	116,881,207.32	21.63%	9,619	10.08%
15.000,01 - 20.000,00	65,885,908.35	12.19%	3,847	4.03%
20.000,01 - 25.000,00	35,979,901.54	6.66%	1,626	1.70%
25.000,01 - 30.000,00	16,160,353.47	2.99%	597	0.63%
30.000,01 - 35.000,00	8,730,783.76	1.62%	271	0.28%
35.000,01 - 40.000,00	4,211,604.58	0.78%	113	0.12%
40.000,01 - 45.000,00	2,622,406.08	0.49%	62	0.06%
45.000,01 - 50.000,00	1,511,200.82	0.28%	32	0.03%
50.000,01 - 55.000,00	797,660.32	0.15%	15	0.02%
55.000,01 - 60.000,00	343,621.55	0.06%	6	0.01%
> 60.000,00	700,688.63	0.13%	10	0.01%
Total	540,405,724.02	100.00%	95,456	100.00%

WA: 5,661.31
MIN: 0.00
MAX: 90,670.94









Reporting Date: May 08, 2024 Payment Date: May 21, 2024

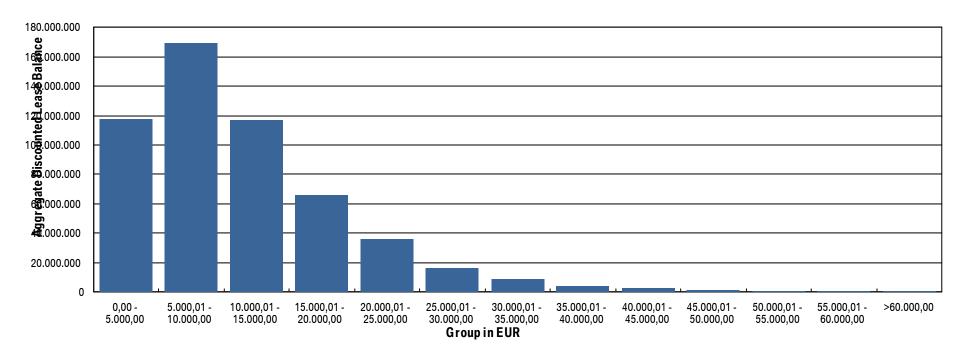
Period No.: 19
Monthly Period: Apr, 2024

Interest Period: Apr 22, 2024 to May 21, 2024

= 29 days

#### 11.a Aggregate Discounted Lease Balance (Graph)

#### **Current Portfolio:**











Period No.: 19
Monthly Period: Apr, 2024

Reporting Date:

Payment Date:

Interest Period: Apr 22, 2024 to May 21, 2024

= 29 days

May 08, 2024

May 21, 2024

#### 12. Lessee Concentration

#### **Current Portfolio:**

Lessee	Current Aggregate Discounted Lease Balance in EUR	Current Aggregate Discounted Lease Balance in %		Number of Contracts in %
1	253,273.41	0.05%	28	0.03%
2	220,039.44	0.04%	75	0.08%
3	216,164.55	0.04%	16	0.02%
4	178,589.07	0.03%	26	0.03%
5	153,432.47	0.03%	50	0.05%
6	140,035.55	0.03%	13	0.01%
7	139,926.02	0.03%	12	0.01%
8	135,544.06	0.03%	34	0.04%
9	132,442.18	0.02%	23	0.02%
10	131,601.88	0.02%	13	0.01%
11	129,118.07	0.02%	15	0.02%
12	128,061.09	0.02%	9	0.01%
13	127,675.38	0.02%	21	0.02%
14	126,504.30	0.02%	24	0.03%
15	120,849.31	0.02%	21	0.02%
16	118,152.17	0.02%	12	0.01%
17	114,413.22	0.02%	10	0.01%
18	112,821.44	0.02%	17	0.02%
19	107,327.00	0.02%	18	0.02%
20	105,612.63	0.02%	23	0.02%
Total	2,891,583.24	0.54%	460	0.48%

Total Portfolio Balance: 540,405,724.02









Reporting Date: May 08, 2024 Payment Date: May 21, 2024

Period No.: 19 Monthly Period: Apr

Monthly Period: Apr, 2024 Interest Period: Apr 22, 2024 to May 21, 2024

= 29 days

### 13. Geographical Distribution

#### **Initial Portfolio**

Group in Region	Current Aggregate Discounted Lease Balance in EUR	Discounted Lease	Number of Contracts	Number of Contracts in %
Post Code Area 0	39,724,533.83	4.71%	4,538	4.42%
Post Code Area 1	44,627,113.54	5.29%	5,037	4.91%
Post Code Area 2	76,859,647.17	9.10%	8,934	8.71%
Post Code Area 3	81,416,910.10	9.64%	10,174	9.92%
Post Code Area 4	101,819,975.58	12.06%	12,224	11.91%
Post Code Area 5	92,810,527.29	10.99%	11,112	10.83%
Post Code Area 6	103,494,197.82	12.26%	13,350	13.01%
Post Code Area 7	103,197,603.33	12.22%	13,149	12.82%
Post Code Area 8	124,808,070.33	14.78%	14,792	14.42%
Post Code Area 9	75,441,367.03	8.94%	9,284	9.05%
Total	844,199,946.02	100.00%	102,594	100.00%









Reporting Date: May 08, 2024 Payment Date: May 21, 2024

Period No.: 19 Monthly Period: Apr, 2024

Interest Period: Apr 22, 2024 to May 21, 2024

= 29 days

#### 13. Geographical Distribution (Cont')

#### **Current Portfolio:**

Group in Region	Current Aggregate Discounted Lease Balance in EUR	Discounted Lease	Contracts	Number of Contracts in %
Post Code Area 0	26,062,020.89	4.82%	4,196	4.40%
Post Code Area 1	28,124,116.52	5.20%	4,661	4.88%
Post Code Area 2	49,165,194.69	9.10%	8,295	8.69%
Post Code Area 3	51,282,678.12	9.49%	9,385	9.83%
Post Code Area 4	64,183,231.05	11.88%	11,321	11.86%
Post Code Area 5	60,190,371.28	11.14%	10,639	11.15%
Post Code Area 6	66,557,288.39	12.32%	12,265	12.85%
Post Code Area 7	66,750,908.61	12.35%	12,080	12.66%
Post Code Area 8	78,917,891.01	14.60%	13,877	14.54%
Post Code Area 9	49,072,407.17	9.08%	8,719	9.13%
Post Code Area Others	99,616.29	0.02%	18	0.02%
Total	540,405,724.02	100.00%	95,456	100.00%









Reporting Date: May 08, 2024 Payment Date: May 21, 2024

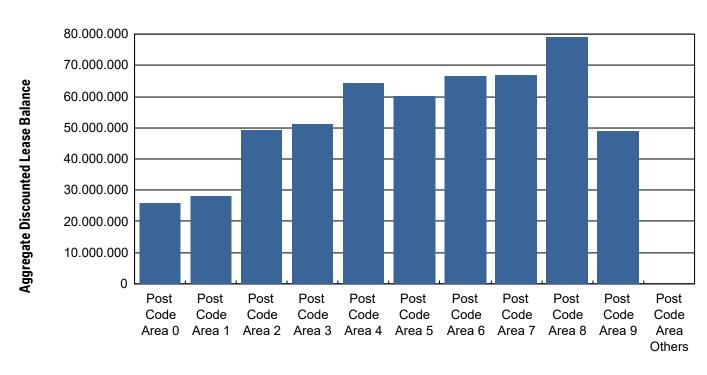
Period No.: 19 Monthly Period: Apr, 2024

Interest Period: Apr 22, 2024 to May 21, 2024

= 29 days

#### 13.a Geographical Distribution (Graph)

**Current Portfolio:** 





**Group in Region** 









### **Monthly Investor Report**

Reporting Date: May 08, 2024 Payment Date: May 21, 2024

Period No.: 19 Monthly Period: Apr, 2024

Interest Period:

Apr 22, 2024 to May 21, 2024

= 29 days

#### 14. Object Type

#### **Initial Portfolio**

Vehicle Type *	Current Aggregate Discounted Lease Balance in EUR	Discounted Lease	Contracts	
New	830,418,833.34	98.37%	101,275	98.71%
Used	13,781,112.68	1.63%	1,319	1.29%
Total	844,199,946.02	100.00%	102,594	100.00%

<sup>\*</sup>New Car: include, for the avoidance of doubt, demonstration cars.

Customer Type **	Current Aggregate Discounted Lease Balance in EUR	Discounted Lease	Contracts	
Commercial	473,071,886.27	56.04%	44,251	43.13%
Private Individual	371,128,059.75	43.96%	58,343	56.87%
Total	844,199,946.02	100.00%	102,594	100.00%

<sup>\*\*</sup> Private: include, for the avoidance of doubt, self-employed individuals.









Reporting Date:

Payment Date:

Monthly Period:

Period No.:

Apr, 2024 Interest Period: Apr 22, 2024 to May 21, 2024

19

= 29 days

May 08, 2024

May 21, 2024

### 14. Object Type (Cont')

#### **Current Portfolio**

Vehicle Type *	Current Aggregate Discounted Lease Balance in EUR	Discounted Lease	Contracts	
New	529,449,275.96	97.97%	93,702	98.16%
Used	10,956,448.06	2.03%	1,754	1.84%
Total	540,405,724.02	100.00%	95,456	100.00%

<sup>\*</sup>New Car: include, for the avoidance of doubt, demonstration cars.

Customer Type **	Current Aggregate Discounted Lease Balance in EUR	Discounted Lease	Contracts	
Commercial	314,188,159.87	58.14%	43,223	45.28%
Private Individual	226,217,564.15	41.86%	52,233	54.72%
Total	540,405,724.02	100.00%	95,456	100.00%

<sup>\*\*</sup> Private: include, for the avoidance of doubt, self-employed individuals.









### **Monthly Investor Report**

Reporting Date: May 08, 2024 Payment Date: May 21, 2024

Period No.: 19 Monthly Period: Apr, 2024

Interest Period: Apr 22, 2024 to May 21, 2024

= 29 days

#### 15. Fuel Type

#### **Current Portfolio**

Fuel Type	Current Aggregate Discounted Lease Balance in EUR	Discounted Lease	Contracts	
В	222,289,520.52	41.13%	43,492	45.56%
D	124,481,275.28	23.03%	17,583	18.42%
E	74,522,614.73	13.79%	16,631	17.42%
U	18,984.96	0.00%	1	0.00%
X	94,225,219.88	17.44%	14,086	14.76%
Υ	24,868,108.65	4.60%	3,663	3.84%
Total	540,405,724.02	100.00%	95,456	100.00%

B = Petrol; D = Diesel; E = Electric; G = LPG, H = Hydrogen; M = Methane; T = Ethanol; X = Hybrid-Petrol; Y = Hybrid-Diesel; Z= Hydrogen-Electric; U = Undefined.









Reporting Date: May 08, 2024 Payment Date: May 21, 2024

Period No.: 19 Monthly Period: Apr, 2024

Interest Period: Apr 22, 2024 to May 21, 2024

= 29 days

#### 16. Delinquencies

#### **Initial Portfolio**

Days Past Due	Current Aggregate Discounted Lease Balance in EUR	Discounted Lease	Contracts	
1 - 30	0.00	0.00%	0	0.00%
31 - 60	0.00	0.00%	0	0.00%
61 - 90	0.00	0.00%	0	0.00%
91 - 120	0.00	0.00%	0	0.00%
> 120	0.00	0.00%	0	0.00%
Total	0.00	0.00%	0	0.00%

#### **Current Portfolio**

Days Past Due	Current Aggregate Discounted Lease Balance in EUR	Discounted Lease	Contracts	
1 - 30	1,646,008.71	0.30%	212	0.22%
31 - 60	748,736.25	0.14%	103	0.11%
61 - 90	706,822.49	0.13%	69	0.07%
91 - 120	371,905.38	0.07%	36	0.04%
>120	935,492.67	0.17%	93	0.10%
Total	4,408,965.50	0.82%	513	0.54%









Reporting Date: May 08, 2024 Payment Date: May 21, 2024

Period No.: 19 Monthly Period: Apr, 2024

Interest Period: Apr 22, 2024 to May 21, 2024

= 29 days

### 16.a Delinquency Analysis

Monthly Period	Performing in EUR	Delinquencies				
		31-60 Days Past Due in EUR	61-90 Days Past Due in EUR	91-120 Days Past Due in EUR	>120 Days Past Due in EUR	
Oct - 22	844,199,974.46	0.00	0.00	0.00	0.00	
Nov - 22	843,664,170.24	535,800.01	0.00	0.00	0.00	
Dec - 22	843,447,059.55	401,182.88	351,732.57	0.00	0.00	
Jan - 23	843,257,057.61	470,547.17	207,410.03	264,949.50	0.00	
Feb - 23	842,953,760.57	586,811.30	293,538.02	165,400.25	200,404.56	
Mar - 23	842,982,421.17	497,581.93	306,849.35	178,402.84	234,623.11	
Apr - 23	842,684,076.96	683,219.56	307,709.81	188,754.00	336,238.88	
May - 23	842,510,608.32	578,516.70	478,325.53	296,313.16	336,066.88	
June - 23	842,498,650.05	472,276.63	407,622.62	389,627.02	431,803.19	
July - 23	842,630,574.92	385,498.39	318,199.32	317,983.14	547,654.96	
Aug - 23	842,576,681.06	652,595.75	272,865.68	272,516.71	425,266.93	
Sept - 23	842,415,089.23	804,639.02	305,919.23	242,926.92	431,378.02	
Oct - 23	799,012,429.23	685,381.96	461,810.61	214,381.97	381,480.92	
Nov - 23	755,414,566.95	780,810.31	505,163.08	389,695.82	367,119.34	
Dec - 23	712,496,750.93	904,369.38	581,426.74	456,333.38	497,340.88	
Jan - 24	661,441,746.25	619,029.21	573,173.82	479,427.72	703,389.40	
Feb - 24	619,435,151.83	808,270.70	470,993.01	426,951.20	919,727.39	
Mar - 24	577,868,185.23	970,510.23	487,278.14	403,440.60	1,069,387.85	
Apr - 24	537,642,767.23	748,736.25	706,822.49	371,905.38	935,492.67	









## **Monthly Investor Report**

#### 17. Seasoning

#### **Initial Portfolio**

Group in Months	Current Aggregate Discounted Lease Balance in EUR	Discounted Lease	Contracts	
<= 6	356,639,631.59	42.25%	27,339	26.65%
> 6 - <= 12	252,470,683.11	29.91%	26,642	25.97%
> 12 - <= 24	170,239,583.65	20.17%	24,248	23.63%
> 24 - <= 36	54,239,653.46	6.42%	19,913	19.41%
> 36 - <= 42	9,418,609.11	1.12%	3,823	3.73%
> 42 - <= 48	1,024,762.22	0.12%	559	0.54%
> 48 - <= 53	143,028.46	0.02%	51	0.05%
>53	23,994.42	0.00%	19	0.02%
Total	844,199,946.02	100.00%	102,594	100.00%

WA: 10.18 MIN: 2.00 MAX: 63.00 Reporting Date:

Payment Date:

Monthly Period:

Interest Period:

Period No.:

May 08, 2024

May 21, 2024

Apr 22, 2024 to May 21, 2024

Apr, 2024

= 29 days

19









## **Monthly Investor Report**

Reporting Date: May 08, 2024 Payment Date: May 21, 2024 Period No.: 19

Monthly Period: Apr, 2024

Interest Period: Apr 22, 2024 to May 21, 2024

= 29 days

### 17. Seasoning (Cont')

#### **Current Portfolio**

Group in Months	Current Aggregate Discounted Lease Balance in EUR	Current Aggregate Discounted Lease Balance in %	Number of Contracts	Number of Contracts in %
<= 6	0.00	0.00%	0	0.00%
> 6 - <= 12	42,268,528.01	7.82%	3,171	3.32%
> 12 - <= 24	358,857,509.74	66.41%	45,760	47.94%
> 24 - <= 36	135,813,349.12	25.13%	44,464	46.58%
> 36 - <= 42	2,637,087.55	0.49%	1,092	1.14%
> 42 - <= 48	733,248.08	0.14%	894	0.94%
> 48 - <= 53	56,379.11	0.01%	17	0.02%
> 53	39,622.41	0.01%	58	0.06%
Total	540,405,724.02	100.00%	95,456	100.00%

WA: 20.83 MIN: 9.00 MAX: 60.00









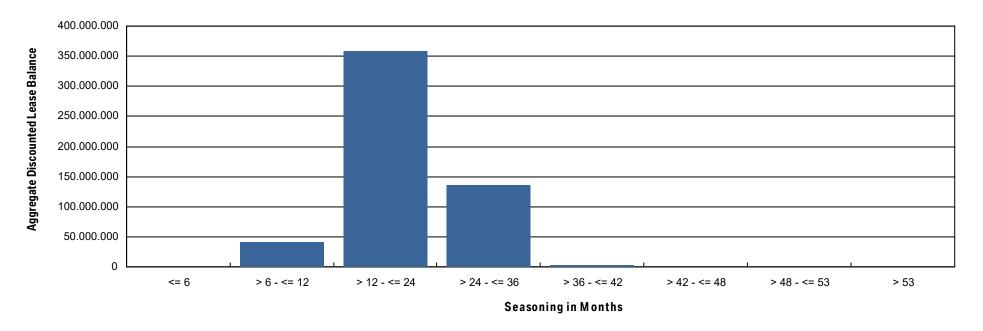
Reporting Date: May 08, 2024 Payment Date: May 21, 2024

Period No.: 19
Monthly Period: Apr, 2024

Interest Period: Apr 22, 2024 to May 21, 2024

= 29 days

### 17.a Seasoning (Graph)











# **Monthly Investor Report**

Reporting Date: May 08, 2024 Payment Date: May 21, 2024

Period No.: 19 Monthly Period: Apr, 2024

Interest Period: Apr 22, 2024 to May 21, 2024

= 29 days

### 18. Remaining Term

### **Initial Portfolio**

Group in Months	Current Aggregate Discounted Lease Balance in EUR	Discounted Lease	Contracts	
<= 6	18,297,871.46	2.17%	12,842	12.52%
> 6 - <= 12	40,960,626.76	4.85%	12,514	12.20%
> 12 - <= 24	196,985,091.65	23.33%	30,077	29.32%
> 24 - <= 36	447,753,404.88	53.04%	38,465	37.49%
> 36 - <= 42	66,787,582.43	7.91%	4,433	4.32%
> 42 - <= 48	71,823,444.60	8.51%	4,158	4.05%
> 48 - <= 53	461,667.20	0.05%	38	0.04%
> 53	1,130,257.04	0.13%	67	0.07%
Total	844,199,946.02	100.00%	102,594	100.00%

WA: 28.33 MIN: 3.00 MAX: 58.00









## **Monthly Investor Report**

Reporting Date: May 08, 2024 Payment Date: May 21, 2024

Period No.: 19 Monthly Period: Apr, 2024

Interest Period: Apr 22, 2024 to May 21, 2024

= 29 days

## 18. Remaining Term (Cont')

### **Current Portfolio**

Group in Months	Current Aggregate Discounted Lease Balance in EUR	Discounted Lease	Contracts	Number of Contracts in %
<= 6	23,774,137.45	4.40%	23,270	24.38%
> 6 - <= 12	86,570,491.63	16.02%	23,705	24.83%
>12 - <= 24	276,010,501.77	51.07%	36,217	37.94%
> 24 - <= 36	140,867,464.98	26.07%	11,506	12.05%
> 36 - <= 42	12,610,291.19	2.33%	730	0.76%
> 42 - <= 48	501,068.63	0.09%	25	0.03%
> 48 - <= 53	71,768.37	0.01%	3	0.00%
>53	0.00	0.00%	0	0.00%
Total	540,405,724.02	100.00%	95,456	100.00%

WA: 19.53 MIN: 0.00 MAX: 50.00









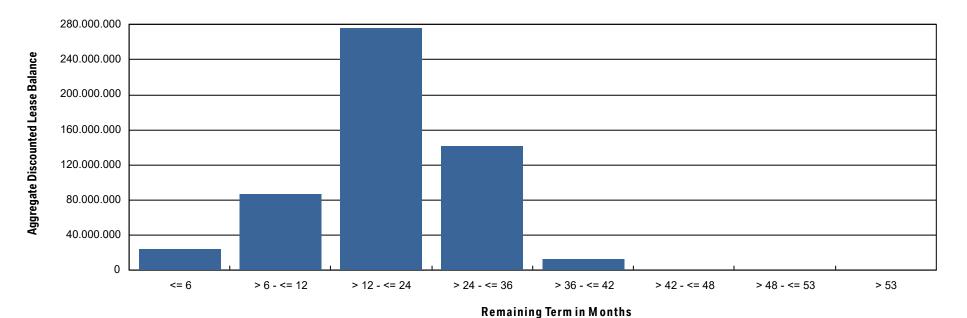
Reporting Date: May 08, 2024 Payment Date: May 21, 2024

Period No.: 19
Monthly Period: Apr, 2024

Interest Period: Apr 22, 2024 to May 21, 2024

= 29 days

### 18.a Remaining Term (Graph)











## **Monthly Investor Report**

Reporting Date: May 08, 2024
Payment Date: May 21, 2024
Period No.: 19
Monthly Period: Apr, 2024

Monthly Period: Apr, 2024 Interest Period: Apr 22, 2024 to May 21, 2024

= 29 days

# 19. Original Term

### **Initial Portfolio**

Group in Months	Current Aggregate Discounted Lease Balance in EUR	Discounted Lease	Contracts	
<= 6	11,445.83	0.00%	13	0.01%
> 6 - <= 12	289,461.77	0.03%	143	0.14%
> 12 - <= 24	30,072,820.92	3.56%	7,955	7.75%
> 24 - <= 36	580,585,974.05	68.77%	71,552	69.74%
> 36 - <= 42	43,233,451.17	5.12%	6,726	6.56%
> 42 - <= 48	186,916,375.90	22.14%	15,868	15.47%
> 48 - <= 53	51,966.46	0.01%	12	0.01%
> 53	3,038,449.92	0.36%	325	0.32%
Total	844,199,946.02	100.00%	102,594	100.00%

WA: 38.51
MIN: 5.00
MAX: 66.00









## **Monthly Investor Report**

Reporting Date: May 08, 2024 Payment Date: May 21, 2024

Period No.: 19 Monthly Period: Apr, 2024

Interest Period: Apr 22, 2024 to May 21, 2024

= 29 days

## 19. Original Term (Cont')

### **Current Portfolio**

Group in Months	Current Aggregate Discounted Lease Balance in EUR	Discounted Lease	Contracts	
<= 6	0.00	0.00%	0	0.00%
> 6 - <= 12	8,214.91	0.00%	31	0.03%
>12 - <= 24	4,811,422.56	0.89%	4,022	4.21%
> 24 - <= 36	323,208,190.97	59.81%	67,921	71.15%
> 36 - <= 42	22,888,160.91	4.24%	4,166	4.36%
> 42 - <= 48	186,613,570.65	34.53%	19,001	19.91%
> 48 - <= 53	51,947.31	0.01%	4	0.00%
> 53	2,824,216.71	0.52%	311	0.33%
Total	540,405,724.02	100.00%	95,456	100.00%

WA: 40.35 MIN: 9.00 MAX: 60.00









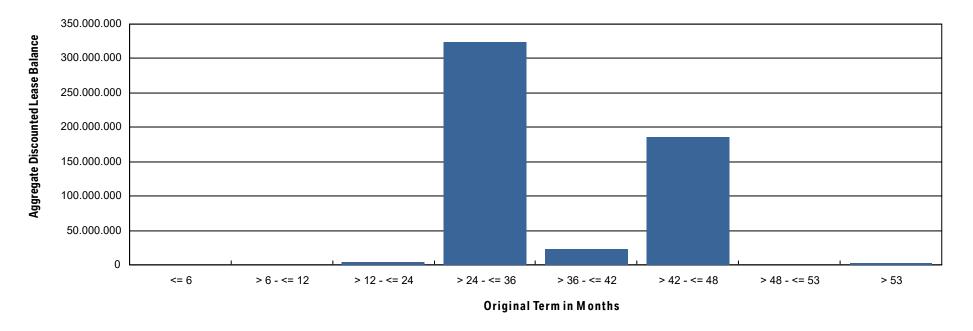
Reporting Date: May 08, 2024 Payment Date: May 21, 2024

Period No.: 19 Monthly Period: Apr, 2024

Interest Period: Apr 22, 2024 to May 21, 2024

= 29 days

## 19.a Original Term (Graph)











Reporting Date: May 08, 2024 Payment Date: May 21, 2024

Period No.: 19 Monthly Period: Apr, 2024

Interest Period: Apr 22, 2024 to May 21, 2024

= 29 days

## 20. Vehicle Class

### **Initial Portfolio**

Group in Vehicle Class	Current Aggregate Discounted Lease Balance in EUR	Current Aggregate Discounted Lease Balance in %	Number of Contracts	Number of Contracts in %
BMW 1 Series	56,256,791.15	6.66%	11,651	11.36%
BMW 2 Series	38,203,328.52	4.53%	6,102	5.95%
BMW 3 Series	83,903,914.14	9.94%	9,207	8.97%
BMW 4 Series	54,080,547.01	6.41%	3,840	3.74%
BMW 5 Series	84,080,656.91	9.96%	7,637	7.44%
BMW 6 Series	3,482,180.28	0.41%	329	0.32%
BMW 7 Series	13,001,244.80	1.54%	873	0.85%
BMW 8 Series	14,260,399.43	1.69%	704	0.69%
BMW Group Others	9,181,406.24	1.09%	738	0.72%
BMW i3 Series	31,665,366.41	3.75%	7,856	7.66%
BMW i8 Series	873,403.39	0.10%	73	0.07%
BMW iX	11,263,958.71	1.33%	376	0.37%
BMW X1 Series	71,789,512.49	8.50%	10,878	10.60%
BMW X2 Series	22,348,446.89	2.65%	3,800	3.70%
BMW X3 Series	98,747,567.71	11.70%	9,439	9.20%
BMW X4 Series	18,450,737.33	2.19%	1,670	1.63%
BMW X5 Series	86,807,078.91	10.28%	4,903	4.78%
BMW X6 Series	18,480,318.17	2.19%	917	0.89%
BMW X7 Series	9,788,893.20	1.16%	486	0.47%
BMW Z4 Series	14,933,150.82	1.77%	1,517	1.48%
MINI Clubman	9,741,029.68	1.15%	1,878	1.83%
MINI Hatch	92,860,013.83	11.00%	17,720	17.27%
Total	844,199,946.02	100.00%	102,594	100.00%









Reporting Date: May 08, 2024 Payment Date: May 21, 2024

Period No.: 19
Monthly Period: Apr

Monthly Period: Apr, 2024 Interest Period: Apr 22, 2024 to May 21, 2024

= 29 days

# 20. Vehicle Class (Cont')

Group in Vehicle Class	Current Aggregate	Current Aggregate	Number of	Number of
	Discounted Lease	Discounted Lease	Contracts	Contracts in %
	Balance in EUR	Balance in %		
BMW 1 Series	32,451,652.70	6.01%	9,938	10.41%
BMW 2 Series	28,352,949.28	5.25%	5,629	5.90%
BMW 3 Series	52,132,610.13	9.65%	8,541	8.95%
BMW 4 Series	44,655,342.16	8.26%	4,748	4.97%
BMW 5 Series	49,031,218.69	9.07%	6,373	6.68%
BMW 6 Series	1,469,731.53	0.27%	186	0.19%
BMW 7 Series	5,175,142.99	0.96%	559	0.59%
BMW 8 Series	8,124,912.56	1.50%	550	0.58%
BMW Group Others	5,907,895.04	1.09%	751	0.79%
BMW i3 Series	12,687,447.62	2.35%	6,040	6.33%
BMW i8 Series	164,240.18	0.03%	29	0.03%
BMW iX	10,118,746.52	1.87%	574	0.60%
BMW X1 Series	44,575,167.87	8.25%	9,417	9.87%
BMW X2 Series	12,883,799.69	2.38%	2,954	3.09%
BMW X3 Series	62,798,930.89	11.62%	9,146	9.58%
BMW X4 Series	10,567,025.11	1.96%	1,319	1.38%
BMW X5 Series	58,864,117.18	10.89%	5,074	5.32%
BMW X6 Series	10,988,983.47	2.03%	875	0.92%
BMW X7 Series	6,608,870.25	1.22%	468	0.49%
BMW Z4 Series	8,886,531.34	1.64%	1,459	1.53%
MINI Clubman	5,662,536.58	1.05%	1,458	1.53%
MINI Hatch	68,297,872.24	12.64%	19,368	20.29%
Total	540,405,724.02	100.00%	95,456	100.00%









Reporting Date: May 08, 2024 Payment Date: May 21, 2024

Period No.: 19
Monthly Period: Apr

Monthly Period: Apr, 2024 Interest Period: Apr 22, 2024 to May 21, 2024

= 29 days

## 21. Payment Type

### **Initial Portfolio**

Group in Payment Type	Current Aggregate Discounted Lease Balance in EUR	Discounted Lease	Contracts	
Direct Debit	842,005,097.19	99.74%	102,354	99.77%
Self Payment	2,194,848.83	0.26%	240	0.23%
Total	844,199,946.02	100.00%	102,594	100.00%

Group in Payment Type	Current Aggregate Discounted Lease Balance in EUR	Discounted Lease	Contracts	
Direct Debit	536,688,552.91	99.31%	94,918	99.44%
Self Payment	3,717,171.11	0.69%	538	0.56%
Total	540,405,724.02	100.00%	95,456	100.00%









Reporting Date: May 08, 2024 Payment Date: May 21, 2024

Period No.: 19
Monthly Period: Apr

Monthly Period: Apr, 2024 Interest Period: Apr 22, 2024 to May 21, 2024

= 29 days

### 22. Contracts Per Lessee

### **Initial Portfolio**

Number of Contracts	Current Aggregate Discounted Lease Balance in EUR	Discounted Lease	Contracts	
1	699,502,096.64	82.86%	88,135	85.91%
2 - 4	120,537,579.76	14.28%	11,553	11.26%
5 - 7	10,764,456.81	1.28%	1,153	1.12%
8 - 10	3,285,675.12	0.39%	361	0.35%
>10	10,110,137.69	1.20%	1,392	1.36%
Total	844,199,946.02	100.00%	102,594	100.00%

Number of Contracts	Current Aggregate Discounted Lease Balance in EUR	Discounted Lease	Contracts	
1	443,885,799.21	82.14%	81,041	84.90%
2 - 4	81,976,762.81	15.17%	11,814	12.38%
5 - 7	7,572,651.92	1.40%	1,206	1.26%
8 - 10	2,415,623.98	0.45%	386	0.40%
>10	4,554,886.10	0.84%	1,009	1.06%
Total	540,405,724.02	100.00%	95,456	100.00%









Reporting Date: May 08, 2024 Payment Date: May 21, 2024

Period No.: 19

Monthly Period: Apr, 2024

Interest Period: Apr 22, 2024 to May 21, 2024

= 29 days

### 23. Amortisation

#### **Initial Portfolio**

Period	Month / Year	Principal Balance in EUR
0	Sept, 2022	844,199,946.02
1	Oct, 2022	807,698,828.55
2	Nov, 2022	771,015,201.13
3	Dec, 2022	735,189,464.60
4	Jan, 2023	700,563,632.20
5	Feb, 2023	666,740,621.12
6	Mar, 2023	633,721,336.43
7	Apr, 2023	601,447,077.62
8	May, 2023	569,731,012.03
9	June, 2023	538,640,056.59
10	July, 2023	508,369,925.57
11	Aug, 2023	478,713,810.08
12	Sept, 2023	449,579,739.95
13	Oct, 2023	421,008,924.83
14	Nov, 2023	393,004,852.10
15	Dec, 2023	365,846,616.23
16	Jan, 2024	339,275,454.57
17	Feb, 2024	313,140,371.54
18	Mar, 2024	287,503,462.71
19	Apr, 2024	262,471,476.20
20	May, 2024	238,196,639.80
21	June, 2024	215,076,558.91
22	July, 2024	193,199,007.46
23	Aug, 2024	172,330,635.11
24	Sept, 2024	152,401,190.67
25	Oct, 2024	133,629,942.28
26	Nov, 2024	116,126,207.75
27	Dec, 2024	100,137,840.46
28	Jan, 2025	85,422,909.62
29	Feb, 2025	71,900,277.56
30	Mar, 2025	59,743,709.34

Period	Month / Year	Principal Balance in EUR	Reduction in EUR
19	Apr, 2024	540,405,724.02	
20	May, 2024	502,687,070.97	37,718,653.05
21	June, 2024	466,684,129.02	36,002,941.95
22	July, 2024	431,874,563.30	34,809,565.72
23	Aug, 2024	398,130,644.43	33,743,918.87
24	Sept, 2024	365,433,543.92	32,697,100.51
25	Oct, 2024	333,980,036.88	31,453,507.04
26	Nov, 2024	303,896,242.14	30,083,794.74
27	Dec, 2024	275,452,214.01	28,444,028.13
28	Jan, 2025	248,355,047.44	27,097,166.57
29	Feb, 2025	222,510,850.03	25,844,197.41
30	Mar, 2025	198,096,177.09	24,414,672.94
31	Apr, 2025	175,510,650.10	22,585,526.99
32	May, 2025	154,640,934.43	20,869,715.67
33	June, 2025	135,817,173.17	18,823,761.26
34	July, 2025	119,031,131.86	16,786,041.31
35	Aug, 2025	103,901,476.79	15,129,655.07
36	Sept, 2025	90,080,778.15	13,820,698.64
37	Oct, 2025	77,557,617.27	12,523,160.88
38	Nov, 2025	66,452,103.05	11,105,514.22
39	Dec, 2025	56,981,881.21	9,470,221.84
40	Jan, 2026	48,590,983.79	8,390,897.42
41	Feb, 2026	40,948,029.65	7,642,954.14
42	Mar, 2026	34,090,538.48	6,857,491.17
43	Apr, 2026	28,150,284.69	5,940,253.79
44	May, 2026	22,971,519.18	5,178,765.51
45	June, 2026	18,618,420.65	4,353,098.53
46	July, 2026	15,040,227.56	3,578,193.09
47	Aug, 2026	11,965,059.35	3,075,168.21
48	Sept, 2026	9,275,076.80	2,689,982.55
49	Oct, 2026	6,974,093.83	2,300,982.97









Reporting Date: May 08, 2024

Payment Date: May 21, 2024

Period No.: 19 Monthly Period: Apr, 2024

Interest Period: Apr 22, 2024 to May 21, 2024

= 29 days

### 23. Amortisation

#### **Initial Portfolio**

Period	Month / Year	Principal Balance in EUR
31	Apr, 2025	49,307,049.40
32	May, 2025	40,506,736.61
33	June, 2025	33,651,491.51
34	July, 2025	28,739,656.54
35	Aug, 2025	24,789,922.77
36	Sept, 2025	21,027,441.93
37	Oct, 2025	17,505,452.07
38	Nov, 2025	14,240,700.17
39	Dec, 2025	11,301,778.73
40	Jan, 2026	8,668,364.35
41	Feb, 2026	6,307,071.81
42	Mar, 2026	4,231,260.96
43	Apr, 2026	2,561,225.69
44	May, 2026	1,288,209.94
45	June, 2026	529,198.65
46	July, 2026	268,489.84
47	Aug, 2026	233,931.77
48	Sept, 2026	200,735.23
49	Oct, 2026	168,657.99
50	Nov, 2026	137,550.21
51	Dec, 2026	109,490.06
52	Jan, 2027	84,135.08
53	Feb, 2027	60,708.98
54	Mar, 2027	40,055.29
55	Apr, 2027	24,517.18
56	May, 2027	12,753.10
57	June, 2027	3,890.11
58	July, 2027	0.00

Period	Month / Year	Principal Balance in EUR	Reduction in EUR
50	Nov, 2026	5,103,713.88	1,870,379.95
51	Dec, 2026	3,736,647.48	1,367,066.40
52	Jan, 2027	2,679,395.39	1,057,252.09
53	Feb, 2027	1,796,744.09	882,651.30
54	Mar, 2027	1,115,373.74	681,370.35
55	Apr, 2027	661,248.30	454,125.44
56	May, 2027	345,336.51	315,911.79
57	June, 2027	171,066.85	174,269.66
58	July, 2027	106,639.49	64,427.36
59	Aug, 2027	81,565.07	25,074.42
60	Sept, 2027	61,227.37	20,337.70
61	Oct, 2027	45,714.49	15,512.88
62	Nov, 2027	32,521.79	13,192.70
63	Dec, 2027	22,630.88	9,890.91
64	Jan, 2028	15,244.35	7,386.53
65	Feb, 2028	9,381.65	5,862.70
66	Mar, 2028	4,562.73	4,818.92
67	Apr, 2028	1,956.84	2,605.89
68	May, 2028	531.85	1,424.99
69	June, 2028	0.00	531.85
70	July, 2028	0.00	0.00
71	Aug, 2028	0.00	0.00
72	Sept, 2028	0.00	0.00
73	Oct, 2028	0.00	0.00
74	Nov, 2028	0.00	0.00
75	Dec, 2028	0.00	0.00
76	Jan, 2029	0.00	0.00
77	Feb. 2029	0.00	0.00









# **Monthly Investor Report**

## 24. Priority of Payments

### All amounts in EUR

Available Distribution Amount	+	50,963,795.12
Taxes	-	0.00
Trustee Payment	-	0.00
Senior Expenses	-	394.65
Swap Net Payment	-	0.00
Class A Interest	-	1,778,946.00
Class B Interest	-	181,005.48
Cash Reserve	-	7,598,000.00
Replenishment Amount	-	0.00
Class A Principal	-	41,405,448.99
Class B Principal	-	0.00
Swap Termination Event	-	0.00
Subordinated Loan Interest	-	0.00
Subordinated Loan Principal	-	0.00
Seller	-	0.00

Reporting Date: May 08, 2024 Payment Date: May 21, 2024

Period No.: 19 Monthly Period: Apr, 2024

Interest Period: Apr 22, 2024 to May 21, 2024

= 29 days









Reporting Date: May 08, 2024 Payment Date: May 21, 2024

Period No.: 19

Monthly Period: Apr, 2024 Interest Period: Apr 22, 2024 to May 21, 2024

= 29 days

## 25. Transaction Costs

Transaction Costs (in EUR)	Class A	Class B	Subordinated Loan	Total
Senior Expenses				394.65
Interest accrued for the Period	1,778,946.00	181,005.48	35,836.18	1,995,787.66
Interest payments for the Period	1,778,946.00	181,005.48	0.00	1,959,951.48
Cumulative Interest Payments	41,281,578.00	3,613,914.30	355,176.12	45,250,668.42
Unpaid Interest for the Period	0.00	0.00	35,836.18	35,836.18
Cumulative Unpaid Interest	0.00	0.00	264,676.54	264,676.54









Reporting Date: May 08, 2024 Payment Date: May 21, 2024

Period No.: 19
Monthly Period: Apr, 2024

Interest Period: Apr 22, 2024 to May 21, 2024

= 29 days

## 26. Ratings

	Fitch	S&P	Moodys	DBRS
Notes - current ratings				
Class A	AAA	AAA	N/A	N/A
Class B	N/A	N/A	N/A	N/A

			Fitch	S&P	Moodys	DBRS	Trigger Breached
Transaction Parties	s - current ratings						
	BMW AG	Long Term	N/A	Α	A2	A high	
		Short Term	N/A	A-1	P-1	N/A	
Issuer Account Bank	The Bank of New York Mellon	Long Term	AA	AA-	N/A	N/A	no
		Short Term	F1+	A-1+	N/A	N/A	no
Swap Counterparty	DZ BANK AG	Long Term	AA-	A+	N/A	N/A	no
		Short Term	F1+	A-1	N/A	N/A	no

			Fitch	S&P	Moodys	DBRS
Transaction Parties	- required ratings					
Issuer Account Bank	The Bank of New York Mellon	Long Term	A	Α	N/A	N/A
		Short Term	F1	A-1	N/A	N/A
Swap Counterparty	DZ BANK AG	Long Term	A-	A-	N/A	N/A
		Short Term	F1	A-1	N/A	N/A









# **Monthly Investor Report**

Reporting Date: May 08, 2024 Payment Date: May 21, 2024

Period No.: 19

Monthly Period: Apr, 2024 Interest Period: Apr 22, 2024 to May 21, 2024

= 29 days

## 27. Swap Information

Swap Counterparty	
Swap Counterparty	DZ Bank
Swap Termination Event	No

Swap data	
Swap type	Fixed floating interest rate swap
Notional amount in EUR	507,082,254.04
Fix leg	
Fixed rate	2.445%
Payment in EUR (Bavarian Sky S.A., Compartment German Auto Leases 7 to DZ Bank)	1,033,180.09
Floating leg	
Floating rate (Euribor)	3.855%
Payment in EUR (DZ Bank to Bavarian Sky S.A., Compartment German Auto Leases 7)	1,574,701.68
Net swap payment (in EUR)	541,521.59
- = from Bavarian Sky S.A., Compartment German Auto Leases 7 to DZ Bank + = from DZ Bank to Bavarian Sky S.A. Compartment German Auto Leases 7)	

+ = from DZ Bank to Bavarian Sky S.A., Compartment German Auto Leases 7)