









### **Monthly Investor Report**

#### Index

- 1. Contact Information
- 2. Reporting Contact Details
- 3. Counterparty History & Noteworthy Transaction Events
- 4. Overview Dates
- 5. Portfolio Information
- 6. Reserves
- 7. Performance Data
- 8. Defaulted Amount & Recovery Amount
- 9. Defaulted Amount & Recovery Amount Loan Level Data
- 10. Outstanding Note Balance
- 11. Original Principal Balance
- 12. Aggregate Principal Balance
- 13. Aggregate Outstanding Principal Balance
- 14. Down Payments
- 15. Borrower Concentration
- 16. Geographical Distribution
- 17. Car Type & Customer Group
- 18. Fuel Type
- 19. Delinquencies
- 20. Seasoning
- 21. Remaining Term
- 22. Original Term
- 23. Vehicle Class
- 24. Payment Type
- 25. Interest Rates
- 26. Credit Type
- 27. Contracts per Customer
- 28. Amortisation
- 29. Priority of Payments
- 30. Transaction Costs
- 31. Ratings
- 32. Swap Counterparty Data

Reporting Date: May 08, 2024 Payment Date: May 21, 2024

Period No.: 14

Monthly Period: Apr, 2024 Interest Period: Apr 22, 2024 to May 21, 2024









**Monthly Investor Report** 

1. Contact Information

**Transaction Parties** 

<u>Issuer:</u>

Bavarian Sky S.A.

Compartment German Auto Loans 12

287-289 route d'Arlon

L-1150 Luxembourg

Luxembourg

Attn.: The Directors

LU-BavarianSky@Intertrustgroup.com

+352 26 56 31 71

Corporate Administrator: Intertrust (Luxembourg) S.à r.l.

28 Boulevard F.W. Raiffeisen

L-2411 Luxembourg

Luxembourg

Attn.: BUO - Capital Markets

LU-BavarianSky@intertrustgroup.com

+352 26 44 91

Originator/Servicer: BMW Bank GmbH

Lilienthalallee 26 80939 Munich

Germany

Attn.: ABS Servicing Team abs.bmwgroup@bmw.de

Reporting Date: May 08, 2024 Payment Date: May 21, 2024

Period No.: 14

Monthly Period: Apr, 2024 Interest Period: Apr 22, 2024 to May 21, 2024









**Monthly Investor Report** 

Reporting Date: May 08, 2024 Payment Date: May 21, 2024

Period No.: 14

Monthly Period: Apr, 2024

Interest Period: Apr 22, 2024 to May 21, 2024

= 29 days

#### 1. Contact Information

**Transaction Parties** 

**Calculation Agent/Paying Agent** 

The Bank of New York Mellon

160 Queen Victoria Street

EC4V 4LA London United Kingdom

Attn.: BNYM Structured Finance Team 8

BNYM.Structured.Finance.Team.8@bnymellon.com

Trustee:

BNY MELLON CORPORATE TRUSTEE SERVICES LIMITED

160 Queen Victoria Street

EC4V 4AL London United Kingdom

Attn.: BNYM Structured Finance Team 8

BNYM.Structured.Finance.Team.8@bnymellon.com

**Issuer Account Bank:** 

The Bank of New York Mellon

Friedrich-Ebert-Anlage 49, Messeturm

60327 Frankfurt am Main

Germany

Attn.: BNYM Structured Finance Team 8

BNYM.Structured.Finance.Team.8@bnymellon.com









**Monthly Investor Report** 

1. Contact Information

**Transaction Parties** 

**Data Trustee:** 

The Bank of New York Mellon

Friedrich-Ebert-Anlage 49, Messeturm

60327 Frankfurt am Main

Germany

Attn.: BNYM Structured Finance Team 8

BNYM.Structured.Finance.Team.8@bnymellon.com

Swap Counterparty: Skandinaviska Enskilda Banken AB

Kungsträdgardsgatan 8

SE-106 40 Stockholm

Sweden

TDLegal@seb.de

Rating Agencies: DBRS Ratings GmbH

Neue Mainzer Straße 75 60311 Frankfurt am Main

Germany

eu.abs.surveillance@dbrsmorningstar.com

FITCH RATINGS LTD

30 North Colonnade, Canary Wharf

E14 5GN London

**United Kingdom** 

ABSsurveillance@fitchratings.com

Reporting Date: May 08, 2024 Payment Date: May 21, 2024

Period No.: 14

Monthly Period: Apr, 2024 Interest Period: Apr 22, 2024 to May 21, 2024









**Monthly Investor Report** 

2. Reporting Contact Details

Contact for Servicer Report (Portfolio related information in Investor Report)

Contact for Investor Reporting: BMW Bank GmbH

Lilienthalallee 26 80939 Munich Germany

Attn.: ABS Servicing Team abs.bmwgroup@bmw.de

Calculation Agent: The Bank of New York Mellon

160 Queen Victoria Street

EC4V 4LA London United Kingdom

BNYM.Structured.Finance.Team.8@bnymellon.com

Reporting Date: May 08, 2024 Payment Date: May 21, 2024

Period No.: 14

Monthly Period: Apr, 2024

Interest Period: Apr 22, 2024 to May 21, 2024









Period No.: 14

Monthly Period: Apr, 2024

Interest Period: Apr 22, 2024 to May 21, 2024

= 29 days

# Compartment German Auto Loans 12 Monthly Investor Report

## 3. Counterparty History & Notheworthy Transaction Events

**Counterparty History (to be added if applicable)** 

None.

Noteworthy Transaction Events (to be added if applicable)

None.









01/04/2024

# **Compartment German Auto Loans 12**

### **Monthly Investor Report**

Reporting Date: May 08, 2024 Payment Date: May 21, 2024

Period No.: 14

Monthly Period: Apr, 2024

Interest Period: Apr 22, 2024 to May 21, 2024

= 29 days

### 4. Overview Dates

**Monthly Period:** 

Initial Cut-Off Date: 28/02/2023 **Issue Date: Legal Maturity Date:** 01/03/2023 20/03/2030 **Reporting Date** 08/05/2024 **Investor Reporting Date** 16/05/2024 18/04/2024 **Interest Determination Date Reporting Frequency:** monthly Monthly Period No. (since Issue Date): (since Issue Date) 14 **Payment Date:** 21/05/2024 **Next Payment Date** 20/06/2024

30/04/2024

until









**Monthly Investor Report** 

Reporting Date: May 08, 2024 Payment Date: May 21, 2024

Period No.: 14

Monthly Period: Apr, 2024 Interest Period: Apr 22, 2024 to May 21, 2024

= 29 days

### 5. Portfolio Information

current period prior period

	current period	prior period
Outstanding receivables (in EUR)	Aggregate outstanding principal balance	Aggregate outstanding principal balance
Beginning of period	644,357,258.51	668,232,016.54
Scheduled principal payments	15,170,209.70	14,285,499.22
Prepayment* principal	8,748,920.24	7,444,144.76
Prepayments* number of contracts	496	420
Repurchases* principal	1,378,884.20	1,894,885.79
Repurchases* number of contracts	70	85
Fotal principal collections	25,298,014.14	23,624,529.77
Total interest collections	2,040,486.62	2,122,790.19
Defaulted Amounts	201,643.20	452,700.69
Recoveries	81,042.78	202,472.43
Late Recoveries	18,194.09	4,929.43
End of Period	618,938,643.95	644,357,258.51
Current prepayment rate (appualised) in %	15.47	12.84

Current prepayment rate (annualised) in %	15.47	12.84
---	-------	-------

<sup>\*</sup> Prepayments are defined as all contracts that are early settled by the borrower and repurchases are defined as all contracts that are repurchased due to modification of contract.









**Monthly Investor Report** 

Reporting Date: May 08, 2024 Payment Date: May 21, 2024

Period No.: 14

Monthly Period: Apr, 2024

Interest Period: Apr 22, 2024 to May 21, 2024

= 29 days

### 6. Reserves

Cash Reserve	in EUR
Outstanding cash reserve beginning of period	9,751,000.00
Interest on cash reserve - previous period	0.00
Required cash reserve	9,751,000.00
Outstanding cash reserve end of period	9,751,000.00
Reserves	in EUR
Outstanding Commingling Reserve end of period	0.00
Outstanding Servicing Reserve end of period	0.00

Triggers*								
		Required Rating BMW AG						
Reserves		Fitch	S&P	Moody's	DBRS	Trigger Breach		
Commingling/Servicing Reserve	Long Term Short Term	BBB F2	N/A N/A	N/A N/A	BBB low N/A	no no		

Current Rating BMW AG							
	Fitch	S&P	Moody's	DBRS			
Long Term	N/A	А	A2	N/A			
Short Term	N/A	A-1	P-1	N/A			

<sup>\*</sup> Breach of this trigger in conjunction with any other event as set out in the Servicing Agreement and/or the Receivables Purchase Agreement will oblige BMW Bank GmbH to post additional cash collateral or change the sweep frequency (from the collections account to the issuer account) from monthly to daily.

The Reserves will be adjusted on a monthly basis and shall be deposited in the Issuer Account and exclusively reserved to cover risks.









**Monthly Investor Report** 

Reporting Date: May 08, 2024 Payment Date: May 21, 2024

Period No.: 14

Monthly Period: Apr, 2024

Interest Period: Apr 22, 2024 to May 21, 2024

= 29 days

### 7. Performance Data

### Aggregate outstanding notes balance

 Beginning of period (in EUR)
 639,099,986.63

 End of period (in EUR)
 613,339,746.24

oi perioù (ili Eok)	013,339,740.24	
Ratios		
31-60 days past due	(in EUR)	(in %
31- 60 days past due period before previous period	1,395,972.53	0.2
31- 60 days past due previous period	1,582,228.41	0.25
31- 60 days past due current period	1,817,972.70	0.29
61- 90 days past due	(in EUR)	(in %
61- 90 days past due period before previous period	359,351.84	0.0
61- 90 days past due previous period	480,419.03	0.0
61- 90 days past due current period	854,457.95	0.14

Cumulative Net Loss Ratio	Current ratio	
Cumulative Net Loss Ratio (in %)	0.09	

Performance data		
Number of contracts being 31 - 60 days delinquent	64	
Number of contracts being 61 - 90 days delinquent	32	
Balance of contracts being 31 - 60 days delinquent (in EUR)	1,817,972.70	
Balance of contracts being 61 - 90 days delinquent (in EUR)	854,457.95	
Defaulted amounts (in EUR)	201,643.20	
Cumulative defaulted amounts (in EUR)	2,224,058.02	
Recoveries (in EUR)	81,042.78	
Cumulative recoveries (in EUR)	1,346,963.88	









Reporting Date: May 08, 2024 Payment Date: May 21, 2024

Period No.: 14

Monthly Period: Apr, 2024 Interest Period: Apr 22, 20

erest Period: Apr 22, 2024 to May 21, 2024

= 29 days

## 8. Defaulted Amount & Recovery Amount

Collection Period	No. of Defaulted Agreements in Collection Period	Defaulted Amount in Collection Period (in EUR)	Cumulative Defaulted Amount since Initial Cut-Off Date (in EUR)	Cumulative Amount of Purchased Receivables (in EUR)	Cumulative Gross Loss Ratio (in %)	Recovery Amount in Collection Period (in EUR)	Cumulative Recoveries since Initial Cut-Off Date (in EUR)	Cumulative Net Losses (in EUR)	Cumulative Net Loss Ratio (in %)
Feb - 23	0	n/a	n/a	975,099,750.83	n/a	n/a	n/a	n/a	n/a
Mar - 23	5	13.12	13.12	975,099,750.83	0.00	0.00	0.00	13.12	0.00
Apr - 23	2	7.85	20.97	975,099,750.83	0.00	0.00	0.00	20.97	0.00
May - 23	9	35.85	56.82	975,099,750.83	0.00	0.00	0.00	56.82	0.00
June - 23	18	94,448.12	94,504.94	975,099,750.83	0.01	91,360.61	91,360.61	3,144.33	0.00
July - 23	17	243,827.04	338,331.98	975,099,750.83	0.03	180,518.89	271,879.50	66,452.48	0.01
Aug - 23	8	52,378.99	390,710.97	975,099,750.83	0.04	40,769.97	312,649.47	78,061.50	0.01
Sept - 23	8	154,598.55	545,309.52	975,099,750.83	0.06	93,197.06	405,846.53	139,462.99	0.01
Oct - 23	13	143,315.87	688,625.39	975,099,750.83	0.07	102,111.14	507,957.67	180,667.72	0.02
Nov - 23	17	116,580.89	805,206.28	975,099,750.83	0.08	69,863.01	577,820.68	227,385.60	0.02
Dec - 23	17	220,520.32	1,025,726.60	975,099,750.83	0.11	173,435.53	751,256.21	274,470.39	0.03
Jan - 24	18	370,804.66	1,396,531.26	975,099,750.83	0.14	229,828.34	981,084.55	415,446.71	0.04
Feb - 24	16	173,182.87	1,569,714.13	975,099,750.83	0.16	82,364.12	1,063,448.67	506,265.46	0.05
Mar - 24	25	452,700.69	2,022,414.82	975,099,750.83	0.21	202,472.43	1,265,921.10	756,493.72	0.08
Apr - 24	19	201,643.20	2,224,058.02	975,099,750.83	0.23	81,042.78	1,346,963.88	877,094.14	0.09









Reporting Date: May 08, 2024 Payment Date: May 21, 2024

Period No.: 14

Monthly Period: Apr, 2024

Interest Period: Apr 22, 2024 to May 21, 2024

= 29 days

### 9. Defaulted Amount & Recovery Amount - Loan Level Data

Applicable only if loans have defaulted. Does not include defaulted amounts less than 10.00 EUR.

	Month / Year of Default	Month / Year of Loan Origination	Initial Principal Balance (in EUR)	Principal Balance of Loan at Default (in EUR)	Recovery Total (in EUR)	Principal Balance End of Period (in EUR)	Object Type (new / used)	Vehicle Series	Customer Type (private / commercial)	Out of Deal (Month / Year)
1	June - 23	Nov - 21	11.993.34	11,759,50	11,759,50	0,00	Used	MINI	Commercial	
2	June - 23	June - 22	82.601.15	82.601.15	81.452.07	1.149.08	New	X7 Series	Private	
3	Aua - 23	Sept - 22	6.624.71	6.472.23	4.303.00	2.169.23	Used	1 Series	Private	
4	Aua - 23	July - 22	19.754.82	19,754,82	16.441.37	3.313.45	Used	MINI	Private	
5	Sept - 23	Mar - 22	46.330.77	45.089.89	27.066.34	18.023.55	New	X1 Series	Commercial	
6	Sept - 23	Apr - 22	38.530.41	38.530.41	27.710.08	10.820.33	New	3 Series	Commercial	
7	Sept - 23	Oct - 22	59.496.35	58.261.20	35,688,03	22.573.17	New	X4 Series	Commercial	
8	Oct - 23	June - 20	18,005,16	17.601.24	12,241,00	5,360,24	New	Other BMW Group	Private	
9	Oct - 23	Dec - 22	59.178.39	45.773.81	45.773.81	0.00	New	X3 Series	Commercial	
10	Oct - 23	Mav - 22	18.095.26	7.069.84	2.021.22	5.048.62	Used	MINI	Commercial	
11	Oct - 23	Dec - 22	27.991.38	5.478.88	0.00	5.478.88	New	1 Series	Private	
12	Oct - 23	Aua - 19	67.249.67	63.169.99	63.169.99	0.00	New	7 Series	Private	
13	Nov - 23	Nov - 21	18.869.06	18.869.06	14.878.69	3.990.37	Used	1 Series	Private	
14	Dec - 23	Mav - 20	4.072.28	3.199.48	3.199.48	0.00	Used	1 Series	Private	
15	Dec - 23	Apr - 21	13.205.98	12.644.79	9.522.50	3.122.29	New	Other BMW Group	Private	
16	Dec - 23	Sept - 21	30.247.74	28.667.12	23.817.97	4.849.15	Used	7 Series	Commercial	
17	Dec - 23	Nov - 22	24.408.57	23.603.98	15.693.63	7.910.35	Used	5 Series	Commercial	
18	Dec - 23	Julv - 20	62.466.00	59.336.74	57.640.51	1.696.23	New	Non BMW Group (incl. Motorcycles)	Private	
19	Jan - 24	Julv - 22	37.851.51	37.851.51	30.641.00	7.210.51	New	MINI	Private	
20	Jan - 24	Jan - 20	15.425.73	14.435.20	0.00	14.435.20	Used	MINI	Private	
21	Jan - 24	Sept - 19	39.303.92	35.330.03	21.792.75	13.537.28	New	X1 Series	Commercial	
22	Jan - 24	Oct - 20	47.722.82	43.736.57	32.580.50	11.156.07	New	X3 Series	Commercial	
23	Jan - 24	Julv - 21	32.013.34	30.474.45	27.197.85	3.276.60	Used	X6 Series	Commercial	
24	Jan - 24	Oct - 22	46.091.16	42.345.27	26.864.00	15.481.27	Used	5 Series	Commercial	
25	Jan - 24	Julv - 19	4.157.34	3.884.60	3.884.60	0.00	Used	Non BMW Group (incl. Motorcycles)	Private	
26	Jan - 24	Nov - 22	38.166.24	35.077.45	23.784.19	11.293.26	Used	5 Series	Commercial	
27	Jan - 24	Feb - 22	50.582.34	49.240.19	45.604.36	3.635.83	New	4 Series	Private	
28	Jan - 24	Mav - 21	11.058.72	10.655.62	9.191.00	1.464.62	New	Other BMW Group	Private	
29	Jan - 24	June - 20	25.334.51	24.223.65	17.678.19	6.545.46	New	X2 Series	Private	
30	Jan - 24	Apr - 22	43.508.78	39.952.73	37.794.29	2.158.44	Used	Non BMW Group (incl. Motorcycles)	Commercial	
31	Feb - 24	Mav - 22	12.519.50	10.831.08	10.831.08	0.00	Used	MINI	Commercial	
32	Feb - 24	Dec - 22	21.235.73	20.511.92	0.00	20.511.92	Used	MINI	Commercial	
33	Feb - 24	Nov - 20	16.444.81	15.764.10	1.121.66	14.642.44	Used	3 Series	Private	
34	Feb - 24	Mav - 22	19.413.96	18.350.70	13.000.00	5.350.70	Used	BMWi Series	Private	
35	Feb - 24	Jan - 21	11.150.30	9.421.87	9.421.87	0.00	Used	MINI	Commercial	
36	Feb - 24	Dec - 22	8.649.45	8.012.95	0.00	8.012.95	Used	Other BMW Group	Commercial	
37	Feb - 24	Apr - 22	12.637.32	11.869.93	8.091.00	3.778.93	Used	2 Series	Private	









Reporting Date: May 08, 2024 Payment Date: May 21, 2024

Period No.: 14

Monthly Period: Apr, 2024

Interest Period: Apr 22, 2024 to May 21, 2024

= 29 days

### 9. Defaulted Amount & Recovery Amount - Loan Level Data

Applicable only if loans have defaulted. Does not include defaulted amounts less than 10.00 EUR.

	Month / Year of Default	Month / Year of Loan Origination	Initial Principal Balance (in EUR)	Principal Balance of Loan at Default (in EUR)	Recovery Total (in EUR)	Principal Balance End of Period (in EUR)	Object Type (new / used)	Vehicle Series	Customer Type (private / commercial)	Out of Deal (Month / Year)
38	Feb - 24	Julv - 20	3.960.90	1.671.79	848.97	822.82	Used	Other BMW Group	Commercial	
39	Feb - 24	Dec - 22	36.551.84	34.916.69	0.00	34.916.69	New	3 Series	Commercial	
40	Mar - 24	June - 22	57.149.99	24.461.22	0.00	24.461.22	New	X4 Series	Commercial	
41	Mar - 24	Feb - 22	63.059.54	57.866.97	50.084.03	7.782.94	New	X5 Series	Commercial	
42	Mar - 24	Nov - 21	78.477.46	72.964.02	55.562.07	17.401.95	New	X6 Series	Commercial	
43	Mar - 24	June - 22	73.514.21	70.463.08	0.00	70.463.08	New	X7 Series	Commercial	
44	Mar - 24	Aua - 20	32.909.82	26.921.42	9.001.08	17.920.34	New	Z Series	Commercial	
45	Mar - 24	Feb - 21	17.384.01	10.648.34	5.357.40		Used	Non BMW Group (incl. Motorcycles)	Commercial	
46	Mar - 24	Aua - 20	24.174.15	22.952.40	0.00	22.952.40	New	1 Series	Private	
47	Mar - 24	Nov - 22	62.423.54	58.193.50	38.829.55	19.363.95	New	X5 Series	Commercial	
48	Mar - 24	Aua - 20	51.704.76	2.025.12	0.00	2.025.12	New	X5 Series	Private	
49	Mar - 24	Apr - 21	7.022.16	5.711.07	0.00	5.711.07	Used	5 Series	Private	
50	Mar - 24	Nov - 22	67.390.22	62.652.09	45.564.68	17.087.41	New	X4 Series	Commercial	
51	Mar - 24	Sept - 22	67.469.29	33.624.51	0.00	33.624.51	New	5 Series	Commercial	
52	Apr - 24	Dec - 21	20.037.12	17.438.14	14.244.33	3.193.81	Used	Non BMW Group (incl. Motorcycles)	Private	
53	Apr - 24	Mav - 22	18.451.21	16.895.50	8.350.66	8.544.84	Used	MINI	Commercial	
54	Apr - 24	Sept - 19	9.352.11	8.956.49	0.00	8.956.49	Used	4 Series	Private	
55	Apr - 24	Aua - 22	20.266.45	18.304.86	16.569.27	1.735.59	Used	X1 Series	Private	
56	Apr - 24	Apr - 21	92.572.80	89.366.39	0.00	89.366.39	New	X5 Series	Commercial	
57	Apr - 24	Oct - 22	36.003.63	33.266.82	24.523.70	8.743.12	New	MINI	Commercial	
58	Julv - 23	Apr - 22	100.077.77	100.077.77	72.799.47	27.278.30	New	X7 Series	Commercial	Sept - 23
59	Julv - 23	Oct - 22	61.361.53	60.891.29	52.526.19	8.365.10	Used	8 Series	Commercial	Oct - 23
60	Julv - 23	Apr - 22	47.832.04	47.210.40	29.418.27	17.792.13	New	2 Series	Commercial	Oct - 23
61	Aua - 23	June - 21	26.578.44	25.653.93	20.372.61	5.281.32	Used	X5 Series	Private	Nov - 23
62	Sept - 23	June - 22	13.225.32	13.126.71	5.093.81	8.032.90	Used	Non BMW Group (incl. Motorcycles)	Commercial	Nov - 23
63	Nov - 23	Apr - 20	14.442.13	283.72	45.92	237.80	Used	X3 Series	Private	Nov - 23
64	Nov - 23	Sept - 22	10.864.08	10.653.12	9.011.94	1.641.18	Used	Non BMW Group (incl. Motorcycles)	Private	Jan - 24
65	Nov - 23	Oct - 22	60.070.56	58.597.03	33.214.08	25.382.95	Used	X5 Series	Commercial	Feb - 24
66	Dec - 23	Sept - 22	17.181.64	15.747.97	12.973.33	2.774.64	Used	MINI	Private	Feb - 24
67	Dec - 23	Dec - 22	30.517.44	30.029.79	19.869.31	10.160.48	Used	Other BMW Group	Private	Feb - 24
68	Julv - 23	Oct - 22	36.363.41	35.325.31	30.620.75	4.704.56	New	3 Series	Private	Mar - 24
69	Dec - 23	Mar - 20	33.546.39	31.976.94	23.829.61	8.147.33	Used	X6 Series	Commercial	Mar - 24









**Monthly Investor Report** 

Reporting Date: May 08, 2024 Payment Date: May 21, 2024

Period No.: 14

Monthly Period: Apr, 2024

Interest Period: Apr 22, 2024 to May 21, 2024

= 29 days

## 10. Outstanding Note Balance

1. Note Balance	All Notes	Class A	Class B	
Initial Note Information				
ISIN code		XS2583638924	XS2583641803	
Currency		EUR	EUR	
Legal final maturity		Mar 2030	Mar 2030	
Rating (Fitch   Moody's   S&P   DBRS)		AAA I N/A I N/A I AAA	N/A I	
Initial notes aggregate principal outstanding balance in EUR	975,100,000.00	900,000,000.00	75,100,000.00	
Nominal amount per note in EUR		100,000.00	100,000.00	
Initial number of notes per class in EUR		9,000	751	
Current Note Information				
Notes aggregate principal outstanding balance in EUR - BoP	639,099,986.63	563,999,986.63	75,100,000.00	
Available distribution amount in EUR	37,449,335.04			
Redemption per class in EUR		25,760,240.39	0,00	
Redemption per note in EUR		2,862.25	0.00	
Notes aggregate principal outstanding balance in EUR - EoP	613,339,746.24	538,239,746.24	75,100,000.00	
Current pool factor		0.60	1.00	

2. Payments to Investor per Note	Class A	Class B	
Interest Type	Floating Rate	Fixed Rate	
Reference Rate	1M_EURIBOR	NONE	
Actual Interest Rate	3.855%	NONE	
Spread	0.41%	0.00%	
Coupon	4.265%	3.00%	
Day count fraction	Actual/360	Actual/360	
Interest days	29 days	29 days	
Principal outstanding per note in EUR - BoP	62,666.67	100,000.00	
Principal repayment per note in EUR	2,862.25	0.00	
Principal outstanding per note in EUR - EoP	59,804.42	100,000.00	
Interest payment per Note in EUR	215.30	0.00	









**Monthly Investor Report** 

Reporting Date: May 08, 2024 Payment Date: May 21, 2024

Period No.: 14

Monthly Period: Apr, 2024

Interest Period: Apr 22, 2024 to May 21, 2024

= 29 days

### 10. Outstanding Note Balance

3. Credit Enhancement	Initial Period (in EUR)	Initial CE (in %)	Current Period (in EUR)	Current CE (in %)
Class A	900,000,000.00	8.70	538,239,746.24	14.61
Class B	75,100,000.00	1.00	75,100,000.00	2.48
Cash Reserve (+ Overcollateralisation)	9,751,000.00	0.00	15,349,897.71	0.00

BMW Bank GmbH complies with the retention requirement of a material net economic interest in accordance with article 6 of the Securitisation Regulation. A minimum of 5.0% of the net economic interest will be retained on an ongoing basis in form of retention of the Class B Notes and Subordinated Loan.

### 4. Clean-Up Call Option

If the current aggregate outstanding principal balance is less than 10% of the initial aggregate principal balance on the issue date or if all outstanding Class A notes are repaid in full, the seller will have the option under the receivables purchase agreement to demand from the issuer the resale of all outstanding purchased receivables.

Aggregate outstanding principal balance at end of period (in EUR) 618,938,643.95

Clean-Up option exercisable No









Reporting Date: May 08, 2024 Payment Date: May 21, 2024

Period No.: 14

Monthly Period: Apr, 2024

Interest Period: Apr 22, 2024 to May 21, 2024

= 29 days

## 11. Original Principal Balance

Initial Portfolio as of origination of contract

Group (in EUR) (by Original Principal Balance)	Original Principal Balance (in EUR)	Original Principal Balance (in % of total)	Number of Contracts	Number of Contracts (in % of total)
0.00 - 5,000.00	4,057,467.85	0.35	1,046	2.25
5.000,01 - 10.000,00	41,427,270.99	3.57	5,232	11.26
10.000,01 - 15.000,00	96,894,714.46	8.35	7,632	16.43
15.000,01 - 20.000,00	141,894,848.63	12.23	8,069	17.37
20.000,01 - 25.000,00	151,504,081.84	13.06	6,729	14.48
25.000,01 - 30.000,00	146,382,896.39	12.62	5,320	11.45
30.000,01 - 35.000,00	121,428,875.69	10.47	3,741	8.05
35.000,01 - 40.000,00	96,434,505.70	8.31	2,572	5.54
40.000,01 - 45.000,00	68,996,720.65	5.95	1,627	3.50
45.000,01 - 50.000,00	51,270,084.34	4.42	1,078	2.32
50.000,01 - 55.000,00	40,966,077.34	3.53	779	1.68
55.000,01 - 60.000,00	30,783,497.43	2.65	534	1.15
> 60.000,00	167,996,580.68	14.48	2,103	4.53
Total	1,160,037,621.99	100.00	46,462	100.00

Average: 24,967.45
Min: 1,500.00
Max: 281,722.25





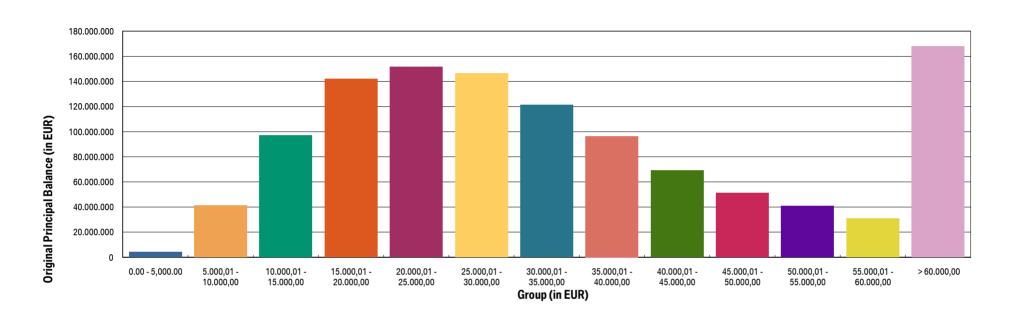




Reporting Date: May 08, 2024 Payment Date: May 21, 2024

Period No.: 14 Monthly Period: Apr, 2024

Interest Period: Apr 22, 2024 to May 21, 2024











**Monthly Investor Report** 

Reporting Date: May 08, 2024 Payment Date: May 21, 2024

Period No.: 14

Monthly Period: Apr, 2024

Interest Period: Apr 22, 2024 to May 21, 2024

= 29 days

## 12. Aggregate Principal Balance

Initial Portfolio

Group (in EUR)	Aggregate Outstanding Principal Balance (in EUR)	Aggregate Outstanding Principal Balance (in % of total)	Number of Contracts	Number of Contracts (in % of total)
0.00 - 5,000.00	11,883,394.44	1.22	3,640	7.83
5.000,01 - 10.000,00	57,728,672.28	5.92	7,622	16.40
10.000,01 - 15.000,00	104,129,323.70	10.68	8,341	17.95
15.000,01 - 20.000,00	130,488,059.45	13.38	7,481	16.10
20.000,01 - 25.000,00	130,747,732.34	13.41	5,846	12.58
25.000,01 - 30.000,00	119,021,975.96	12.21	4,346	9.35
30.000,01 - 35.000,00	94,659,599.76	9.71	2,928	6.30
35.000,01 - 40.000,00	67,761,452.99	6.95	1,815	3.91
40.000,01 - 45.000,00	47,460,103.18	4.87	1,120	2.41
45.000,01 - 50.000,00	37,646,995.65	3.86	796	1.71
50.000,01 - 55.000,00	30,073,008.88	3.08	574	1.24
55.000,01 - 60.000,00	24,469,853.11	2.51	427	0.92
> 60.000,00	119,029,579.09	12.21	1,526	3.28
Total	975,099,750.83	100.00	46,462	100.00

Average: 20,987.04 Min: 181.31 Max: 250,749.09





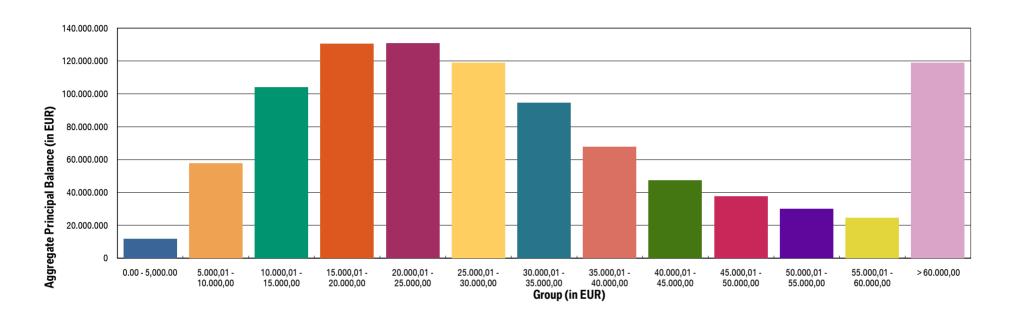




Reporting Date: May 08, 2024 Payment Date: May 21, 2024 Period No.: 14

Period No.: 14 Monthly Period: Apr, 2024

Interest Period: Apr 22, 2024 to May 21, 2024











**Monthly Investor Report** 

Reporting Date: May 08, 2024 Payment Date: May 21, 2024

Period No.: 14

Monthly Period: Apr, 2024 Interest Period: Apr 22, 2024 to May 21, 2024

= 29 days

## 13. Aggregate Outstanding Principal Balance

Current Portfolio

Group (in EUR)	Aggregate Outstanding Principal Balance (in EUR)	Aggregate Outstanding Principal Balance (in % of total)	Number of Contracts	Number of Contracts (in % of total)
0.00 - 5,000.00	10,759,217.88	1.74	6,082	17.06
5.000,01 - 10.000,00	44,913,120.17	7.26	5,907	16.57
10.000,01 - 15.000,00	79,823,282.94	12.90	6,397	17.94
15.000,01 - 20.000,00	96,471,179.68	15.59	5,544	15.55
20.000,01 - 25.000,00	90,233,893.68	14.58	4,029	11.30
25.000,01 - 30.000,00	75,842,329.63	12.25	2,781	7.80
30.000,01 - 35.000,00	50,408,302.83	8.14	1,562	4.38
35.000,01 - 40.000,00	36,816,214.94	5.95	985	2.76
40.000,01 - 45.000,00	26,247,719.61	4.24	620	1.74
45.000,01 - 50.000,00	21,110,537.18	3.41	446	1.25
50.000,01 - 55.000,00	17,204,275.35	2.78	328	0.92
55.000,01 - 60.000,00	14,673,727.27	2.37	255	0.72
> 60.000,00	54,434,842.79	8.79	723	2.03
Total	618,938,643.95	100.00	35,659	100.00

WA: 17,357.15
Min: 0.00
Max: 227,658.21







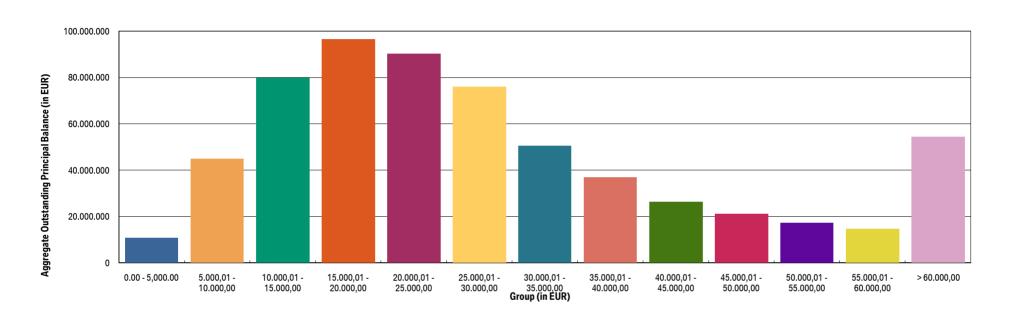


Reporting Date: May 08, 2024 Payment Date: May 21, 2024

Period No.: 14 Monthly Period: Apr.

Interest Period:

Apr, 2024 Apr 22, 2024 to May 21, 2024











**Monthly Investor Report** 

Reporting Date: May 08, 2024 Payment Date: May 21, 2024

Period No.: 14

Monthly Period: Apr, 2024 Interest Period: Apr 22, 2024 to May 21, 2024

= 29 days

## 14. Down Payments

Current Portfolio

Group (in EUR)	Aggregate Outstanding Principal Balance (in EUR)	Aggregate Outstanding Principal Balance (in % of total)	Number of Contracts	Number of Contracts (in % of total)
No Down Payment	157,543,164.49	25.45	10,634	29.82
<=1000	6,941,084.52	1.12	559	1.57
1.000,01 - 2.000,00	19,031,428.31	3.07	1,458	4.09
2.000,01 - 3.000,00	28,201,173.24	4.56	2,022	5.67
3.000,01 - 4.000,00	26,014,161.73	4.20	1,851	5.19
4.000,01 - 5.000,00	54,210,208.66	8.76	3,348	9.39
5.000,01 - 6.000,00	25,905,275.58	4.19	1,620	4.54
6.000,01 - 7.000,00	24,910,817.75	4.02	1,456	4.08
7.000,01 - 8.000,00	27,091,784.96	4.38	1,561	4.38
8.000,01 - 9.000,00	14,195,587.35	2.29	763	2.14
9.000,01 - 10.000,00	55,162,153.55	8.91	2,848	7.99
10.000,01 - 11.000,00	9,448,143.23	1.53	478	1.34
11.000,01 - 12.000,00	13,363,046.96	2.16	716	2.01
12.000,01 - 13.000,00	11,487,553.23	1.86	548	1.54
13.000,01 - 14.000,00	9,656,169.13	1.56	419	1.18
14.000,01 - 15.000,00	30,340,664.89	4.90	1,395	3.91
> 15.000,00	105,436,226.37	17.04	3,983	11.17
Total	618,938,643.95	100.00	35,659	100.00

Minimum Down Payment: 1.00
Maximum Down Payment: 165,000.00
Average Down Payment: 6,837.21
Average Down Payment (customers 9,742.58

that made a Down Payment)









**Monthly Investor Report** 

Reporting Date: May 08, 2024 Payment Date: May 21, 2024

Period No.: 14 Monthly Period: Apr, 2024

Interest Period: Apr 22, 2024 to May 21, 2024

= 29 days

### 15. Borrower Concentration

Borrower (Top 20)	Aggregate Outstanding Principal Balance (in EUR)	Aggregate Outstanding Principal Balance (in % of total)	Number of Contracts	Number of Contracts (in % of total)
1	362,648.24	0.06	8	0.02
2	283,774.86	0.05	6	0.02
3	253,871.93	0.04	3	0.0
4	227,658.21	0.04	1	0.00
5	224,598.80	0.04		0.07
6	217,633.75	0.04		0.01
7	203,700.97	0.03		0.00
8	193,811.51	0.03		0.01
9	180,675.73	•		0.00
10	178,410.20	0.03		0.02
11	178,231.85	0.03		0.00
12	166,353.64	0.03		0.00
13	165,607.03	0.03		0.0
14	159,634.96	0.03		0.0
15	156,561.35	0.03		0.0
16	154,128.17	0.02		0.00
17	153,103.73	0.02		0.00
18	153,032.92	0.02		0.00
19	151,614.84	0.02		0.01
20	148,882.11	0.02	2	0.01
Total	3,913,934.80	0.63	74	0.21

Total Portfolio Balance	618,938,643.95
	0.0,000,0.00









**Monthly Investor Report** 

Reporting Date: May 08, 2024 Payment Date: May 21, 2024

Period No.: 14

Monthly Period: Apr, 2024 Interest Period: Apr 22, 2024 to May 21, 2024

= 29 days

## 16. Geographical Distribution

Initial Portfolio

Post code area	Aggregate Outstanding Principal Balance (in EUR)	Aggregate Outstanding Principal Balance (in % of total)	Number of Contracts	Number of contracts (in % of total)
post code area 0	48,094,087.35	4.93	2,372	5.11
post code area 1	57,890,982.37	5.94	2,533	5.45
post code area 2	97,467,123.25	10.00	4,527	9.74
post code area 3	90,665,266.82	9.30	4,395	9.46
post code area 4	119,261,658.14	12.23	5,665	12.19
post code area 5	113,564,845.90	11.65	5,455	11.74
post code area 6	125,189,597.67	12.84	5,920	12.74
post code area 7	112,901,332.90	11.58	5,675	12.21
post code area 8	130,803,678.15	13.41	6,031	12.98
post code area 9	79,261,178.28	8.13	3,889	8.37
Total	975,099,750.83	100.00	46,462	100.00









Reporting Date: May 08, 2024 Payment Date: May 21, 2024

Period No.: 14

Monthly Period: Apr, 2024

Interest Period: Apr 22, 2024 to May 21, 2024

= 29 days

## 16. Geographical Distribution

Post code area	Aggregate Outstanding Principal Balance (in EUR)	Aggregate Outstanding Principal Balance (in % of total)	Number of Contracts	Number of Contracts (in % of total)
post code area 0	30,989,104.04	5.01	1,836	5.15
post code area 1	37,835,093.43	6.11	1,962	5.50
post code area 2	62,161,550.57	10.04	3,512	9.85
post code area 3	57,167,535.39	9.24	3,417	9.58
post code area 4	74,425,550.19	12.02	4,287	12.02
post code area 5	72,680,167.04	11.74	4,178	11.72
post code area 6	81,284,106.45	13.13	4,620	12.96
post code area 7	71,113,100.84	11.49	4,315	12.10
post code area 8	80,765,809.35	13.05	4,548	12.75
post code area 9	50,416,177.87	8.15	2,970	8.33
post code area Others	100,448.78	0.02	14	0.04
Total	618,938,643.95	100.00	35,659	100.00





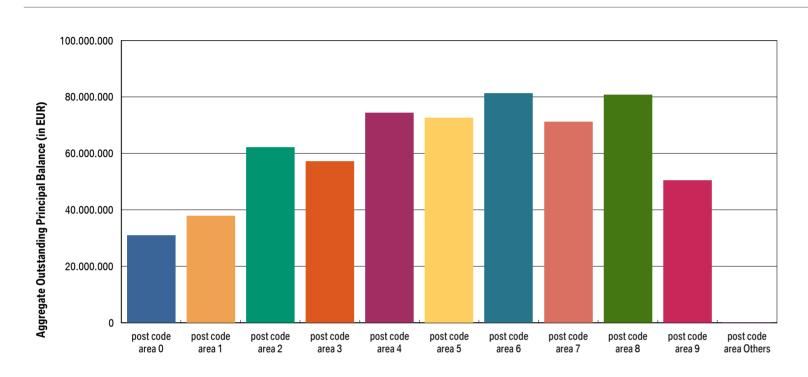




Reporting Date: May 08, 2024 Payment Date: May 21, 2024 Period No.: 14

Period No.: Monthly Period:

Monthly Period: Apr, 2024 Interest Period: Apr 22, 2024 to May 21, 2024













Reporting Date: May 08, 2024 Payment Date: May 21, 2024

Period No.: 14

Monthly Period: Apr, 2024 Interest Period: Apr 22, 2024 to May 21, 2024

= 29 days

# 17. Car Type & Customer Group

#### Initial Portfolio

Car Type	Aggregate Outstanding Principal Balance (in EUR)	Aggregate Outstanding Principal Balance (in % of total)	Number of Contracts	Number of Contracts (in % of total)
New	390,039,862.21	40.00	12,782	27.51
Used	585,059,888.62	60.00	33,680	72.49
Total	975,099,750.83	100.00	46,462	100.00

Customer Group	Aggregate Outstanding Principal Balance (in EUR)	Aggregate Outstanding Principal Balance (in % of total)	Number of Contracts	Number of Contracts (in % of total)
Commercial	292,529,904.57	30.00	9,300	20.02
Private Individual	682,569,846.26	70.00	37,162	79.98
Total	975,099,750.83	100.00	46,462	100.00

Car Type	Aggregate Outstanding Principal Balance (in EUR)	Aggregate Outstanding Principal Balance (in % of total)	Number of Contracts	Number of Contracts (in % of total)
New	250,677,145.11	40.50	9,649	27.06
Used	368,261,498.84	59.50	26,010	72.94
Total	618,938,643.95	100.00	35,659	100.00
0 1 0				
Customer Group	Aggregate Outstanding Principal Balance (in EUR)	Aggregate Outstanding Principal Balance (in % of total)	Number of Contracts	Number of Contracts (in % of total)
Customer Group  Commercial	Principal Balance	Principal Balance		(in % of total)
	Principal Balance (in EUR)	Principal Balance (in % of total)	of Contracts 7,116	(in % of total) 19.96









**Monthly Investor Report** 

Reporting Date: May 08, 2024 Payment Date: May 21, 2024

Period No.: 14

Monthly Period: Apr, 2024

Interest Period: Apr 22, 2024 to May 21, 2024

= 29 days

## 18. Fuel Type

Fuel Type	Aggregate Outstanding Principal Balance (in EUR)	Aggregate Outstanding Principal Balance (in % of total)	Number of Contracts	Number of Contracts (in % of total)
В	314,478,998.62	50.81	19,069	53.48
D	229,788,422.47	37.13	13,212	37.05
E	10,651,827.16	1.72	463	1.30
U	23,865,668.69	3.86	1,585	4.44
X	23,749,121.88	3.84	878	2.46
Υ	16,404,605.13	2.65	452	1.27
Total	618,938,643.95	100.00	35,659	100.00

B = Petrol; D = Diesel; E = Electric; G = LPG, H = Hydrogen; M = Methane; T = Ethanol; X = Hybrid-Petrol; Y = Hybrid-Diesel; Z= Hydrogen-Electric; U = Undefined.









**Monthly Investor Report** 

Reporting Date: May 08, 2024 Payment Date: May 21, 2024

Period No.: 14 Monthly Period:

Apr, 2024 Interest Period: Apr 22, 2024 to May 21, 2024

= 29 days

## 19. Delinquencies

#### Initial Portfolio

Days past due	Aggregate Outstanding Principal Balance (in EUR)	Aggregate Outstanding Principal Balance (in % of total)	Number of Contracts	Number of Contracts (in % of total)
1 - 30	0.00	0.00	0	0.00
31 - 60	0.00	0.00	0	0.00
61 - 90	0.00	0.00	0	0.00
91 - 120	0.00	0.00	0	0.00
> 120	0.00	0.00	0	0.00
Total	0.00	0.00	0	0.00

Days past due	Aggregate Outstanding Principal Balance (in EUR)	Aggregate Outstanding Principal Balance (in % of total)	Number of Contracts	Number of Contracts (in % of total)
1 - 30	8,137,657.91	1.31	371	1.04
31 - 60	1,817,972.70	0.29	64	0.18
61 - 90	854,457.95	0.14	32	0.09
91 - 120	330,972.93	0.05	10	0.03
> 120	588,600.43	0.10	25	0.07
Total	11,729,661.92	1.90	502	1.41









Reporting Date: May 08, 2024 Payment Date: May 21, 2024

Period No.: 14

Monthly Period: Apr, 2024

Interest Period: Apr 22, 2024 to May 21, 2024

= 29 days

## 20. Delinquencies Analysis

Monthly Period	Performing (in EUR)	31-60 days past due (in EUR)	61-90 days past due (in EUR)	91-120 days past due (in EUR)	>120 days past due (in EUR)
Mar - 23	949,796,023.32	0.00	0.00	0.00	0.00
Apr - 23	925,408,616.53	289,216.43	0.00	0.00	0.00
May - 23	899,304,697.66	321,221.32	267,008.55	0.00	0.00
June - 23	870,381,523.60	620,140.53	104,152.31	151,156.90	0.00
July - 23	843,903,456.53	544,660.15	237,724.39	96,885.08	51,079.13
Aug - 23	816,295,745.58	1,072,580.11	202,384.06	81,658.89	128,209.39
Sept - 23	790,704,866.31	951,698.13	487,940.41	122,105.11	75,178.38
Oct - 23	764,658,729.11	899,859.63	646,978.91	310,363.46	142,654.37
Nov - 23	739,082,992.23	458,269.18	490,598.68	368,500.50	293,331.83
Dec - 23	713,941,049.41	781,921.75	480,192.45	206,808.09	406,767.75
Jan - 24	688,598,272.20	1,083,360.75	457,327.04	292,189.12	387,418.57
Feb - 24	665,628,987.11	1,395,972.53	359,351.84	328,061.11	519,643.95
Mar - 24	641,545,039.19	1,582,228.41	480,419.03	174,766.73	574,805.15
Apr - 24	615,346,639.94	1,817,972.70	854,457.95	330,972.93	588,600.43









Reporting Date: May 08, 2024 Payment Date: May 21, 2024

Period No.: 14

Monthly Period: Apr, 2024 Interest Period: Apr 22, 20

Period: Apr 22, 2024 to May 21, 2024 = 29 days

## 21. Seasoning

Initial Portfolio

Group (in months)	Aggregate Outstanding Principal Balance (in EUR)	Aggregate Outstanding Principal Balance (in % of total)	Number of Contracts	Number of Contracts (in % of total)
<= 6	327,236,611.03	33.56	12,363	26.61
> 6 - <= 12	267,785,538.58	27.46	11,671	25.12
> 12 - <= 24	220,610,073.41	22.62	12,531	26.97
> 24 - <= 36	146,371,512.90	15.01	9,048	19.47
> 36 - <= 42	8,377,757.20	0.86	523	1.13
> 42 - <= 48	4,541,469.31	0.47	319	0.69
> 48 - <= 53	176,788.40	0.02	7	0.02
> 53	0.00	0.00	0	0.00
Total	975,099,750.83	100.00	46,462	100.00

WA Seasoning (in months): 12.72
Min (in months): 2.00
Max (in months): 49.00









**Monthly Investor Report** 

Reporting Date: May 08, 2024 Payment Date: May 21, 2024

Period No.: 14

Monthly Period: Apr, 2024 Interest Period: Apr 22, 2024 to May 21, 2024

= 29 days

## 21. Seasoning

Current Portfolio

Group (in months)	Aggregate Outstanding Principal Balance (in EUR)	Aggregate Outstanding Principal Balance (in % of total)	Number of Contracts	Number of Contracts (in % of total)
<= 6	0.00	0.00	0	0.00
> 6 - <= 12	0.00	0.00	0	0.00
> 12 - <= 24	378,131,858.30	61.09	18,293	51.30
> 24 - <= 36	164,479,498.18	26.57	11,266	31.59
> 36 - <= 42	37,221,771.08	6.01	2,767	7.76
> 42 - <= 48	30,258,014.74	4.89	2,436	6.83
> 48 - <= 53	6,101,371.32	0.99	617	1.73
> 53	2,746,130.33	0.44	280	0.79
Total	618,938,643.95	100.00	35,659	100.00

WA Seasoning (in months): 25.18
Min (in months): 16.00
Max (in months): 62.00









**Monthly Investor Report** 

Reporting Date: May 08, 2024 Payment Date: May 21, 2024

Period No.: 14

Monthly Period: Apr, 2024

Interest Period: Apr 22, 2024 to May 21, 2024

= 29 days

## 22. Remaining Term

#### Initial Portfolio

Group (in months)	Aggregate Outstanding Principal Balance (in EUR)	Aggregate Outstanding Principal Balance (in % of total)	Number of Contracts	Number of Contracts (in % of total)
<= 6	22,572,461.26	2.31	2,167	4.66
> 6 - <= 12	40,950,552.59	4.20	3,197	6.88
> 12 - <= 24	145,844,895.71	14.96	9,908	21.32
> 24 - <= 36	311,372,277.62	31.93	14,640	31.51
> 36 - <= 42	106,334,178.58	10.90	4,519	9.73
> 42 - <= 48	112,695,862.35	11.56	4,194	9.03
> 48 - <= 53	106,031,501.62	10.87	3,633	7.82
> 53	129,298,021.10	13.26	4,204	9.05
Total	975,099,750.83	100.00	46,462	100.00

WA Remaining Term (in months): 35.63
Min (in months): 3.00
Max (in months): 59.00









## **Monthly Investor Report**

Reporting Date: May 08, 2024 Payment Date: May 21, 2024

Period No.: 14

Monthly Period: Apr, 2024

Interest Period: Apr 22, 2024 to May 21, 2024

= 29 days

## 22. Remaining Term

Current Portfolio

Group (in months)	Aggregate Outstanding Principal Balance (in EUR)	Aggregate Outstanding Principal Balance (in % of total)	Number of Contracts	Number of Contracts (in % of total)
<= 6	45,201,737.83	7.30	6,773	18.99
> 6 - <= 12	58,973,168.56	9.53	4,312	12.09
> 12 - <= 24	202,833,481.69	32.77	11,527	32.33
> 24 - <= 36	162,090,989.30	26.19	7,359	20.64
> 36 - <= 42	108,377,859.16	17.51	4,189	11.75
> 42 - <= 48	41,461,407.41	6.70	1,499	4.20
> 48 - <= 53	0.00	0.00	0	0.00
> 53	0.00	0.00	0	0.00
Total	618,938,643.95	100.00	35,659	100.00

WA Remaining Term (in months): 24.81
Min (in months): 0.00
Max (in months): 45.00









Payment Date: Period No.:

Reporting Date:

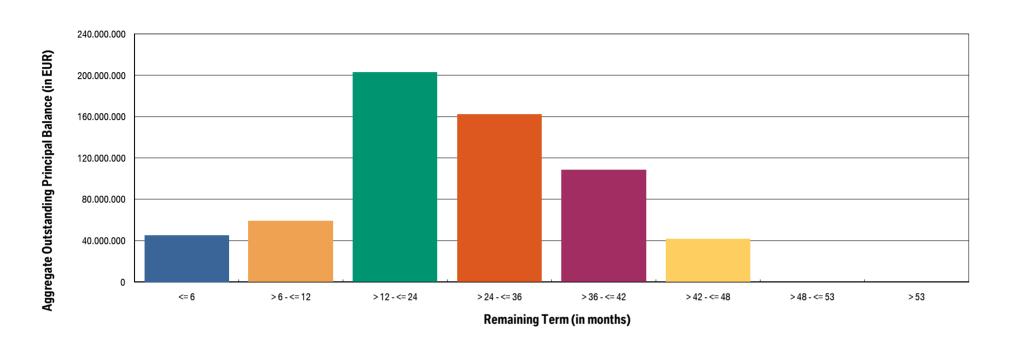
May 08, 2024 May 21, 2024

Monthly Period:

Apr, 2024

14

Interest Period: Apr 22, 2024 to May 21, 2024











### **Monthly Investor Report**

Reporting Date: May 08, 2024 Payment Date: May 21, 2024

Period No.: 14

Monthly Period: Apr, 2024

Interest Period: Apr 22, 2024 to May 21, 2024

= 29 days

### 23. Original Term

Initial Portfolio

Group (in months)	Aggregate Outstanding Principal Balance (in EUR)	Aggregate Outstanding Principal Balance (in % of total)	Number of Contracts	Number of Contracts (in % of total)
<= 6	0.00	0.00	0	0.00
> 6 - <= 12	197,631.56	0.02	76	0.16
> 12 - <= 24	30,228,738.48	3.10	3,048	6.56
> 24 - <= 36	319,144,423.81	32.73	17,068	36.74
> 36 - <= 42	7,361,853.82	0.75	491	1.06
> 42 - <= 48	198,113,105.25	20.32	9,186	19.77
> 48 - <= 53	3,640,946.34	0.37	224	0.48
> 53	416,413,051.57	42.70	16,369	35.23
Total	975,099,750.83	100.00	46,462	100.00

WA Original Term (in months): 48.35
Min (in months): 7.00
Max (in months): 102.00









### **Monthly Investor Report**

Reporting Date: May 08, 2024 Payment Date: May 21, 2024

Period No.: 14

Monthly Period: Apr, 2024

Interest Period: Apr 22, 2024 to May 21, 2024

= 29 days

#### 23. Original Term

Current Portfolio

Group (in months)	Aggregate Outstanding Principal Balance (in EUR)	Aggregate Outstanding Principal Balance (in % of total)	Number of Contracts	Number of Contracts (in % of total)
<= 6	0.00	0.00	0	0.00
> 6 - <= 12	0.00	0.00	0	0.00
> 12 - <= 24	9,120,373.46	1.47	1,562	4.38
> 24 - <= 36	170,502,907.47	27.55	11,487	32.21
> 36 - <= 42	3,943,525.08	0.64	348	0.98
> 42 - <= 48	132,573,360.34	21.42	7,749	21.73
> 48 - <= 53	2,433,598.02	0.39	189	0.53
> 53	300,364,879.58	48.53	14,324	40.17
Total	618,938,643.95	100.00	35,659	100.00

WA Original Term (in months): 50.10
Min (in months): 15.00
Max (in months): 102.00







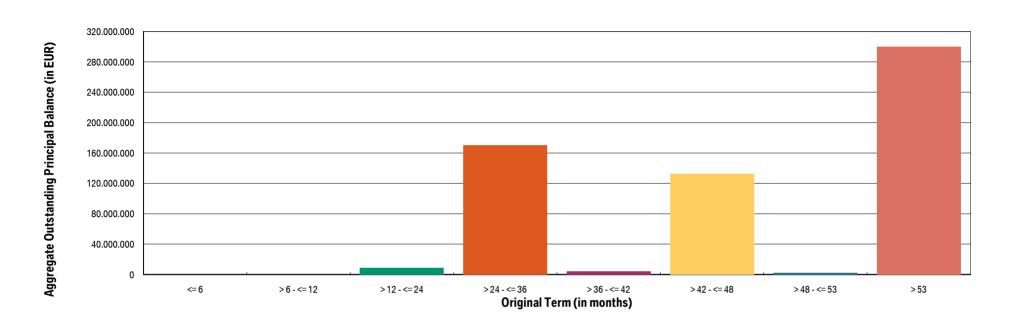


Reporting Date: May 08, 2024 Payment Date: May 21, 2024

Period No.: 14 Monthly Period: Apr, 2024

Interest Period: Apr 22, 2024 to May 21, 2024

= 29 days











**Monthly Investor Report** 

Reporting Date: May 08, 2024 Payment Date: May 21, 2024

Period No.: 14

Monthly Period: Apr, 2024 Interest Period: Apr 22, 2024 to May 21, 2024

= 29 days

### 24. Vehicle Class

Initial Portfolio

Group	Aggregate Outstanding Principal Balance (in EUR)	Aggregate Outstanding Principal Balance (in % of total)	Number of Contracts	Number of Contracts (in % of total)
BMW 1 Series	68,100,088.26	6.98	5,202	11.20
BMW 2 Series	80,131,283.87	8.22	4,147	8.93
BMW 3 Series	87,571,684.87	8.98	4,549	9.79
BMW 4 Series	61,001,528.73	6.26	2,142	4.61
BMW 5 Series	106,264,966.03	10.90	4,417	9.51
BMW 6 Series	7,861,291.27	0.81	287	0.62
BMW 7 Series	13,965,785.54	1.43	424	0.91
BMW 8 Series	12,692,023.29	1.30	174	0.37
BMW X1 Series	70,606,656.56	7.24	3,821	8.22
BMW X2 Series	21,808,922.51	2.24	951	2.05
BMW X3 Series	77,670,299.93	7.97	2,831	6.09
BMW X4 Series	27,731,815.34	2.84	901	1.94
BMW X5 Series	73,532,408.11	7.54	1,766	3.80
BMW X6 Series	26,148,002.73	2.68	571	1.23
BMW X7 Series	12,925,770.25	1.33	178	0.38
BMW Z Series	15,715,164.12	1.61	514	1.11
BMWi Series	7,834,612.91	0.80	320	0.69
MINI	122,586,846.39	12.57	7,672	16.51
Non BMW Group Models (incl. Motorcycles)	41,250,416.97	4.23	2,128	4.58
Other BMW Group (incl. Motorcycles)	39,700,183.15	4.07	3,467	7.46
Total	975,099,750.83	100.00	46,462	100.00









**Monthly Investor Report** 

Reporting Date: May 08, 2024 Payment Date: May 21, 2024

Period No.: 14

Monthly Period: Apr, 2024

Interest Period: Apr 22, 2024 to May 21, 2024

= 29 days

#### 24. Vehicle Class

Group	Aggregate Outstanding Principal Balance (in EUR)	Aggregate Outstanding Principal Balance (in % of total)	Number of Contracts	Number of Contracts (in % of total)
BMW 1 Series	42,171,483.19	6.81	3,926	11.01
BMW 2 Series	50,356,547.23	8.14	3,207	8.99
BMW 3 Series	55,328,186.16	8.94	3,463	9.71
BMW 4 Series	39,000,644.69	6.30	1,642	4.60
BMW 5 Series	67,943,429.00	10.98	3,502	9.82
BMW 6 Series	4,926,541.13	0.80	226	0.63
BMW 7 Series	8,560,452.16	1.38	313	0.88
BMW 8 Series	7,529,784.98	1.22	128	0.36
BMW X1 Series	46,051,293.74	7.44	3,005	8.43
BMW X2 Series	14,413,006.86	2.33	779	2.18
BMW X3 Series	51,351,509.70	8.30	2,236	6.27
BMW X4 Series	17,629,234.38	2.85	695	1.95
BMW X5 Series	48,165,758.12	7.78	1,378	3.86
BMW X6 Series	16,433,563.25	2.66	435	1.22
BMW X7 Series	7,690,098.53	1.24	132	0.37
BMW Z Series	9,754,133.42	1.58	375	1.05
BMWi Series	4,842,423.29	0.78	249	0.70
MINI	78,932,418.15	12.75	5,939	16.65
Non BMW Group Models (incl. Motorcycles)	25,820,323.21	4.17	1,626	4.56
Other BMW Group (incl. Motorcycles)	22,037,812.76	3.56	2,403	6.74
Total	618,938,643.95	100.00	35,659	100.00









Reporting Date: May 08, 2024 Payment Date: May 21, 2024

Period No.: 14

Monthly Period: Apr, 2024

Interest Period: Apr 22, 2024 to May 21, 2024

= 29 days

### 25. Payment Type

#### Initial Portfolio:

Group	Aggregate Outstanding Principal Balance (in EUR)	Aggregate Outstanding Principal Balance (in % of total)	Number of Contracts	Number of Contracts (in % of total)
Direct debit	973,586,738.42	99.84	46,391	99.85
Self payment	1,513,012.41	0.16	71	0.15
Total	975,099,750.83	100.00	46,462	100.00

Group	Aggregate Outstanding Principal Balance (in EUR)	Aggregate Outstanding Principal Balance (in % of total)	Number of Contracts	Number of Contracts (in % of total)
Direct debit	614,142,105.86	99.23	35,441	99.39
Self payment	4,796,538.09	0.77	218	0.61
Total	618,938,643.95	100.00	35,659	100.00









**Monthly Investor Report** 

Reporting Date: May 08, 2024 Payment Date: May 21, 2024

Period No.: 14

Monthly Period: Apr, 2024 Interest Period: Apr 22, 2024 to May 21, 2024

= 29 days

### 26. Interest Rates

		Weighted Average Nominal Interest Rate (in %)
Aggregate Outstanding Principal Balance (Initial)	975,099,750.83	3.82
Aggregate Outstanding Principal Balance	618,938,643.95	3.85









**Monthly Investor Report** 

Reporting Date: May 08, 2024 Payment Date: May 21, 2024

Period No.: 14 Monthly Period:

Apr, 2024 Interest Period: Apr 22, 2024 to May 21, 2024

= 29 days

### 27. Credit Type

#### Initial Portfolio

Credit Type	Aggregate Outstanding Principal Balance (in EUR)	Aggregate Outstanding Principal Balance (in % of total)	Number of Contracts	Number of Contracts (in % of total)
Balloon	961,814,765.57	98.64	44,739	96.29
Equal Instalment Loan	13,284,985.26	1.36	1,723	3.71
Total	975,099,750.83	100.00	46,462	100.00

Credit Type	Aggregate Outstanding Principal Balance (in EUR)	Aggregate Outstanding Principal Balance (in % of total)	Number of Contracts	Number of Contracts (in % of total)
Balloon	613,027,540.84	99.04	34,456	96.63
Equal Instalment Loan	5,911,103.11	0.96	1,203	3.37
Total	618,938,643.95	100.00	35,659	100.00









Reporting Date: May 08, 2024 Payment Date: May 21, 2024

Period No.: 14

Monthly Period: Apr, 2024

Interest Period: Apr 22, 2024 to May 21, 2024

= 29 days

### 28. Contracts per Customer

#### Initial Portfolio

Group	Aggregate Outstanding Principal Balance (in EUR)	Aggregate Outstanding Principal Balance (in % of total)	Number of Contracts	Number of Contracts (in % of total)
1	931,116,557.37	95.49	44,997	96.85
2 - 4	38,110,887.21	3.91	1,273	2.74
5 - 7	2,440,020.75	0.25	70	0.15
8 - 10	979,368.69	0.10	26	0.06
>10	2,452,916.81	0.25	96	0.21
Total	975,099,750.83	100.00	46,462	100.00

Group	Aggregate Outstanding Principal Balance (in EUR)	Aggregate Outstanding Principal Balance (in % of total)	Number of Contracts	Number of Contracts (in % of total)
1	598,579,792.49	96.71	34,820	97.65
2 - 4	18,310,616.57	2.96	743	2.08
5 - 7	1,158,514.57	0.19	46	0.13
8 - 10	665,121.52	0.11	26	0.07
> 10	224,598.80	0.04	24	0.07
Total	618,938,643.95	100.00	35,659	100.00







Reporting Date: May 08, 2024 Payment Date: May 21, 2024

Period No.: 14 Monthly Period: Apr, 2024

Interest Period: Apr 22, 2024 to May 21, 2024

= 29 days

#### 29. Amortisation

Initial Portfolio

Initial Portfolio	
Period	Principal Balance (in EUR)
	975,099,750.83
1	962,245,877.65
2	949,351,254.35
3	932,366,208.15
4	914,821,567.27
5	897,230,890.89
6	878,446,016.84
7	860,381,566.82
8	842,796,409.62
9	825,270,555.60
10	807,419,764.99
11	789,688,110.98
12	773,278,354.71
13	755,815,331.25
14	737,019,884.09
15	718,348,058.65
16	699,304,152.57
17	679,758,987.39
18	661,174,916.37
19	642,384,045.76
20	622,755,108.40
21	603,879,008.11
22	584,312,549.83
23	566,731,153.36
24	551,079,760.53
25	529,771,190.31
26	507,656,838.99
27	484,098,048.53
28	460,413,126.21
29	435,522,121.08
30	411,652,588.19

Period	Principal Balance in EUR	Reduction in EUR
	618,938,643.95	
1	600,494,854.05	18,443,789.90
2	585,228,027.36	15,266,826.69
3	569,514,193.49	15,713,833.87
4	554,230,097.81	15,284,095.68
5	539,332,435.38	14,897,662.43
6	523,159,185.42	16,173,249.96
7	507,639,480.21	15,519,705.21
8	491,686,402.12	15,953,078.09
9	477,043,012.01	14,643,390.11
10	464,048,257.78	12,994,754.23
11	446,400,111.21	17,648,146.57
12	428,226,262.29	18,173,848.92
13	408,555,437.96	19,670,824.33
14	388,940,696.65	19,614,741.31
15	368,154,014.14	20,786,682.51
16	348,279,537.75	19,874,476.39
17	328,162,415.24	20,117,122.51
18	306,981,133.79	21,181,281.45
19	283,810,111.68	23,171,022.11
20	258,415,171.82	25,394,939.86
21	248,593,919.02	9,821,252.80
22	240,095,556.72	8,498,362.30
23	230,739,420.83	9,356,135.89
24	219,359,895.45	11,379,525.38
25	207,609,959.76	11,749,935.69
26	195,130,076.49	12,479,883.27
27	182,350,056.57	12,780,019.92
28	170,215,110.56	12,134,946.01
29	158,433,249.35	11,781,861.21
30	145,626,659.38	12,806,589.97









Reporting Date: May 08, 2024 Payment Date: May 21, 2024

Period No.: 14

Monthly Period: Apr, 2024 Interest Period: Apr 22, 2024 to May 21, 2024

= 29 days

#### 29. Amortisation

Initial Portfolio

Initial Portfolio	
Period	Principal Balance (in EUR)
31	387,872,300.86
32	362,602,628.78
33	335,197,679.56
34	304,078,904.50
35	292,399,935.12
36	282,545,704.77
37	270,956,471.74
38	257,596,513.79
39	243,566,841.95
40	228,917,489.70
41	214,102,462.18
42	200,001,463.54
43	186,219,118.39
44	170,955,838.48
45	157,004,491.14
46	138,801,470.83
47	131,879,608.31
48	124,434,546.15
49	114,823,707.08
50	103,356,810.98
51	91,007,194.08
52	78,283,363.29
53	63,337,775.74
54	51,264,306.22
55	39,207,412.28
56	26,334,666.39
57	14,108,488.70
58	354.46
59	0.00

Period	Principal Balance in EUR	Reduction in EUR
31	133,602,648.77	12,024,010.61
32	117,971,191.05	15,631,457.72
33	112,109,418.27	5,861,772.78
34	105,796,953.26	6,312,465.01
35	97,683,205.37	8,113,747.89
36	87,964,844.35	9,718,361.02
37	77,324,280.73	10,640,563.62
38	66,591,478.35	10,732,802.38
39	53,521,434.19	13,070,044.16
40	43,185,974.28	10,335,459.91
41	33,079,014.53	10,106,959.75
42	21,984,002.89	11,095,011.64
43	11,429,047.98	10,554,954.91
44	173.86	11,428,874.12
45	0.00	173.86
46	0.00	0.00
47	0.00	0.00
48	0.00	0.00
49	0.00	0.00
50	0.00	0.00
51	0.00	0.00
52	0.00	0.00
53	0.00	0.00
54	0.00	0.00
55	0.00	0.00
56	0.00	0.00
57	0.00	0.00
58	0.00	0.00
59	0.00	0.00









### 30. Priority of Payments

#### All values in EUR

Available Distribution Amount	+	37,449,335.04
Taxes	-	0.00
Trustee Payment	-	0.00
Senior Expenses	-	394.65
Swap Net Payment	-	0.00
Class A Interest	-	1,937,700.00
Cash Reserve	-	9,751,000.00
Class A Principal	-	25,760,240.39
Class B Interest	-	0.00
Class B Principal	-	0.00
Swap Termination Event	-	0.00
Subordinated Loan Interest	-	0.00
Subordinated Loan Principal	-	0.00
Seller	-	0.00

Reporting Date: May 08, 2024 Payment Date: May 21, 2024

Period No.: 14

Monthly Period: Apr, 2024

Interest Period: Apr 22, 2024 to May 21, 2024

= 29 days









**Monthly Investor Report** 

Reporting Date: May 08, 2024 Payment Date: May 21, 2024

Period No.: 14

Monthly Period: Apr, 2024

Interest Period: Apr 22, 2024 to May 21, 2024

= 29 days

#### 31. Transaction Costs

Cost Category (in EUR)	Class A	Class B	Subordinated Loan	Total
Senior Expenses				394.65
Interest accrued for the Period	1,937,700.00	181,494.17	45,990.86	2,165,185.03
Interest payments for the Period	1,937,700.00	0.00	0.00	1,937,700.00
Cumulative Interest Payments	34,036,380.00	0.00	0.00	34,036,380.00
Unpaid Interest for the Period	0.00	181,494.17	45,990.86	227,485.03
Cumulative Unpaid Interest	0.00	2,678,576.68	644,945.49	3,323,522.17









Reporting Date: May 08, 2024 Payment Date: May 21, 2024

Period No.: 14

Monthly Period: Apr, 2024

Interest Period: Apr 22, 2024 to May 21, 2024

= 29 days

### 32. Ratings

	Fitch	S&P	Moodys	DBRS
Notes - current ratings				
Class A	AAA	N/A	N/A	AAA
Class B	N/A	N/A	N/A	N/A

			Fitch	S&P	Moodys	DBRS	Trigger Breached
Transaction Parties -	current ratings						
	BMW AG	long term	N/A	Α	A2	N/A	no
		short term	N/A	A-1	P-1	N/A	no
Issuer Account Bank:	The Bank of New York Mellon	long term	AA	N/A	N/A	N/A	no
		short term	F1+	N/A	N/A	N/A	no
Swap Provider:	Skandinaviska Enskilda Banken AB	long term	AA-	N/A	N/A	Α	no
		short term	F1+	N/A	N/A	N/A	no

			Fitch	S&P	Moodys	DBRS
<b>Transaction Parties -</b>	required ratings					
	BMW AG	long term	BBB	N/A	N/A	BBB low
		short term	F2	N/A	N/A	N/A
Issuer Account Bank:	The Bank of New York Mellon	long term	Α	N/A	N/A	Α
		short term	F1	N/A	N/A	N/A
Swap Provider:	Skandinaviska Enskilda Banken AB	long term	Α	N/A	N/A	Α
		short term	F1	N/A	N/A	N/A









### 33. Swap Counterparty Data

Swap Counterparty Data	
Swap counterparty provider	Skandinaviska Enskilda Banken AB (publ)
Swap termination event	No

Swap Data	
Swap type	Fixed floating interest rate swap
Notional amount (in EUR)	563,999,986.63
Fixed rate (in %)	3.0700
Floating rate (Euribor in %)	3.8550
Net swap payments (in EUR) (- from SPV / + to SPV)	308,554.99

Reporting Date: May 08, 2024 Payment Date: May 21, 2024

Period No.: 14 Monthly Period:

Apr, 2024 Interest Period: Apr 22, 2024 to May 21, 2024

= 29 days