

Monthly Investor Report - May 2024









#### **Monthly Investor Report**

#### **Index**

- 1. Contact Information
- 2. Reporting Contact Details
- 3. Counterparty History
- 4. Overview Dates
- 5. Deal Level Tests & Triggers
- 6. Portfolio Information
- 7. Replenishment Fund / Reserves
- 8. Performance Data
- 9. Defaulted Amount & Recovery Amount
- 9.a Defaulted Amount & Recovery Amount Lease Level Data
- 9.b Defaulted Amount & Recovery Amount Lease Level Data (Out of Deal)
- 10. Outstanding Notes Balance
- 11. Initial Aggregate Lease Balance
- 11.a Initial Aggregate Lease Balance (Graph)
- 12. Aggregate Lease Balance
- 12.a Aggregate Lease Balance (Graph)
- 13. Borrower Concentration
- 14. Geographical Distribution
- 14.a Geographical Distribution (Graph)
- 15. Object Type
- 16. Fuel Type
- 17. Delinguencies
- 17.a Delinguency Analysis
- 18. Seasoning
- 18.a Seasoning (Graph)
- 19. Remaining Term
- 19.a Remaining Term (Graph)
- 20. Original Term
- 20.a Original Term (Graph)
- 21. Vehicle Class
- 22. Payment Type
- 23. Contracts per Customer
- 24. Replenishment Conditions
- 25. Amortisation
- 26. Priority of Payments
- 27. Transaction Costs
- 28. Ratings
- 29. Swap Information

Reporting Date: June 11, 2024 Payment Date: June 20, 2024

Period No.:

Monthly Period: May, 2024

Interest Period: May 21, 2024 to June 20, 2024

= 30 days









### **Monthly Investor Report**

## 1. Contact Information

Issuer: Bavarian Sky S.A.

Acting in respect of its Compartment German Auto Leases 8

287-289 route d'Arlon L-1150 Luxembourg

Grand Duchy of Luxembourg

Attn.: The Directors

LU-BavarianSky@intertrustgroup.com

+352 26 56 31 71

Corporate Administrator: Intertrust (Luxembourg) S.àr.l.

28 Boulevard F.W. Raiffeisen

L-2411 Luxembourg

Luxembourg

Attn.: BUO - Capital Markets

LU-BavarianSky@intertrustgroup.com

+352 26 44 91

Originator/Servicer: BMW Bank GmbH

Lilienthalallee 26 80939 Munich Germany

Attn.: ABS Servicing Team abs.bmwgroup@bmw.de

Calculation Agent: The Bank of New York Mellon

160 Queen Victoria Street

EC4V 4LA London United Kingdom

Attn.: BNYM Structured Finance Team 8

BNYM.Structured.Finance.Team.8@bnymellon.com

Reporting Date: June 11, 2024 Payment Date: June 20, 2024

Period No.:

Monthly Period: May, 2024

Interest Period: May 21, 2024 to June 20, 2024

= 30 days









### **Monthly Investor Report**

### 1. Contact Information

Paying Agent: The Bank of New York Mellon

160 Queen Victoria Street

EC4V 4LA London United Kingdom

Attn.: BNYM Structured Finance Team 8

BNYM.Structured.Finance.Team.8@bnymellon.com

Reporting Date:

Payment Date:

Interest Period:

Period No.: Monthly Period: June 11, 2024

June 20, 2024

May 21, 2024 to June 20, 2024

May, 2024

= 30 days

Issuer Account Bank: The Bank of New York Mellon

Friedrich-Ebert-Anlage 49, Messeturm

60327 Frankfurt am Main

Germany

Attn.: BNYM Structured Finance Team 8

BNYM.Structured.Finance.Team.8@bnymellon.com

Trustee: BNY MELLON CORPORATE TRUSTEE SERVICES LIMITED

160 Queen Victoria Street

EC4V 4AL London United Kingdom

Attn.: BNYM Structured Finance Team 8

BNYM.Structured.Finance.Team.8@bnymellon.com

Data Trustee: The Bank of New York Mellon

Friedrich-Ebert-Anlage 49, Messeturm

60327 Frankfurt am Main

Germany

Attn.: BNYM Structured Finance Team 8

BNYM.Structured.Finance.Team.8@bnymellon.com









### **Monthly Investor Report**

1. Contact Information

**Swap Counterparty:** 

Skandinaviska Enskilda Banken AB (publ)

Kungsträdgårdsgatan 8 SE-106 40 Stockholm Sweden

docunit@seb.se

Reporting Date: June 11, 2024

Payment Date: June 20, 2024

Period No.:

Monthly Period: May, 2024 Interest Period: May 21, 2024 to June 20, 2024

= 30 days









2. Reporting Contact Details

**Contact for Investor Reporting:** 

**BMW Bank GmbH** 

Lilienthalallee 26 80939 Munich Germany

Attn.: BMW Bank - ABS Servicing Team

abs.bmwgroup@bmw.de +49-89-382-42480/-53070 Reporting Date: June 11, 2024 Payment Date: June 20, 2024

Period No.:

Monthly Period: May, 2024

Interest Period: May 21, 2024 to June 20, 2024 = 30 days

Page 6









## 3. Counterparty History

Replacement Party to be added if applicable

Reporting Date: June 11, 2024 Payment Date: June 20, 2024

Period No.:

Monthly Period: May, 2024

May 21, 2024 to June 20, 2024 Interest Period:

= 30 days









Reporting Date: June 11, 2024 Payment Date: June 20, 2024

Period No.:

Monthly Period: May, 2024

Interest Period: May 21, 2024 to June 20, 2024

= 30 days

#### 4. Overview Dates

Initial Cut-Off Date:	Oct 31, 2023	Revolving Period End Date (including):	Nov 20, 2024
Issue Date:	Nov 20, 2023	Legal Maturity Date:	Nov 20, 2031
Reporting Date:	June 11, 2024		
Investor Reporting Date:	June 18, 2024		
Interest Determination Date:	May 16, 2024		
Reporting Frequency:	monthly		
Monthly Period No.:	7	(since Issue Date)	
Payment Date:	June 20, 2024		
Next Payment Date:	July 22, 2024		
Monthly Period:	May 01, 2024	<b>until</b> May 31, 2024	









## **Monthly Investor Report**

Reporting Date: June 11, 2024

Payment Date: June 20, 2024

Period No.:

Monthly Period: May, 2024

Interest Period: May 21, 2024 to June 20, 2024

= 30 days

### 5. Deal Level Tests & Triggers

"Early Amo	rtization Event" means the occurrence of any of the following events during the Revolving Period:	Trigger Value	Actual Value	Trigger Breached
(i)	as at any Cut-Off Date, the Cumulative Gross Loss Ratio exceeds 1.00% for any Payment Date;	1.00%	0.04%	no
(ii)	as at any Payment Date, the 3 Month Rolling Average Delinquency Percentage exceeds 1.5%;	1.50%	0.29%	no
(iii)	if after application of the Available Distribution Amount in accordance with the Pre-Enforcement Priority of Payments, the Excess Collection Amount paid to the Replenishment Ledger under item seventh of the Pre-Enforcement Priority of Payments on any Payment Date (when aggregated with any Additional Purchase Price paid on such Payment Date) would be lower than the Replenishment Available Amount; on two consecutive Cut-Off Dates, the amount standing to the credit of the Replenishment Ledger exceeds 10% of the Initial Aggregate Discounted Outstanding Lease Balance;	yes 10.00%	no 0.00%	no
(v)	the occurrence of an Issuer Event of Default; or	yes	no	no
(vi)	the occurrence of a Servicer Termination Event.	yes	no	no









**Monthly Investor Report** 

Reporting Date: June 11, 2024 Payment Date: June 20, 2024

Period No.:

Monthly Period: May, 2024

Interest Period: May 21, 2024 to June 20, 2024

= 30 days

#### **6. Portfolio Information**

current period prior period

		h h
Outstanding receivables (in EUR)	Aggregate Discounted Lease Balance	Aggregate Discounted Lease Balance
Beginning of period	863,899,950.52	863,899,985.34
Scheduled Principal payments	38,843,987.56	38,162,471.58
Repurchases* principal Repurchases* number of contracts	2,530,000.19 938	3,186,580.81 1,203
Total principal collections	41,373,987.75	41,349,052.39
Total interest collections	4,994,581.38	4,993,167.35
Inpaid Interest	20,454.30	19,999.50
Defaulted Amounts	282,806.68	45,588.54
Recoveries	0.00	4,247.57
Additional Lease Receivables amount	41,636,357.56	41,374,606.61
End of Period	863,899,967.95	863,899,950.52
Current repurchase rate (annualised)	3.46%	4.34%

Repurchases include all contracts repurchased due to early terminations or financial changes









### 7. Replenishment Fund / Reserves

Replenishment Fund	in EUR
Outstanding replenishment fund beginning of period	49.48
Interest on replenishment fund - previous period	0.00
Additional Lease Receivables	41,636,357.56
Outstanding replenishment fund end of period	32.05

Cash Reserve	in %	in EUR
Outstanding cash reserve beginning of period		9,502,900.00
Interest on cash reserve - previous period		0.00
Required cash reserve		9,502,900.00
Outstanding cash reserve end of period		9,502,900.00

Reporting Date: June 11, 2024 Payment Date: June 20, 2024

Period No.:

Monthly Period: May, 2024

Interest Period: May 21, 2024 to June 20, 2024

= 30 days









Reporting Date: June 11, 2024 Payment Date: June 20, 2024

Period No.:

Monthly Period: May, 2024

Interest Period: May 21, 2024 to June 20, 2024

= 30 days

#### 7. Replenishment Fund / Reserves (Cont')

Additional Reserves Triggers*											
Reserves	Current ratio	Trigger		Required Rating BMW AG							
				Fitch	S&P	Moody's	DBRS				
Commingling Reserve	N/A	N/A	Long Term Short Term	BBB F2	N/A N/A	Baa1 P-2	BBB low N/A	no			
Servicing Reserve	N/A	N/A	Long Term	BBB	N/A	Baa1	BBB low	no			

Additional Reserves	in EUR
Outstanding Commingling Reserve end of period	0.00
Outstanding Servicing Reserve end of period	0.00

<sup>\*</sup> Breach of this trigger in conjunction with any other event as set out in the Servicing Agreement and/or the Lease Receivables Purchase Agreement will oblige BMW Bank GmbH to post additional cash collateral or change the sweep frequency (from the collections account to the issuer account) from monthly to daily.









### **Monthly Investor Report**

Reporting Date: June 11, 2024 Payment Date: June 20, 2024

Period No.:

Monthly Period: May, 2024

Interest Period: May 21, 2024 to June 20, 2024

= 30 days

#### 8. Performance Data

#### Aggregate outstanding notes balance

 Beginning of period in EUR
 863,900,000.00

 End of period in EUR
 863,900,000.00

Ratios	in EUR	in %
31- 60 days past due		
31- 60 days past due period before previous period	815,650.64	0.09
31- 60 days past due previous period	721,508.53	0.08
31- 60 days past due current period	632,530.34	0.07
61- 90 days past due		
61- 90 days past due period before previous period	514,514.27	0.06
61- 90 days past due previous period	531,881.72	0.06
61-90 days past due current period	485,524.83	0.06

65 42 632,530.34 485,524.83	
632,530.34	
•	
485,524.83	
282,806.68	
348,785.39	
0.00	
4,247.57	
	0.00









Reporting Date: June 11, 2024 Payment Date: June 20, 2024

Davied No.

Period No.:

Monthly Period: May, 2024 Interest Period: May 21, 2024 to June 20, 2024

= 30 days

### 9. Defaulted Amount & Recovery Amount

Collection Period		Number of Defaulted Agreements in Collection Period	Defaulted Amount in Collection Period	Aggregate Defaulted Amount Since Initial Cut-Off Date	Number of Tolerance Write-Off's*	Tolerance Write-Off Amount*	Aggregate Tolerance Write-Off Amount Since Initial Cut-Off Date *	Purchased Amount of New Receiveables	Aggregate Amount of Purchased Receivables	Cum. Default Ratio (in % of Aggr. Amount of Purch. Rec.)	Recovery	Recovery Total	Recovery Total (in % of Aggr. Defaulted Amount)
Oct - 23	1	0	n/a	n/a	n/a	n/a	n/a	863,899,907.09	863,899,907.09	n/a	n/a	n/a	n/a
Nov - 23	2	0	0.00	0.00	0	0.00	0.00	25,083,927.35	888,983,834.44	0.00%	0.00	0.00	0.00%
Dec - 23	3	0	0.00	0.00	0	0.00	0.00	26,205,763.97	915,189,598.41	0.00%	0.00	0.00	0.00%
Jan - 24	4	0	0.00	0.00	0	0.00	0.00	63,155,059.17	978,344,657.58	0.00%	0.00	0.00	0.00%
Feb - 24	5	26	764.16	764.16	24	141.93	141.93	40,624,438.35	1,018,969,095.93	0.00%	0.00	0.00	0.00%
Mar - 24	6	21	19,626.01	20,390.17	15	0.15	142.08	41,022,904.82	1,059,992,000.75	0.00%	0.00	0.00	0.00%
Apr - 24	7	60	45,588.54	65,978.71	16	0.16	142.24	41,374,606.61	1,101,366,607.36	0.01%	4,247.57	4,247.57	6.44%
May - 24	8	38	282,806.68	348,785.39	7	0.07	142.31	41,636,357.56	1,143,002,964.92	0.03%	0.00	4,247.57	1.22%

<sup>\*</sup> tolerance write-off amount <=10 EUR









Reporting Date: June 11, 2024 Payment Date: June 20, 2024

Period No.: 7

Monthly Period: May, 2024

Interest Period: May 21, 2024 to June 20, 2024

= 30 days

#### 9a. Defaulted Amount & Recovery Amount - Lease Level Data\*

	Month / Year of Default	Month / Year of Lease Origination	Discounted Lease Balance (Initial)	Discounted Lease Balance at Default **	Recovery (Current Period)	Recovery Total	Discounted Lease Balance End of Period	Net Loss in %	Vehicle Type (New / Used)	Vehicle Class	Customer Type	Out of Deal (Month / Year)
1	Mar - 24	Mar - 23	17,977.66	16,870.14	0.00	4,247.57	12,622.57	70.21%	New	1 Series	Private Individual	
2	Apr - 24	Oct - 21	4,370.10	4,463.51	0.00	0.00	4,463.51	102.14%	New	X2 Series	Commercial	
3	Apr - 24	Sept - 22	1,044.95	959.45	0.00	0.00	959.45	91.82%	New	Group Others	Private Individual	
4	Apr - 24	July - 23	30,528.06	31,336.89	0.00	0.00	31,336.89	102.65%	New	X5 Series	Commercial	
5	May - 24	July - 21	8,332.02	6,475.63	0.00	0.00	6,475.63	77.72%	New	7 Series	Commercial	
6	May - 24	July - 21	3,897.17	3,032.75	0.00	0.00	3,032.75	77.82%	New	3 Series	Commercial	
7	May - 24	Oct - 21	15,618.79	14,591.33	0.00	0.00	14,591.33	93.42%	New	X6 Series	Private Individual	
8	May - 24	Dec - 21	15,987.06	15,175.13	0.00	0.00	15,175.13	94.92%	New	iX	Commercial	
9	May - 24	May - 22	15,498.76	14,135.50	0.00	0.00	14,135.50	91.20%	New	X5 Series	Commercial	
10	May - 24	May - 22	10,160.01	8,722.70	0.00	0.00	8,722.70	85.85%	New	3 Series	Commercial	
11	May - 24	June - 22	11,736.56	11,417.42	0.00	0.00	11,417.42	97.28%	New	5 Series	Commercial	
12	May - 24	June - 22	12,216.33	11,890.50	0.00	0.00	11,890.50	97.33%	New	X3 Series	Commercial	
13	May - 24	June - 22	31,342.16	30,147.16	0.00	0.00	30,147.16	96.19%	New	4 Series	Commercial	
14	May - 24	July - 22	26,583.57	24,546.21	0.00	0.00	24,546.21	92.34%	New	4 Series	Commercial	
15	May - 24	Aug - 22	17,926.94	16,628.82	0.00	0.00	16,628.82	92.76%	New	3 Series	Commercial	
16	May - 24	Aug - 22	7,967.25	7,786.12	0.00	0.00	7,786.12	97.73%	New	i3 Series	Commercial	
17	May - 24	Sept - 22	28,915.66	30,753.69	0.00	0.00	30,753.69	106.36%	New	X3 Series	Commercial	
18	May - 24	Sept - 22	10,908.80	10,708.50	0.00	0.00	10,708.50	98.16%	New	3 Series	Commercial	
19	May - 24	Sept - 22	8,402.37	8,225.96	0.00	0.00	8,225.96	97.90%	New	i3 Series	Commercial	
20	May - 24	Oct - 22	3,895.84	3,618.43	0.00	0.00	3,618.43	92.88%	New	2 Series	Commercial	
21	May - 24	Dec - 22	10,537.61	10,558.88	0.00	0.00	10,558.88	100.20%	New	2 Series	Commercial	
22	May - 24	Dec - 22	13,381.73	12,656.90	0.00	0.00	12,656.90	94.58%	New	3 Series	Commercial	
23	May - 24	Dec - 22	17,019.50	16,082.63	0.00	0.00	16,082.63	94.50%	New	3 Series	Commercial	
24	May - 24	Jan - 23	19,184.83	17,865.09	0.00	0.00	17,865.09	93.12%	New	X1 Series	Commercial	

<sup>\*</sup>Applicable only if leases have defaulted. Does not include defaulted amounts less than 10 EUR.

<sup>\*\*</sup>This amount mostly includes proceeds from vehicle sale.









### **Monthly Investor Report**

Reporting Date: June 11, 2024 Payment Date: June 20, 2024

Period No.:

Monthly Period: May, 2024

Interest Period: May 21, 2024 to June 20, 2024

= 30 days

#### 9b. Defaulted Amount & Recovery Amount - Lease Level Data\* (Out of Deal)

	Month / Year of Default	Month / Year of Lease Origination	Discounted Lease Balance (Initial)	Discounted Lease Balance at Default **	Recovery (Current Period)	Recovery Total	Discounted Lease Balance End of Period	Net Loss in %	Vehicle Type (New / Used)	Vehicle Class	Customer Type	Out of Deal (Month / Year)
49	May - 24	Apr - 21	3,608.70	1,368.39	0.00	0.00	1,368.39	37.92%	New	X5 Series	Commercial	May - 24
52	May - 24	Apr - 21	1,325.84	107.13	0.00	0.00	107.13	8.08%	New	4 Series	Commercial	May - 24
53	May - 24	Apr - 21	2,091.67	144.75	0.00	0.00	144.75	6.92%	New	X2 Series	Commercial	May - 24

<sup>\*</sup> Applicable only if leases have defaulted. Does not include defaulted amounts less than 10 EUR.

<sup>\*\*</sup> This amount mostly includes proceeds from vehicle sale.

<sup>\*\*\*</sup> Only contracts of the current reporting period and the previous period are displayed.









### **Monthly Investor Report**

Reporting Date: June 11, 2024 Payment Date: June 20, 2024

Period No.: 7

Monthly Period: May, 2024

Interest Period: May 21, 2024 to June 20, 2024

= 30 days

### 10. Outstanding Notes Balance

1. Note Balance	All Notes	Class A		Class B
Initial Note Information				
ISIN code		XS27016589	937	XS2701659158
Currency		EUR		EUR
Legal final maturity		Nov 2031		Nov 2031
Rating (Fitch   Moody's   S&P   DBRS)		AAA I Aaa I N/A	IAAA	N/A   N/A   N/A   N/A
Initial notes aggregate principal outstanding balance	863,900,000.00	800,000,000		63,900,000.00
Nominal amount per note (in EUR)		100,000.0	00	100,000.00
Initial number of notes per class (in EUR)		8,000		639
Current Note Information				
Notes aggregate principal outstanding balance - BoP (in EUR)	863,900,000.00	800,000,000	0.00	63,900,000.00
Available distribution amount (in EUR)	56,124,233.10			
Additional purchase price	41,636,357.56			
Redemption per class (in EUR)		0.00		0.00
Redemption per note (in EUR)		0.00		0.00
Notes aggregate principal outstanding balance - EoP (in EUR)	863,900,000.00	800,000,000	0.00	63,900,000.00
Current pool factor		1.00		1.00
2. Payments to Investor per Note		Class A		Class B
Interest Type		Floating Ra	te	Fixed Rate
Reference Rate		1M_EURIB		NONE
Actual Interest Rate		3.817%		NONE
Spread		0.450%		0.00%
Coupon		4.267%		3.00%
Day count fraction		Actual/36	0	Actual/360
Interest days		30 days	-	30 days
Principal outstanding per note in EUR - BoP		100,000.00		100,000.00
Principal repayment per note in EUR		0.00		0.00
Principal outstanding per note in EUR - EoP Interest payment per Note in EUR		100,000.00 355.58		100,000.00 250.00
	Initial Period		Commant Davis d	
3.Credit Enhancement		Initial CE	Current Period	Current CE
Class A Class B	800,000,000.00	8.50%	800,000,000.00	8.50%
	63,900,000.00	1.10%	63,900,000.00	1.10%
Cash Reserve (+ Overcollateralisation)	9,502,900.00	-	9,502,900.00	-

BMW Bank GmbH complies with the retention requirement of a material net economic interest in accordance with article 6 of the Securitisation Regulation. A minimum of 5.0% of the net economic interest will be retained on an ongoing basis in form of retention of the Class B Notes and Subordinated Loan.









Reporting Date: June 11, 2024 Payment Date: June 20, 2024

Period No.:

Monthly Period: May, 2024

Interest Period: May 21, 2024 to June 20, 2024

= 30 days

#### 10. Outstanding Notes Balance (Cont')

### **Clean-up Call Option**

If the current aggregate discounted outstanding lease balance is less than 10.00% of the initial aggregate discounted outstanding lease balance on the issue date or if all outstanding Class A notes are repaid in full, the seller will have the option under the lease receivables purchase agreement to demand from the issuer the resale of all outstanding purchased lease receivables.

Current aggregate discounted outstanding lease balance at end of period

863,899,967.95

Clean-up option exercisable

No









Reporting Date: June 11, 2024 Payment Date: June 20, 2024

Period No.:

Monthly Period: May, 2024

Interest Period: May 21, 2024 to June 20, 2024

= 30 days

### 11. Initial Aggregate Lease Balance

#### **Initial Portfolio**

Group in EUR	Initial Aggregate Lease	Initial Aggregate Lease		Number of
	Balance in EUR	Balance in %	Contracts	Contracts in %
0,00 - 5.000,00	6,773,623.67	0.45%	1,861	2.69%
5.000,01 - 10.000,00	69,970,722.03	4.68%	8,866	12.82%
10.000,01 - 15.000,00	161,132,783.05	10.77%	12,853	18.58%
15.000,01 - 20.000,00	212,971,098.28	14.24%	12,199	17.64%
20.000,01 - 25.000,00	242,297,131.62	16.20%	10,811	15.63%
25.000,01 - 30.000,00	229,430,140.60	15.34%	8,388	12.13%
30.000,01 - 35.000,00	181,836,580.73	12.15%	5,631	8.14%
35.000,01 - 40.000,00	127,563,075.08	8.53%	3,423	4.95%
40.000,01 - 45.000,00	78,376,366.60	5.24%	1,855	2.68%
45.000,01 - 50.000,00	55,176,068.55	3.69%	1,167	1.69%
50.000,01 - 55.000,00	37,923,374.47	2.53%	725	1.05%
55.000,01 - 60.000,00	28,788,626.88	1.92%	502	0.73%
> 60.000,00	63,803,333.69	4.26%	887	1.28%
Total	1,496,042,925.25	100.00%	69,168	100.00%

WA: 21,629.12 MIN: 598.40 MAX: 128,841.60









Reporting Date: June 11, 2024
Payment Date: June 20, 2024

Period No.:

Monthly Period: May, 2024

Interest Period: May 21, 2024 to June 20, 2024

= 30 days

### 11. Initial Aggregate Lease Balance (Cont')

#### **Current Portfolio:**

Group in EUR	Initial Aggregate Lease			Number of
	Balance in EUR	Balance in %	Contracts	Contracts in %
0,00 - 5.000,00	7,991,080.17	0.45%	2,161	2.63%
5.000,01 - 10.000,00	84,972,898.91	4.75%	10,739	13.07%
10.000,01 - 15.000,00	192,602,415.79	10.77%	15,399	18.75%
15.000,01 - 20.000,00	247,290,052.30	13.83%	14,174	17.26%
20.000,01 - 25.000,00	279,507,312.36	15.63%	12,468	15.18%
25.000,01 - 30.000,00	270,784,755.12	15.14%	9,896	12.05%
30.000,01 - 35.000,00	216,879,904.83	12.13%	6,718	8.18%
35.000,01 - 40.000,00	152,614,331.28	8.53%	4,095	4.99%
40.000,01 - 45.000,00	97,015,691.77	5.42%	2,296	2.80%
45.000,01 - 50.000,00	66,966,294.75	3.74%	1,417	1.73%
50.000,01 - 55.000,00	48,607,768.85	2.72%	929	1.13%
55.000,01 - 60.000,00	37,333,228.83	2.09%	651	0.79%
>60.000,00	86,120,978.40	4.81%	1,197	1.46%
Total	1,788,686,713.36	100.00	82,140	100.00%

WA: 21,776.07 MIN: 312.83 MAX: 142,112.64









Reporting Date: June 11, 2024 Payment Date: June 20, 2024

Period No.:

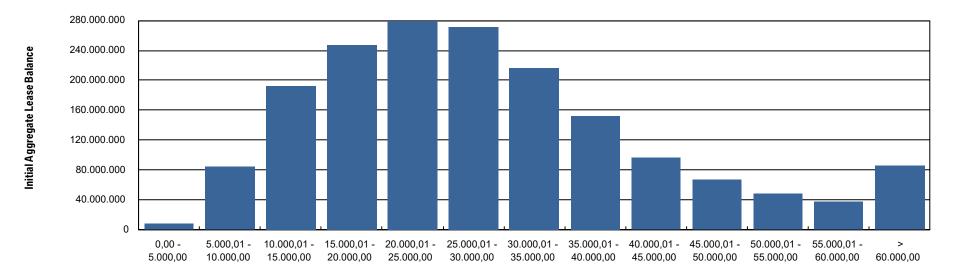
Monthly Period: May, 2024

Interest Period: May 21, 2024 to June 20, 2024

= 30 days

#### 11.a Initial Aggregate Lease Balance (Graph)

#### **Current Portfolio:**



Group in EUR









Reporting Date: June 11, 2024 Payment Date: June 20, 2024

Period No.:

Monthly Period: May, 2024

Interest Period: May 21, 2024 to June 20, 2024

= 30 days

### 12. Aggregate Discounted Lease Balance

#### **Initial Portfolio**

Group in EUR	Current Aggregate Discounted Lease Balance in EUR	Current Aggregate Discounted Lease Balance in %	Number of Contracts	Number of Contracts in %
0,00 - 5.000,00	46,674,779.95	5.40%	16,954	24.51%
5.000,01 - 10.000,00	127,520,577.04	14.76%	17,096	24.72%
10.000,01 - 15.000,00	158,456,993.15	18.34%	12,846	18.57%
15.000,01 - 20.000,00	158,092,203.62	18.30%	9,112	13.17%
20.000,01 - 25.000,00	137,155,627.04	15.88%	6,155	8.90%
25.000,01 - 30.000,00	89,444,822.92	10.35%	3,293	4.76%
30.000,01 - 35.000,00	49,733,312.30	5.76%	1,548	2.24%
35.000,01 - 40.000,00	33,056,327.57	3.83%	885	1.28%
40.000,01 - 45.000,00	21,492,241.68	2.49%	508	0.73%
45.000,01 - 50.000,00	14,069,948.07	1.63%	298	0.43%
50.000,01 - 55.000,00	10,260,239.31	1.19%	197	0.28%
55.000,01 - 60.000,00	5,952,387.20	0.69%	104	0.15%
> 60.000,00	11,990,447.24	1.39%	172	0.25%
Total	863,899,907.09	100.00%	69,168	100.00%

WA: 12,489.88 MIN: 125.61 MAX: 107,883.30









Reporting Date: June 11, 2024 Payment Date: June 20, 2024

Period No.:

Monthly Period: May, 2024

Interest Period: May 21, 2024 to June 20, 2024

= 30 days

### 12. Aggregate Discounted Lease Balance (Cont')

#### **Current Portfolio:**

Group in EUR	Current Aggregate Discounted Lease Balance in EUR	Current Aggregate Discounted Lease Balance in %	Number of Contracts	Number of Contracts in %
0,00 - 5.000,00	55,253,060.07	6.40%	25,115	30.58%
5.000,01 - 10.000,00	161,823,020.00	18.73%	21,851	26.60%
10.000,01 - 15.000,00	186,431,787.70	21.58%	15,124	18.41%
15.000,01 - 20.000,00	165,299,454.87	19.13%	9,563	11.64%
20.000,01 - 25.000,00	114,655,320.38	13.27%	5,164	6.29%
25.000,01 - 30.000,00	64,471,161.63	7.46%	2,373	2.89%
30.000,01 - 35.000,00	40,113,010.05	4.64%	1,241	1.51%
35.000,01 - 40.000,00	25,527,038.17	2.95%	684	0.83%
40.000,01 - 45.000,00	17,977,918.70	2.08%	425	0.52%
45.000,01 - 50.000,00	12,765,547.13	1.48%	270	0.33%
50.000,01 - 55.000,00	7,676,367.43	0.89%	147	0.18%
55.000,01 - 60.000,00	4,516,925.95	0.52%	79	0.10%
> 60.000,00	7,389,355.87	0.86%	104	0.13%
Total	863,899,967.95	100.00%	82,140	100.00%

WA: 10,517.41 MIN: 0.00 MAX: 104,894.00









Reporting Date: June 11, 2024 Payment Date: June 20, 2024

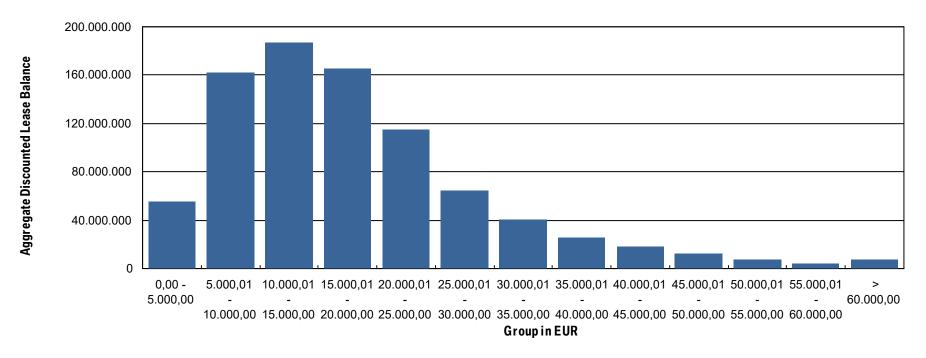
Period No.:

Monthly Period: May, 2024

Interest Period: May 21, 2024 to June 20, 2024

= 30 days

#### 12.a Aggregate Discounted Lease Balance (Graph)











Reporting Date: June 11, 2024 Payment Date: June 20, 2024

Period No.:

Monthly Period: May, 2024

Interest Period: May 21, 2024 to June 20, 2024

#### = 30 days

#### 13. Lessee Concentration

#### **Current Portfolio:**

Lessee	Current Aggregate Discounted Lease Balance in EUR	Current Aggregate Discounted Lease Balance in %	Contracts	Number of Contracts in %
1	509,131.69	0.06%	44	0.05%
2	436,682.87	0.05%	32	0.04%
3	417,872.16	0.05%	56	0.07%
4	375,577.91	0.04%	88	0.11%
5	364,302.01	0.04%	42	0.05%
6	332,703.25	0.04%	50	0.06%
7	325,389.35	0.04%	26	0.03%
8	265,739.27	0.03%	37	0.04%
9	254,941.41	0.03%	33	0.04%
10	254,395.72	0.03%	24	0.03%
11	250,629.95	0.03%	53	0.06%
12	240,170.16	0.03%	11	0.01%
13	235,264.11	0.03%	18	0.02%
14	223,067.92	0.03%	4	0.00%
15	218,537.03	0.03%	25	0.03%
16	213,528.94	0.02%	24	0.03%
17	198,690.91	0.02%	15	0.02%
18	194,463.61	0.02%	19	0.02%
19	194,234.26	0.02%	9	0.01%
20	191,951.85	0.02%	13	0.02%
Total	5,697,274.38	0.66%	623	0.75%

Total Portfolio Balance: 863,899,967.95









Reporting Date: June 11, 2024 Payment Date: June 20, 2024

Period No.:

Monthly Period: May, 2024

Interest Period: May 21, 2024 to June 20, 2024

= 30 days

### 14. Geographical Distribution

#### **Initial Portfolio**

Group in Region	Current Aggregate Discounted Lease Balance in EUR	Discounted Lease	Contracts	
Post Code Area 0	36,018,113.74	4.17%	2,657	3.84%
Post Code Area 1	45,841,541.04	5.31%	3,632	5.25%
Post Code Area 2	81,074,031.66	9.38%	6,357	9.19%
Post Code Area 3	71,792,602.99	8.31%	5,593	8.09%
Post Code Area 4	116,649,602.83	13.50%	9,332	13.49%
Post Code Area 5	96,671,425.90	11.19%	7,957	11.50%
Post Code Area 6	99,531,416.07	11.52%	8,270	11.96%
Post Code Area 7	107,327,218.75	12.42%	8,700	12.58%
Post Code Area 8	127,910,577.72	14.81%	10,233	14.79%
Post Code Area 9	81,083,376.39	9.39%	6,437	9.31%
Total	863,899,907.09	100.00%	69,168	100.00%









Payment Date: June 20, 2024 Period No.:

Reporting Date:

May, 2024 Monthly Period:

Interest Period: May 21, 2024 to June 20, 2024

June 11, 2024

= 30 days

### 14. Geographical Distribution (Cont')

Group in Region	Current Aggregate Discounted Lease Balance in EUR	Discounted Lease	Contracts	Number of Contracts in %
Post Code Area 0	37,267,002.50	4.31%	3,231	3.93%
Post Code Area 1	45,461,312.89	5.26%	4,254	5.18%
Post Code Area 2	81,438,078.44	9.43%	7,634	9.29%
Post Code Area 3	73,105,357.38	8.46%	6,831	8.32%
Post Code Area 4	114,497,259.84	13.25%	10,858	13.22%
Post Code Area 5	96,310,792.32	11.15%	9,470	11.53%
Post Code Area 6	99,858,673.07	11.56%	9,789	11.92%
Post Code Area 7	106,915,015.50	12.38%	10,292	12.53%
Post Code Area 8	128,806,036.24	14.91%	12,159	14.80%
Post Code Area 9	80,190,404.88	9.28%	7,616	9.27%
Post Code Area Others	50,034.89	0.01%	6	0.01%
Total	863,899,967.95	100.00%	82,140	100.00%









Reporting Date: June 11, 2024 Payment Date: June 20, 2024

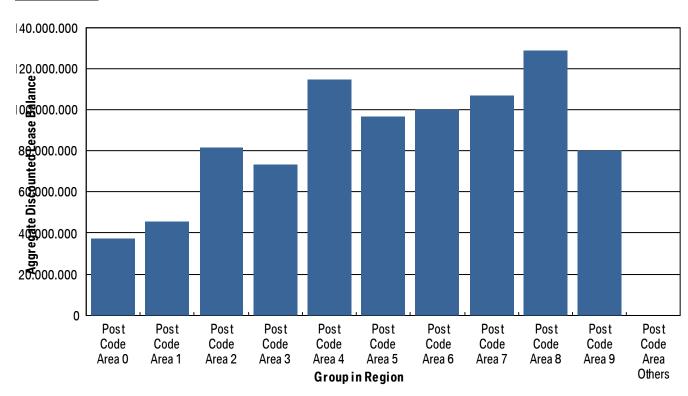
Period No.:

Monthly Period: May, 2024

Interest Period: May 21, 2024 to June 20, 2024

= 30 days

#### 14.a Geographical Distribution (Graph)













### **Monthly Investor Report**

Payment Date: June 20, 2024 Period No.:

Reporting Date:

Monthly Period: May, 2024

Interest Period: May 21, 2024 to June 20, 2024

= 30 days

June 11, 2024

#### 15. Object Type

#### **Initial Portfolio**

Vehicle Type *	Current Aggregate Discounted Lease Balance in EUR	Discounted Lease	Contracts	
New	855,733,209.31	99.05%	68,539	99.09%
Used	8,166,697.78	0.95%	629	0.91%
Total	863,899,907.09	100.00%	69,168	100.00%

<sup>\*</sup>New Car: include, for the avoidance of doubt, demonstration cars.

Customer Type **	Current Aggregate Discounted Lease Balance in EUR	Discounted Lease	Contracts	
Commercial	650,297,348.55	75.27%	46,202	66.80%
Private Individual	213,602,558.54	24.73%	22,966	33.20%
Total	863,899,907.09	100.00%	69,168	100.00%

<sup>\*\*</sup> Private: include, for the avoidance of doubt, self-employed individuals.









### **Monthly Investor Report**

Reporting Date: June 11, 2024 Payment Date: June 20, 2024

Period No.:

Monthly Period: May, 2024

Interest Period: May 21, 2024 to June 20, 2024

= 30 days

### 15. Object Type (Cont')

Vehicle Type *	Current Aggregate Discounted Lease Balance in EUR	Discounted Lease	Contracts	
New	854,206,567.81	98.88%	81,174	98.82%
Used	9,693,400.14	1.12%	966	1.18%
Total	863,899,967.95	100.00%	82,140	100.00%

<sup>\*</sup>New Car: include, for the avoidance of doubt, demonstration cars.

Customer Type **	Current Aggregate Discounted Lease Balance in EUR	Discounted Lease	Contracts	
Commercial	633,470,696.22		, ,	
Private Individual	230,429,271.73	26.67%	28,980	35.28%
Total	863,899,967.95	100.00%	82,140	100.00%

<sup>\*\*</sup> Private: include, for the avoidance of doubt, self-employed individuals.









### **Monthly Investor Report**

Reporting Date: June 11, 2024 Payment Date: June 20, 2024

Period No.:

Monthly Period: May, 2024

Interest Period: May 21, 2024 to June 20, 2024

= 30 days

#### 16. Fuel Type

Fuel Type	Current Aggregate Discounted Lease Balance in EUR	Discounted Lease	Contracts	
В	312,341,304.21	36.15%	32,975	40.14%
D	240,175,878.15	27.80%	20,301	24.72%
E	144,081,425.22	16.68%	12,428	15.13%
X	141,049,232.58	16.33%	13,064	15.90%
Υ	26,252,127.79	3.04%	3,372	4.11%
Total	863,899,967.95	100.00%	82,140	100.00%

B = Petrol; D = Diesel; E = Electric; G = LPG, H = Hydrogen; M = Methane; T = Ethanol; X = Hybrid-Diesel; Z = Hydrogen-Electric; U = Undefined.









**Monthly Investor Report** 

Reporting Date: June 11, 2024 Payment Date: June 20, 2024

Period No.:

Monthly Period: May, 2024

Interest Period: May 21, 2024 to June 20, 2024 = 30 days

#### 17. Delinquencies

#### **Initial Portfolio**

Days Past Due	Current Aggregate Discounted Lease Balance in EUR	Discounted Lease	Contracts	
1 - 30	0.00	0.00%	0	0.00%
31 - 60	0.00	0.00%	0	0.00%
61 - 90	0.00	0.00%	0	0.00%
91 - 120	0.00	0.00%	0	0.00%
>120	0.00	0.00%	0	0.00%
Total	0.00	0.00%	0	0.00%

Days Past Due	Current Aggregate Discounted Lease Balance in EUR	Discounted Lease	Contracts	
1 - 30	1,796,238.09	0.21%	166	0.20%
31 - 60	632,530.34	0.07%	65	0.08%
61 - 90	485,524.83	0.06%	42	0.05%
91 - 120	483,675.29	0.06%	32	0.04%
> 120	1,081,824.96	0.13%	67	0.08%
Total	4,479,793.51	0.52%	372	0.45%









Reporting Date: June 11, 2024 Payment Date: June 20, 2024

Period No.:

Monthly Period: May, 2024

Interest Period: May 21, 2024 to June 20, 2024

= 30 days

### 17.a Delinquency Analysis

Monthly Period	Performing in EUR	Delinquencies Delinquencies			
		31-60 Days Past Due in EUR	61-90 Days Past Due in EUR	91-120 Days Past Due in EUR	>120 Days Past Due in EUR
Nov - 23	863,899,995.09	0.00	0.00	0.00	0.00
Dec - 23	862,809,630.87	1,090,313.85	0.00	0.00	0.00
Jan - 24	862,676,082.90	493,425.46	730,436.26	0.00	0.00
Feb - 24	862,140,025.48	695,082.12	438,963.74	625,869.33	0.00
Mar - 24	861,614,966.93	815,650.64	514,514.27	361,474.78	593,378.72
Apr - 24	861,308,871.97	721,508.53	531,881.72	418,130.33	919,557.97
May - 24	861,216,412.53	632,530.34	485,524.83	483,675.29	1,081,824.96









### **Monthly Investor Report**

Reporting Date: June 11, 2024 Payment Date: June 20, 2024

Period No.:

Monthly Period: May, 2024

Interest Period: May 21, 2024 to June 20, 2024

= 30 days

#### 18. Seasoning

#### **Initial Portfolio**

Group in Months	Current Aggregate Discounted Lease Balance in EUR	Discounted Lease	Contracts	Number of Contracts in %
<= 6	360,365,293.05	41.71%	19,478	28.16%
> 6 - <= 12	263,264,688.11	30.47%	16,804	24.29%
> 12 - <= 24	188,579,674.26	21.83%	18,706	27.04%
> 24 - <= 36	48,218,655.44	5.58%	12,998	18.79%
> 36 - <= 42	2,960,066.87	0.34%	916	1.32%
> 42 - <= 48	468,553.95	0.05%	252	0.36%
> 48 - <= 53	42,975.41	0.00%	14	0.02%
> 53	0.00	0.00%	0	0.00%
Total	863,899,907.09	100.00%	69,168	100.00%

WA: 9.88
MIN: 2.00
MAX: 53.00









### **Monthly Investor Report**

#### 18. Seasoning (Cont')

#### **Current Portfolio**

**Group in Months Current Aggregate** Number of **Current Aggregate** Number of **Discounted Lease Discounted Lease** Contracts Contracts in % Balance in EUR Balance in % 94,880,573.58 10.98% 5,770 7.02% <= 6 > 6 - <= 12 350,886,105.68 40.62% 22,917 27.90% > 12 - <= 24 352,638,330.63 40.82% 31,689 38.58% > 24 - <= 36 61,187,329.73 7.08% 19,134 23.29% > 36 - <= 42 3,490,664.57 0.40% 1,870 2.28% 723 > 42 - <= 48 805,334.88 0.09% 0.88% > 48 - <= 53 9,211.87 0.00% 0.03% 27 > 53 2,417.01 0.00% 10 0.01% Total 863,899,967.95 100.00% 82,140 100.00%

WA: 13.84 MIN: 2.00 MAX: 60.00 Reporting Date: June 11, 2024 Payment Date: June 20, 2024

Period No.:

Monthly Period: May, 2024

Interest Period: May 21, 2024 to June 20, 2024

= 30 days









Reporting Date: June 11, 2024 Payment Date: June 20, 2024

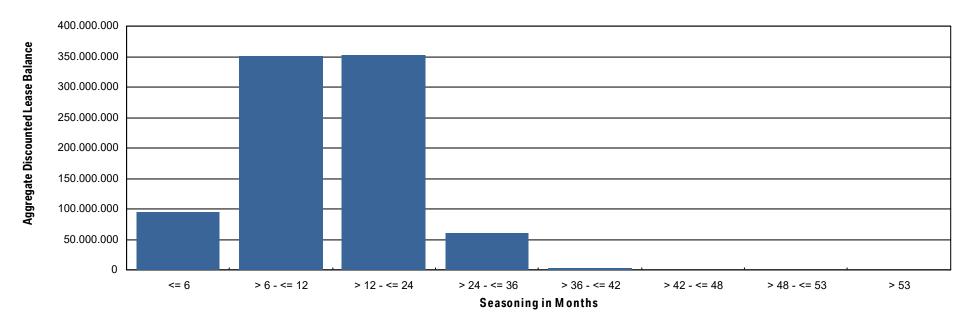
Period No.:

Monthly Period: May, 2024

Interest Period: May 21, 2024 to June 20, 2024

= 30 days

#### 18.a Seasoning (Graph)











## **Monthly Investor Report**

Reporting Date: June 11, 2024 Payment Date: June 20, 2024

Period No.:

Monthly Period: May, 2024

Interest Period: May 21, 2024 to June 20, 2024

= 30 days

### 19. Remaining Term

### **Initial Portfolio**

Group in Months	Current Aggregate Discounted Lease Balance in EUR	Discounted Lease	Contracts	
<= 6	12,395,423.48	1.43%	6,045	8.74%
> 6 - <= 12	38,484,253.73	4.45%	9,012	13.03%
> 12 - <= 24	187,204,220.58	21.67%	18,767	27.13%
> 24 - <= 36	437,803,460.28	50.68%	26,345	38.09%
> 36 - <= 42	87,307,598.91	10.11%	4,505	6.51%
> 42 - <= 48	99,278,151.61	11.49%	4,439	6.42%
> 48 - <= 53	669,212.96	0.08%	30	0.04%
> 53	757,585.54	0.09%	25	0.04%
Total	863,899,907.09	100.00%	69,168	100.00%

WA: 29.42 MIN: 3.00 MAX: 58.00









Reporting Date:

Payment Date:

Period No.: Monthly Period:

May 21, 2024 to June 20, 2024 Interest Period:

= 30 days

May, 2024

June 11, 2024

June 20, 2024

### 19. Remaining Term (Cont')

### **Current Portfolio**

Group in Months	Current Aggregate Discounted Lease Balance in EUR	Discounted Lease	Contracts	
<= 6	15,946,909.03	1.85%	13,176	16.04%
> 6 - <= 12	46,841,308.10	5.42%	9,774	11.90%
> 12 - <= 24	292,984,460.41	33.91%	28,023	34.12%
> 24 - <= 36	384,475,396.69	44.50%	25,158	30.63%
> 36 - <= 42	106,513,514.56	12.33%	5,335	6.50%
> 42 - <= 48	16,374,109.37	1.90%	648	0.79%
> 48 - <= 53	721,012.05	0.08%	25	0.03%
> 53	43,257.74	0.01%	1	0.00%
Total	863,899,967.95	100.00%	82,140	100.00%

WA: 25.83 MIN: 0.00 MAX: 58,00









Reporting Date: June 11, 2024 Payment Date: June 20, 2024

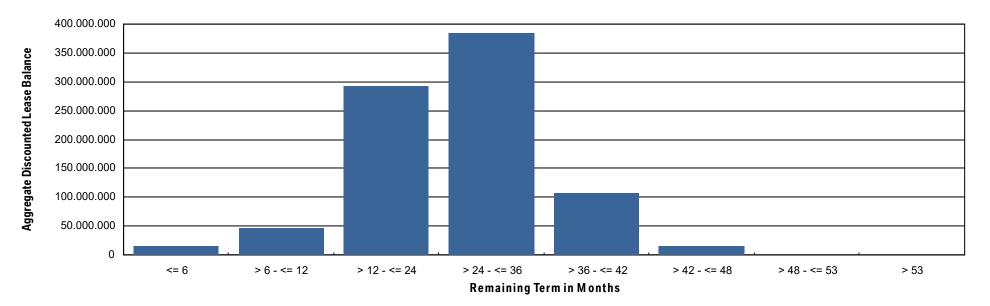
Period No.:

Monthly Period: May, 2024

Interest Period: May 21, 2024 to June 20, 2024

= 30 days

### 19.a Remaining Term (Graph)











## **Monthly Investor Report**

Reporting Date: June 11, 2024 Payment Date: June 20, 2024

Period No.:

Monthly Period: May, 2024

Interest Period: May 21, 2024 to June 20, 2024

= 30 days

## 20. Original Term

#### **Initial Portfolio**

Group in Months	Current Aggregate Discounted Lease Balance in EUR	Discounted Lease	Contracts	Number of Contracts in %
<= 6	3,271.94	0.00%	2	0.00%
> 6 - <= 12	515,722.27	0.06%	174	0.25%
> 12 - <= 24	15,534,450.99	1.80%	2,265	3.27%
> 24 - <= 36	580,232,528.06	67.16%	50,239	72.63%
> 36 - <= 42	17,388,726.10	2.01%	2,085	3.01%
> 42 - <= 48	248,346,113.08	28.75%	14,297	20.67%
> 48 - <= 53	20,997.95	0.00%	8	0.01%
>53	1,858,096.70	0.22%	98	0.14%
Total	863,899,907.09	100.00%	69,168	100.00%

WA: 39.30 MIN: 6.00 MAX: 60.00









## **Monthly Investor Report**

Reporting Date: June 11, 2024 Payment Date: June 20, 2024

Period No.:

Monthly Period: May, 2024

Interest Period: May 21, 2024 to June 20, 2024

= 30 days

### 20. Original Term (Cont')

### **Current Portfolio**

Group in Months	Current Aggregate Discounted Lease Balance in EUR	Discounted Lease	Contracts	Number of Contracts in %
<= 6	2,702.69	0.00%	3	0.00%
> 6 - <= 12	232,242.66	0.03%	187	0.23%
> 12 - <= 24	15,446,030.74	1.79%	3,131	3.81%
> 24 - <= 36	556,615,668.05	64.43%	57,679	70.22%
> 36 - <= 42	15,118,329.57	1.75%	2,941	3.58%
> 42 - <= 48	274,092,971.22	31.73%	18,034	21.96%
> 48 - <= 53	31,045.64	0.00%	27	0.03%
> 53	2,360,977.38	0.27%	138	0.17%
Total	863,899,967.95	100.00%	82,140	100.00%

WA: 39,67
MIN: 6.00
MAX: 60.00









Reporting Date: June 11, 2024 Payment Date: June 20, 2024

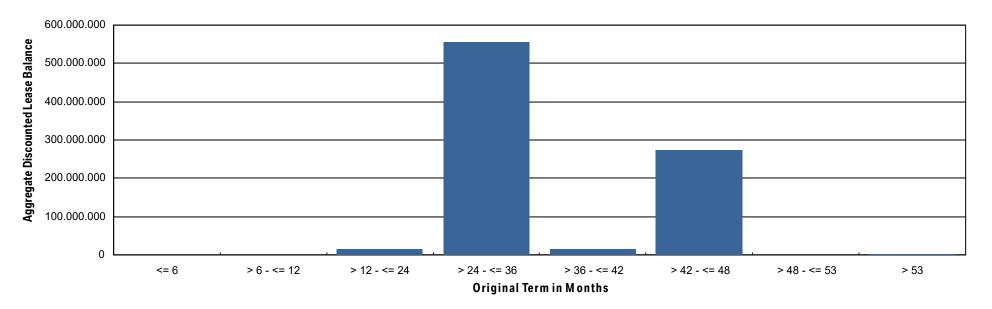
Period No.:

Monthly Period: May, 2024

Interest Period: May 21, 2024 to June 20, 2024

= 30 days

### 20.a Original Term (Graph)











Reporting Date: June 11, 2024 Payment Date: June 20, 2024

Period No.:

Monthly Period: May, 2024

Interest Period: May 21, 2024 to June 20, 2024

= 30 days

### 21. Vehicle Class

### **Initial Portfolio**

Group in Vehicle Class	Current Aggregate Discounted Lease Balance in EUR	Current Aggregate Discounted Lease Balance in %	Number of Contracts	Number of Contracts in %
BMW 1 Series	41,054,394.73	4.75%	6,605	9.55%
BMW 2 Series	33,944,649.16	3.93%	3,489	5.04%
BMW 3 Series	113,175,092.82	13.10%	10,718	15.50%
BMW 4 Series	75,947,576.38	8.79%	4,110	5.94%
BMW 5 Series	89,708,623.58	10.38%	5,975	8.64%
BMW 6 Series	1,870,264.84	0.22%	104	0.15%
BMW 7 Series	9,301,577.78	1.08%	361	0.52%
BMW 8 Series	14,922,072.32	1.73%	535	0.77%
BMW Group Others	3,613,527.23	0.42%	254	0.37%
BMW i3 Series	3,894,288.95	0.45%	855	1.24%
BMW i8 Series	16,222.74	0.00%	1	0.00%
BMW iX	20,959,502.34	2.43%	712	1.03%
BMW X1 Series	76,719,928.20	8.88%	6,163	8.91%
BMW X2 Series	12,272,635.08	1.42%	1,382	2.00%
BMW X3 Series	126,058,109.31	14.59%	9,376	13.56%
BMW X4 Series	19,588,338.72	2.27%	1,215	1.76%
BMW X5 Series	99,258,692.70	11.49%	4,688	6.78%
BMW X6 Series	16,815,895.80	1.95%	744	1.08%
BMW X7 Series	16,037,269.05	1.86%	596	0.86%
BMW XM	1,405,320.90	0.16%	19	0.03%
BMW Z4 Series	7,190,009.28	0.83%	616	0.89%
MINI Clubman	6,190,154.99	0.72%	788	1.14%
MINI Hatch	73,955,760.19	8.56%	9,862	14.26%
Total	863,899,907.09	100.00%	69,168	100.00%









Reporting Date: June 11, 2024 Payment Date: June 20, 2024

Period No.:

Monthly Period: May, 2024

Interest Period: May 21, 2024 to June 20, 2024

= 30 days

## 21. Vehicle Class (Cont')

Group in Vehicle Class	Current Aggregate Discounted Lease Balance in EUR	Current Aggregate Discounted Lease Balance in %		Number of Contracts in %
BMW 1 Series	40,847,551.95	4.73%	7,580	9.23%
BMW 2 Series	35,454,906.19	4.10%	4,243	5.17%
BMW 3 Series	106,035,630.61	12.27%	11,605	14.13%
BMW 4 Series	82,429,373.76	9.54%	5,452	6.64%
BMW 5 Series	82,066,154.70	9.50%	6,692	8.15%
BMW 6 Series	1,884,371.56	0.22%	121	0.15%
BMW 7 Series	10,731,357.11	1.24%	450	0.55%
BMW 8 Series	14,612,505.08	1.69%	610	0.74%
BMW Group Others	3,908,612.90	0.45%	304	0.37%
BMW i3 Series	3,435,905.07	0.40%	994	1.21%
BMW i8 Series	59,472.88	0.01%	2	0.00%
BMW iX	22,572,272.29	2.61%	1,034	1.26%
BMW X1 Series	85,564,153.17	9.90%	8,154	9.93%
BMW X2 Series	11,015,691.26	1.28%	1,580	1.92%
BMW X3 Series	123,070,120.50	14.25%	11,011	13.41%
BMW X4 Series	19,215,514.22	2.22%	1,444	1.76%
BMW X5 Series	97,045,371.47	11.23%	5,335	6.50%
BMW X6 Series	15,233,362.68	1.76%	836	1.02%
BMW X7 Series	16,552,456.76	1.92%	701	0.85%
BMW XM	1,960,084.00	0.23%	31	0.04%
BMW Z4 Series	7,269,296.87	0.84%	736	0.90%
MINI Clubman	6,262,878.85	0.72%	912	1.11%
MINI Countryman	83,212.50	0.01%	6	0.01%
MINI Hatch	76,589,711.57	8.87%	12,307	14.98%
Total	863,899,967.95	100.00%	82,140	100.00%









Reporting Date: June 11, 2024 Payment Date: June 20, 2024

Period No.:

Monthly Period: May, 2024

Interest Period: May 21, 2024 to June 20, 2024

= 30 days

## 22. Payment Type

### **Initial Portfolio**

Group in Payment Type	Current Aggregate Discounted Lease Balance in EUR	Discounted Lease	Contracts	
Direct Debit	861,005,445.48	99.66%	68,932	99.66%
Self Payment	2,894,461.61	0.34%	236	0.34%
Total	863,899,907.09	100.00%	69,168	100.00%

Group in Payment Type	Current Aggregate Discounted Lease Balance in EUR	Discounted Lease	Contracts	Number of Contracts in %
Direct Debit	858,431,026.43	99.37%	81,596	99.34%
Self Payment	5,468,941.52	0.63%	544	0.66%
Total	863,899,967.95	100.00%	82,140	100.00%









Reporting Date: June 11, 2024 Payment Date: June 20, 2024

Period No.:

Monthly Period: May, 2024

Interest Period: May 21, 2024 to June 20, 2024

= 30 days

### 23. Contracts Per Lessee

### **Initial Portfolio**

Number of Contracts	Current Aggregate Discounted Lease Balance in EUR	Discounted Lease	Contracts	
1	615,338,715.17	71.23%	50,184	72.55%
2 - 4	194,164,326.40	22.48%	14,110	20.40%
5 - 7	30,130,436.56	3.49%	2,570	3.72%
8 - 10	10,248,458.04	1.19%	882	1.28%
>10	14,017,970.92	1.62%	1,422	2.06%
Total	863,899,907.09	100.00%	69,168	100.00%

Number of Contracts	Current Aggregate Discounted Lease Balance in EUR	Discounted Lease	Contracts	
1	617,148,912.07	71.44%	60,003	73.05%
2 - 4	190,212,758.37	22.02%	16,160	19.67%
5 - 7	29,383,397.97	3.40%	2,877	3.50%
8 - 10	11,264,364.23	1.30%	1,145	1.39%
>10	15,890,535.31	1.84%	1,955	2.38%
Total	863,899,967.95	100.00%	82,140	100.00%









Reporting Date: June 11, 2024 Payment Date: June 20, 2024

Period No.:

Monthly Period: May, 2024

Interest Period: May 21, 2024 to June 20, 2024

= 30 days

### **24. Replenishment Conditions**

Replenishment Condition	Current Aggregate Discounted Lease Balance in EUR	Current Aggregate Discounted Lease Balance in %	Limit of Aggregate Discounted Lease Balance	Condition met?
Single Borrower Limit	509,131.69	0.06 %	<= 1,000,000.00	yes
Commercial Customer Limit	633,470,696.22	73.33 %	<= 77.00 %	yes









Reporting Date: June 11, 2024 Payment Date: June 20, 2024

Period No.:

Monthly Period: May, 2024

Interest Period: May 21, 2024 to June 20, 2024

= 30 days

### 25. Amortisation

#### **Initial Portfolio**

Period	Month / Year	Principal Balance in EUR
0	Oct, 2023	863,899,907.09
1	Nov, 2023	829,606,661.61
2	Dec, 2023	795,113,371.19
3	Jan, 2024	760,736,706.75
4	Feb, 2024	726,824,907.19
5	Mar, 2024	693,451,763.90
6	Apr, 2024	660,785,162.00
7	May, 2024	628,687,865.54
8	June, 2024	597,166,845.83
9	July, 2024	566,274,000.98
10	Aug, 2024	535,918,313.89
11	Sept, 2024	506,043,625.83
12	Oct, 2024	476,754,770.04
13	Nov, 2024	448,053,451.18
14	Dec, 2024	420,026,831.27
15	Jan, 2025	392,511,026.37
16	Feb, 2025	365,458,540.23
17	Mar, 2025	338,970,987.19
18	Apr, 2025	313,198,343.78
19	May, 2025	288,047,726.27
20	June, 2025	263,649,050.69
21	July, 2025	240,044,424.15
22	Aug, 2025	217,307,724.69
23	Sept, 2025	195,563,161.75
24	Oct, 2025	174,845,058.33
25	Nov, 2025	155,409,200.25
26	Dec, 2025	137,625,034.97
27	Jan, 2026	120,962,632.87
28	Feb, 2026	105,137,185.30
29	Mar, 2026	90,359,429.28
30	Apr, 2026	76,932,390.42

Period	Month / Year	Principal Balance in EUR	Reduction in EUR
7	May, 2024	863,899,967.95	
8	June, 2024	822,323,684.59	41,576,283.36
9	July, 2024	782,727,249.17	39,596,435.42
10	Aug, 2024	743,714,979.18	39,012,269.99
11	Sept, 2024	705,267,911.84	38,447,067.34
12	Oct, 2024	667,498,662.32	37,769,249.52
13	Nov, 2024	630,433,512.58	37,065,149.74
14	Dec, 2024	594,160,376.11	36,273,136.47
15	Jan, 2025	558,483,019.09	35,677,357.02
16	Feb, 2025	523,330,175.42	35,152,843.67
17	Mar, 2025	488,804,873.21	34,525,302.21
18	Apr, 2025	455,083,252.81	33,721,620.40
19	May, 2025	422,040,888.97	33,042,363.84
20	June, 2025	389,821,212.64	32,219,676.33
21	July, 2025	358,462,920.81	31,358,291.83
22	Aug, 2025	328,057,221.66	30,405,699.15
23	Sept, 2025	298,755,483.15	29,301,738.51
24	Oct, 2025	270,638,986.77	28,116,496.38
25	Nov, 2025	243,998,733.42	26,640,253.35
26	Dec, 2025	219,297,111.28	24,701,622.14
27	Jan, 2026	195,903,518.32	23,393,592.96
28	Feb, 2026	173,440,115.51	22,463,402.81
29	Mar, 2026	152,132,380.39	21,307,735.12
30	Apr, 2026	132,316,146.84	19,816,233.55
31	May, 2026	113,818,965.97	18,497,180.87
32	June, 2026	97,068,589.77	16,750,376.20
33	July, 2026	82,512,312.19	14,556,277.58
34	Aug, 2026	70,146,962.95	12,365,349.24
35	Sept, 2026	59,644,115.47	10,502,847.48
36	Oct, 2026	50,157,665.25	9,486,450.22
37	Nov, 2026	41,841,503.64	8,316,161.61









Reporting Date: June 11, 2024 Payment Date: June 20, 2024

Period No.:

Monthly Period: May, 2024

Interest Period: May 21, 2024 to June 20, 2024

= 30 days

### 25. Amortisation

#### **Initial Portfolio**

Period	Month / Year	Principal Balance in EUR
31	May, 2026	64,703,804.84
32	June, 2026	54,037,382.17
33	July, 2026	45,333,428.45
34	Aug, 2026	38,570,899.84
35	Sept, 2026	33,184,830.91
36	Oct, 2026	28,087,021.25
37	Nov, 2026	23,368,718.64
38	Dec, 2026	19,168,063.56
39	Jan, 2027	15,340,340.43
40	Feb, 2027	11,764,501.99
41	Mar, 2027	8,554,957.67
42	Apr, 2027	5,826,149.50
43	May, 2027	3,489,795.89
44	June, 2027	1,731,257.77
45	July, 2027	649,347.03
46	Aug, 2027	219,268.75
47	Sept, 2027	186,911.83
48	Oct, 2027	156,022.77
49	Nov, 2027	127,902.28
50	Dec, 2027	103,348.24
51	Jan, 2028	82,190.19
52	Feb, 2028	63,031.08
53	Mar, 2028	46,875.82
54	Apr, 2028	32,086.27
55	May, 2028	19,985.34
56	June, 2028	8,683.52
57	July, 2028	961.52
58	Aug. 2028	0.00

Period	Month / Year	Principal Balance in EUR	Reduction in EUR
38	Dec, 2026	35,012,634.24	6,828,869.40
39	Jan, 2027	29,060,056.03	5,952,578.21
40	Feb, 2027	23,595,797.88	5,464,258.15
41	Mar, 2027	18,695,849.75	4,899,948.13
42	Apr, 2027	14,412,344.30	4,283,505.45
43	May, 2027	10,576,436.15	3,835,908.15
44	June, 2027	7,389,881.92	3,186,554.23
45	July, 2027	4,970,117.65	2,419,764.27
46	Aug, 2027	3,295,373.80	1,674,743.85
47	Sept, 2027	2,185,156.12	1,110,217.68
48	Oct, 2027	1,348,360.60	836,795.52
49	Nov, 2027	764,166.93	584,193.67
50	Dec, 2027	444,795.64	319,371.29
51	Jan, 2028	257,399.89	187,395.75
52	Feb, 2028	143,304.34	114,095.55
53	Mar, 2028	85,603.17	57,701.17
54	Apr, 2028	58,850.84	26,752.33
55	May, 2028	38,609.97	20,240.87
56	June, 2028	22,922.46	15,687.51
57	July, 2028	11,861.07	11,061.39
58	Aug, 2028	8,022.98	3,838.09
59	Sept, 2028	5,305.36	2,717.62
60	Oct, 2028	3,850.15	1,455.21
61	Nov, 2028	2,983.61	866.54
62	Dec, 2028	2,112.01	871.60
63	Jan, 2029	1,235.33	876.68
64	Feb, 2029	353.54	881.79
65	Mar, 2029	0.00	353.54









## **Monthly Investor Report**

### 26. Priority of Payments

### All amounts in EUR

Available Distribution Amount	+	56,124,233.10
Taxes	-	0.00
Trustee Payment	-	0.00
Senior Expenses	-	454.30
Swap Net Payment	-	0.00
Class A Interest	-	2,844,640.00
Cash Reserve	-	9,502,900.00
Replenishment Amount	-	41,636,357.56
Class A Principal	-	0.00
Class B Interest	-	159,750.00
Class B Principal	-	0.00
Swap Termination Event	-	0.00
Subordinated Loan Interest	-	46,065.31
Subordinated Loan Principal	-	0.00
Seller	-	1,934,065.93

Reporting Date: June 11, 2024 Payment Date: June 20, 2024

Period No.:

Monthly Period: May, 2024

Interest Period: May 21, 2024 to June 20, 2024

= 30 days









Reporting Date: June 11, 2024 Payment Date: June 20, 2024

Period No.:

Monthly Period: May, 2024

Interest Period: May 21, 2024 to June 20, 2024

= 30 days

### 27. Transaction Costs

Transaction Costs (in EUR)	Class A	Class B	Subordinated Loan	Total
Senior Expenses				454.30
Interest accrued for the Period	2,844,640.00	159,750.00	46,065.31	3,050,455.31
Interest payments for the Period	2,844,640.00	159,750.00	46,065.31	3,050,455.31
Cumulative Interest Payments	20,369,760.00	1,134,231.39	329,113.67	21,833,105.06
Unpaid Interest for the Period	0.00	0.00	0.00	0.00
Cumulative Unpaid Interest	0.00	0.00	0.00	0.00









Reporting Date: June 11, 2024 Payment Date: June 20, 2024

Period No.:

Monthly Period: May, 2024

Interest Period: May 21, 2024 to June 20, 2024

= 30 days

## 28. Ratings

	Fitch	S&P	Moodys	DBRS
Notes - current ratings				
Class A	AAA	N/A	Aaa	AAA
Class B	N/A	N/A	N/A	N/A

			Fitch	S&P	Moodys	DBRS	Trigger Breached
Transaction Parties	- current ratings						
	BMW AG	Long Term	N/A	Α	A2	N/A	
		Short Term	N/A	A-1	P-1	N/A	
Issuer Account Bank	The Bank of New York Mellon	Long Term	AA	N/A	Aa1	N/A	no
		Short Term	F1+	N/A	P-1	N/A	no
Swap Counterparty	Skandinaviska Enskilda Banken AB (publ)	Long Term	AA-	N/A	Aa2	Α	no
		Short Term	F1+	N/A	P-1	N/A	no

			Fitch	S&P	Moodys	DBRS
Transaction Parties	- required ratings					
Issuer Account Bank	The Bank of New York Mellon	Long Term	Α	N/A	A2	Α
		Short Term	F1	N/A	P-1	N/A
Swap Counterparty	Skandinaviska Enskilda Banken AB (publ)	Long Term	Α	N/A	А3	Α
		Short Term	F1	N/A	N/A	N/A









## **Monthly Investor Report**

Reporting Date: June 11, 2024 Payment Date: June 20, 2024

Period No.:

Monthly Period: May, 2024

Interest Period: May 21, 2024 to June 20, 2024

= 30 days

### 29. Swap Information

Swap Counterparty	
Swap Counterparty	Skandinaviska Enskilda Banken AB (publ)
Swap Termination Event	No

Swap data	
Swap type	Fixed floating interest rate swap
Notional amount in EUR	800,000,000.00
Fix leg	
Fixed rate	3.485%
Payment in EUR (Bavarian Sky S.A., Compartment German Auto Leases 8 to Skandinaviska Enskilda Banken AB (publ))	2,323,173.33
Floating leg	
Floating rate (Euribor)	3.817%
Payment in EUR (Skandinaviska Enskilda Banken AB (publ) to Bavarian Sky S.A., Compartme	2,544,666.67
Net swap payment (in EUR)	221,493.34
- = from Bavarian Sky S.A., Compartment German Auto Leases 8 to Skandinaviska Enskilda Banken AB (publ) + = from Skandinaviska Enskilda Banken AB (publ) to Bavarian Sky S.A., Compartment German Auto Leases 8)	