









Monthly Investor Report

Index

- 1. Contact Information
- 2. Reporting Contact Details
- 3. Counterparty History & Noteworthy Transaction Events
- 4. Overview Dates
- 5. Portfolio Information
- 6. Reserves
- 7. Performance Data
- 8. Defaulted Amount & Recovery Amount
- 9. Defaulted Amount & Recovery Amount Loan Level Data
- 10. Outstanding Note Balance
- 11. Original Principal Balance
- 12. Aggregate Principal Balance
- 13. Aggregate Outstanding Principal Balance
- 14. Down Payments
- 15. Borrower Concentration
- 16. Geographical Distribution
- 17. Car Type & Customer Group
- 18. Fuel Type
- 19. Delinquencies
- 20. Seasoning
- 21. Remaining Term
- 22. Original Term
- 23. Vehicle Class
- 24. Payment Type
- 25. Interest Rates
- 26. Credit Type
- 27. Contracts per Customer
- 28. Amortisation
- 29. Priority of Payments
- 30. Transaction Costs
- 31. Ratings
- 32. Swap Counterparty Data

Reporting Date: June 11, 2024 Payment Date: June 20, 2024

Period No.: 15

Monthly Period: May, 2024

Interest Period: May 21, 2024 to June 20, 2024









Monthly Investor Report

1. Contact Information

Transaction Parties

<u>Issuer:</u>

Bavarian Sky S.A.

Compartment German Auto Loans 12

287-289 route d'Arlon

L-1150 Luxembourg

Luxembourg

Attn.: The Directors

LU-BavarianSky@Intertrustgroup.com

+352 26 56 31 71

Corporate Administrator: Intertrust (Luxembourg) S.à r.l.

28 Boulevard F.W. Raiffeisen

L-2411 Luxembourg

Luxembourg

Attn.: BUO - Capital Markets

LU-BavarianSky@intertrustgroup.com

+352 26 44 91

Originator/Servicer: BMW Bank GmbH

Lilienthalallee 26 80939 Munich

Germany

Attn.: ABS Servicing Team abs.bmwgroup@bmw.de

Reporting Date: June 11, 2024 Payment Date: June 20, 2024

Period No.: 15

Monthly Period: May, 2024

Interest Period: May 21, 2024 to June 20, 2024









Monthly Investor Report

Reporting Date: June 11, 2024 Payment Date: June 20, 2024

Period No.: 15

Monthly Period: May, 2024

Interest Period: May 21, 2024 to June 20, 2024

= 30 days

1. Contact Information

Transaction Parties

Calculation Agent/Paying Agent

The Bank of New York Mellon

160 Queen Victoria Street

EC4V 4LA London United Kingdom

Attn.: BNYM Structured Finance Team 8

BNYM.Structured.Finance.Team.8@bnymellon.com

Trustee:

BNY MELLON CORPORATE TRUSTEE SERVICES LIMITED

160 Queen Victoria Street

EC4V 4AL London United Kingdom

Attn.: BNYM Structured Finance Team 8

BNYM.Structured.Finance.Team.8@bnymellon.com

Issuer Account Bank:

The Bank of New York Mellon

Friedrich-Ebert-Anlage 49, Messeturm

60327 Frankfurt am Main

Germany

Attn.: BNYM Structured Finance Team 8

BNYM.Structured.Finance.Team.8@bnymellon.com









Monthly Investor Report

1. Contact Information

Transaction Parties

Data Trustee: The Bank of New York Mellon

Friedrich-Ebert-Anlage 49, Messeturm

60327 Frankfurt am Main

Germany

Attn.: BNYM Structured Finance Team 8

BNYM.Structured.Finance.Team.8@bnymellon.com

Swap Counterparty: Skandinaviska Enskilda Banken AB

Kungsträdgardsgatan 8 SE-106 40 Stockholm

Sweden

TDLegal@seb.de

Rating Agencies: DBRS Ratings GmbH

Neue Mainzer Straße 75 60311 Frankfurt am Main

Germany

eu.abs.surveillance@dbrsmorningstar.com

FITCH RATINGS LTD

30 North Colonnade, Canary Wharf

E14 5GN London United Kingdom

ABSsurveillance@fitchratings.com

Reporting Date: June 11, 2024 Payment Date: June 20, 2024

Period No.: 15

Monthly Period: May, 2024

Interest Period: May 21, 2024 to June 20, 2024









Monthly Investor Report

2. Reporting Contact Details

Contact for Servicer Report (Portfolio related information in Investor Report)

Contact for Investor Reporting: BMW Bank GmbH

Lilienthalallee 26 80939 Munich Germany

Attn.: ABS Servicing Team abs.bmwgroup@bmw.de

Calculation Agent: The Bank of New York Mellon

160 Queen Victoria Street

EC4V 4LA London United Kingdom

BNYM.Structured.Finance.Team.8@bnymellon.com

Reporting Date: June 11, 2024 Payment Date: June 20, 2024

Period No.: 15

Monthly Period: May, 2024

Interest Period: May 21, 2024 to June 20, 2024









Monthly Investor Report

Reporting Date: June 11, 2024 Payment Date: June 20, 2024

Period No.: 15

Monthly Period: May, 2024

Interest Period: May 21, 2024 to June 20, 2024

= 30 days

3. Counterparty History & Notheworthy Transaction Events

Counterparty History (to be added if applicable)

None.

Noteworthy Transaction Events (to be added if applicable)

None.









01/05/2024

Compartment German Auto Loans 12

Monthly Investor Report

Reporting Date: June 11, 2024 Payment Date: June 20, 2024

Period No.: 15

Monthly Period: May, 2024

Interest Period: May 21, 2024 to June 20, 2024

= 30 days

4. Overview Dates

Monthly Period:

Initial Cut-Off Date: 28/02/2023 **Issue Date: Legal Maturity Date:** 01/03/2023 20/03/2030 **Reporting Date** 11/06/2024 **Investor Reporting Date** 18/06/2024 16/05/2024 **Interest Determination Date Reporting Frequency:** monthly Monthly Period No. (since Issue Date): (since Issue Date) 15 **Payment Date:** 20/06/2024 **Next Payment Date** 22/07/2024

31/05/2024

until



Late Recoveries

End of Period







Compartment German Auto Loans 12

Monthly Investor Report

Reporting Date: June 11, 2024 Payment Date: June 20, 2024

Period No.: 15

Monthly Period: May, 2024

Interest Period: May 21, 2024 to June 20, 2024

= 30 days

18,194.09

618,938,643.95

5. Portfolio Information

current period prior period Aggregate outstanding principal **Outstanding receivables (in EUR)** Aggregate outstanding principal balance balance **Beginning of period** 618,938,643.95 644,357,258.51 15,170,209.70 Scheduled principal payments 14,628,273.13 6,593,382.67 8,748,920.24 Prepayment* principal Prepayments* number of contracts 400 496 1,223,766.24 1,378,884.20 Repurchases* principal 57 70 Repurchases* number of contracts **Total principal collections** 22,445,422.04 25,298,014.14 1,963,949.50 2,040,486.62 **Total interest collections Defaulted Amounts** 297,746.17 201,643.20 Recoveries 81,836.35 81,042.78

| Current prepayment rate (annualised) in % | 12.33 | 15.47 |
|---|-------|-------|
|---|-------|-------|

32,415.77

596,277,312.09

^{*} Prepayments are defined as all contracts that are early settled by the borrower and repurchases are defined as all contracts that are repurchased due to modification of contract.









Monthly Investor Report

Reporting Date: June 11, 2024 Payment Date: June 20, 2024 15

Period No.:

Monthly Period: May, 2024

Interest Period: May 21, 2024 to June 20, 2024

= 30 days

6. Reserves

| Cash Reserve | in EUR |
|---|--------------|
| Outstanding cash reserve beginning of period | 9,751,000.00 |
| Interest on cash reserve - previous period | 0.00 |
| Required cash reserve | 9,751,000.00 |
| Outstanding cash reserve end of period | 9,751,000.00 |
| Reserves | in EUR |
| Outstanding Commingling Reserve end of period | 0.00 |
| Outstanding Servicing Reserve end of period | 0.00 |

| Triggers* | | | | | | | | | | | |
|-------------------------------|-------------------------|-----------|------------|------------|----------------|----------------|--|--|--|--|--|
| | Required Rating BMW AG | | | | | | | | | | |
| Reserves | | Fitch | S&P | Moody's | DBRS | Trigger Breach | | | | | |
| Commingling/Servicing Reserve | Long Term Short Term | BBB F2 | N/A N/A | N/A N/A | BBB low N/A | no no | | | | | |

| Current Rating BMW AG | | | | | | | | |
|------------------------|-----|-----|-----|-----|--|--|--|--|
| Fitch S&P Moody's DBRS | | | | | | | | |
| Long Term | N/A | А | A2 | N/A | | | | |
| Short Term | N/A | A-1 | P-1 | N/A | | | | |

^{*} Breach of this trigger in conjunction with any other event as set out in the Servicing Agreement and/or the Receivables Purchase Agreement will oblige BMW Bank GmbH to post additional cash collateral or change the sweep frequency (from the collections account to the issuer account) from monthly to daily.

The Reserves will be adjusted on a monthly basis and shall be deposited in the Issuer Account and exclusively reserved to cover risks.









Monthly Investor Report

Reporting Date: June 11, 2024 Payment Date: June 20, 2024

Period No.: 15

0.19

Monthly Period: May, 2024

Interest Period: May 21, 2024 to June 20, 2024

= 30 days

7. Performance Data

Aggregate outstanding notes balance

61-90 days past due current period

 Beginning of period (in EUR)
 613,339,746.24

 End of period (in EUR)
 590,427,261.99

| Ratios | | |
|--|--------------|--------|
| 31- 60 days past due | (in EUR) | (in %) |
| 31- 60 days past due period before previous period | 1,582,228.41 | 0.25 |
| 31- 60 days past due previous period | 1,817,972.70 | 0.29 |
| 31- 60 days past due current period | 1,285,261.18 | 0.22 |
| 61- 90 days past due | (in EUR) | (in %) |
| 61- 90 days past due period before previous period | 480,419.03 | 0.07 |
| 61-90 days past due previous period | 854,457.95 | 0.14 |

| Cumulative Net Loss Ratio | Current ratio | |
|----------------------------------|---------------|--|
| Cumulative Net Loss Ratio (in %) | 0.11 | |

| Performance data | | |
|---|--------------|--|
| Number of contracts being 31 - 60 days delinquent | 61 | |
| Number of contracts being 61 - 90 days delinquent | 33 | |
| Balance of contracts being 31 - 60 days delinquent (in EUR) | 1,285,261.18 | |
| Balance of contracts being 61 - 90 days delinquent (in EUR) | 1,110,290.75 | |
| Defaulted amounts (in EUR) | 297,746.17 | |
| Cumulative defaulted amounts (in EUR) | 2,521,804.19 | |
| Recoveries (in EUR) | 81,836.35 | |
| Cumulative recoveries (in EUR) | 1,428,800.23 | |

1,110,290.75









Reporting Date: June 11, 2024 Payment Date: June 20, 2024

Period No.: 15

Monthly Period: May, 2024

Interest Period: May 21, 2024 to June 20, 2024

= 30 days

8. Defaulted Amount & Recovery Amount

| Collection Period | No. of Defaulted Agreements in Collection Period | Defaulted Amount in Collection Period (in EUR) | Cumulative Defaulted Amount since Initial Cut-Off Date (in EUR) | Cumulative Amount of Purchased Receivables (in EUR) | Cumulative Gross Loss Ratio (in %) | Recovery Amount in Collection Period (in EUR) | Cumulative Recoveries since Initial Cut-Off Date (in EUR) | Cumulative Net Losses (in EUR) | Cumulative Net Loss Ratio (in %) |
|----------------------|--|--|--|--|--|---|--|--------------------------------------|---|
| Feb - 23 | 0 | n/a | n/a | 975,099,750.83 | n/a | n/a | n/a | n/a | n/a |
| Mar - 23 | 5 | 13.12 | 13.12 | 975,099,750.83 | 0.00 | 0.00 | 0.00 | 13.12 | 0.00 |
| Apr - 23 | 2 | 7.85 | 20.97 | 975,099,750.83 | 0.00 | 0.00 | 0.00 | 20.97 | 0.00 |
| May - 23 | 9 | 35.85 | 56.82 | 975,099,750.83 | 0.00 | 0.00 | 0.00 | 56.82 | 0.00 |
| June - 23 | 18 | 94,448.12 | 94,504.94 | 975,099,750.83 | 0.01 | 91,360.61 | 91,360.61 | 3,144.33 | 0.00 |
| July - 23 | 17 | 243,827.04 | 338,331.98 | 975,099,750.83 | 0.03 | 180,518.89 | 271,879.50 | 66,452.48 | 0.01 |
| Aug - 23 | 8 | 52,378.99 | 390,710.97 | 975,099,750.83 | 0.04 | 40,769.97 | 312,649.47 | 78,061.50 | 0.01 |
| Sept - 23 | 8 | 154,598.55 | 545,309.52 | 975,099,750.83 | 0.06 | 93,197.06 | 405,846.53 | 139,462.99 | 0.01 |
| Oct - 23 | 13 | 143,315.87 | 688,625.39 | 975,099,750.83 | 0.07 | 102,111.14 | 507,957.67 | 180,667.72 | 0.02 |
| Nov - 23 | 17 | 116,580.89 | 805,206.28 | 975,099,750.83 | 0.08 | 69,863.01 | 577,820.68 | 227,385.60 | 0.02 |
| Dec - 23 | 17 | 220,520.32 | 1,025,726.60 | 975,099,750.83 | 0.11 | 173,435.53 | 751,256.21 | 274,470.39 | 0.03 |
| Jan - 24 | 18 | 370,804.66 | 1,396,531.26 | 975,099,750.83 | 0.14 | 229,828.34 | 981,084.55 | 415,446.71 | 0.04 |
| Feb - 24 | 16 | 173,182.87 | 1,569,714.13 | 975,099,750.83 | 0.16 | 82,364.12 | 1,063,448.67 | 506,265.46 | 0.05 |
| Mar - 24 | 25 | 452,700.69 | 2,022,414.82 | 975,099,750.83 | 0.21 | 202,472.43 | 1,265,921.10 | 756,493.72 | 0.08 |
| Apr - 24 | 19 | 201,643.20 | 2,224,058.02 | 975,099,750.83 | 0.23 | 81,042.78 | 1,346,963.88 | 877,094.14 | 0.09 |
| May - 24 | 21 | 297,746.17 | 2,521,804.19 | 975,099,750.83 | 0.26 | 81,836.35 | 1,428,800.23 | 1,093,003.96 | 0.11 |









Reporting Date: June 11, 2024 Payment Date: June 20, 2024

Period No.: 15

Monthly Period: May, 2024

Interest Period: May 21, 2024 to June 20, 2024

= 30 days

9. Defaulted Amount & Recovery Amount - Loan Level Data

Applicable only if loans have defaulted. Does not include defaulted amounts less than 10.00 EUR.

| | Month / Year of Default | Month / Year of Loan Origination | Initial Principal Balance (in EUR) | Principal Balance of Loan at Default | Recovery Total (in EUR) | Principal Balance End of Period (in EUR) | Object Type (new / used) | Vehicle Series | Customer Type (private / commercial) | Out of Deal (Month / Year) |
|----|----------------------------|--|--|---|----------------------------|---|-----------------------------------|-----------------------------------|---|----------------------------------|
| | | | | (in EUR) | | | | | | |
| 1_ | June - 23 | Nov - 21 | 11.993.34 | 11.759.50 | 11.369.61 | 414.58 | Used | MINI | Commercial | |
| 2 | June - 23 | June - 22 | 82.601.15 | 82.601.15 | 81.747.30 | 853.85 | New | X7 Series | Private | |
| 3 | Aua - 23 | Sept - 22 | 6.624.71 | 6.472.23 | 4.303.00 | 2.169.23 | Used | 1 Series | Private | |
| 4 | Aua - 23 | Julv - 22 | 19.754.82 | 19.754.82 | 16.441.37 | 3.313.45 | Used | MINI | Private | |
| 5 | Sept - 23 | Mar - 22 | 46.330.77 | 45.089.89 | 27.066.34 | 18.023.55 | New | X1 Series | Commercial | |
| 6 | Sept - 23 | Apr - 22 | 38.530.41 | 38.530.41 | 27.710.08 | 10.820.33 | New | 3 Series | Commercial | |
| 7 | Sept - 23 | Oct - 22 | 59.496.35 | 58.261.20 | 35.688.03 | 22.573.17 | New | X4 Series | Commercial | |
| 8 | Oct - 23 | June - 20 | 18.005.16 | 17.601.24 | 12.241.00 | 5.360.24 | New | Other BMW Group | Private | |
| 9 | Oct - 23 | Dec - 22 | 59.178.39 | 45.773.81 | 45.773.81 | 0.00 | New | X3 Series | Commercial | |
| 10 | Oct - 23 | Mav - 22 | 18.095.26 | 7.069.84 | 2.156.33 | 4.913.51 | Used | MINI | Commercial | |
| 11 | Oct - 23 | Dec - 22 | 27.991.38 | 5.478.88 | -5.95 | 5.484.83 | New | 1 Series | Private | |
| 12 | Oct - 23 | Aua - 19 | 67.249.67 | 63.169.99 | 35.543.30 | 28.232.15 | New | 7 Series | Private | |
| 13 | Nov - 23 | Nov - 21 | 18.869.06 | 18.869.06 | 14.234.13 | 4.634.93 | Used | 1 Series | Private | |
| 14 | Dec - 23 | Mav - 20 | 4.072.28 | 3.199.48 | 3.199.48 | 0.00 | Used | 1 Series | Private | |
| 15 | Dec - 23 | Apr - 21 | 13.205.98 | 12.644.79 | 8.657.83 | 3.986.96 | New | Other BMW Group | Private | |
| 16 | Dec - 23 | Sept - 21 | 30.247.74 | 28.667.12 | 23.817.97 | 4.849.15 | Used | 7 Series | Commercial | |
| 17 | Dec - 23 | Nov - 22 | 24.408.57 | 23.603.98 | 15.669.00 | 7.934.98 | Used | 5 Series | Commercial | |
| 18 | Dec - 23 | Julv - 20 | 62.466.00 | 59.336.74 | 57.640.51 | 1.696.23 | New | Non BMW Group (incl. Motorcycles) | Private | |
| 19 | Jan - 24 | Julv - 22 | 37.851.51 | 37.851.51 | 30.641.00 | 7.210.51 | New | MINI | Private | |
| 20 | Jan - 24 | Jan - 20 | 15.425.73 | 14.435.20 | 0.00 | 14.435.20 | Used | MINI | Private | |
| 21 | Jan - 24 | Sept - 19 | 39.303.92 | 35.330.03 | 21.792.75 | 13.537.28 | New | X1 Series | Commercial | |
| 22 | Jan - 24 | Oct - 20 | 47.722.82 | 43.736.57 | 32.580.50 | 11.156.07 | New | X3 Series | Commercial | |
| 23 | Jan - 24 | Julv - 21 | 32.013.34 | 30.474.45 | 27.197.85 | 3.276.60 | Used | X6 Series | Commercial | |
| 24 | Jan - 24 | Oct - 22 | 46.091.16 | 42.345.27 | 26.864.00 | 15.481.27 | Used | 5 Series | Commercial | |
| 25 | Jan - 24 | Julv - 19 | 4.157.34 | 3.884.60 | 3.884.60 | 0.00 | Used | Non BMW Group (incl. Motorcycles) | Private | |
| 26 | Jan - 24 | Nov - 22 | 38.166.24 | 35.077.45 | 24.286.97 | 10.790.48 | Used | 5 Series | Commercial | |
| 27 | Jan - 24 | Feb - 22 | 50.582.34 | 49.240.19 | 46.256.15 | 2.984.04 | New | 4 Series | Private | |
| 28 | Jan - 24 | Mav - 21 | 11.058.72 | 10.655.62 | 9.191.00 | 1.464.62 | New | Other BMW Group | Private | |
| 29 | Jan - 24 | June - 20 | 25.334.51 | 24.223.65 | 18.678.19 | 5.545.46 | New | X2 Series | Private | |
| 30 | Jan - 24 | Apr - 22 | 43.508.78 | 39.952.73 | 37.794.29 | 2.158.44 | Used | Non BMW Group (incl. Motorcycles) | Commercial | |
| 31 | Feb - 24 | Mav - 22 | 12.519.50 | 10.831.08 | 10.831.08 | 0.00 | Used | MINI | Commercial | |
| 32 | Feb - 24 | Dec - 22 | 21.235.73 | 20.511.92 | 0.00 | 20.511.92 | Used | MINI | Commercial | |
| 33 | Feb - 24 | Nov - 20 | 16.444.81 | 15.764.10 | 1.121.66 | 14.642.44 | Used | 3 Series | Private | |
| 34 | Feb - 24 | Mav - 22 | 19.413.96 | 18.350.70 | 13.000.00 | 5.350.70 | Used | BMWi Series | Private | |
| 35 | Feb - 24 | Jan - 21 | 11.150.30 | 9.421.87 | 9.421.87 | 0.00 | Used | MINI | Commercial | |
| 36 | Feb - 24 | Dec - 22 | 8.649.45 | 8.012.95 | 0.00 | 8.012.95 | Used | Other BMW Group | Commercial | |
| 37 | Feb - 24 | Julv - 20 | 3.960.90 | 1.671.79 | 1.131.96 | 539.83 | Used | Other BMW Group | Commercial | |









Reporting Date: June 11, 2024 Payment Date: June 20, 2024

Period No.: 15

Monthly Period: May, 2024

Interest Period: May 21, 2024 to June 20, 2024

= 30 days

9. Defaulted Amount & Recovery Amount - Loan Level Data

Applicable only if loans have defaulted. Does not include defaulted amounts less than 10.00 EUR.

| | Month / Year of Default | Month / Year of Loan Origination | Initial Principal Balance (in EUR) | Principal Balance of Loan at Default | Recovery Total (in EUR) | Principal Balance End of Period (in EUR) | Object Type (new / used) | Vehicle Series | Customer Type (private / commercial) | Out of Deal (Month / Year) |
|----|----------------------------|--|--|---|----------------------------|---|-----------------------------------|-----------------------------------|---|----------------------------------|
| | | | | (in EUR) | | | | | | |
| 38 | Feb - 24 | Dec - 22 | 36.551.84 | 34.916.69 | 0.00 | 34.916.69 | New | 3 Series | Commercial | |
| 39 | Mar - 24 | June - 22 | 57.149.99 | 24.461.22 | 0.00 | 24.461.22 | New | X4 Series | Commercial | |
| 40 | Mar - 24 | Feb - 22 | 63.059.54 | 57.866.97 | 50.084.03 | 7.782.94 | New | X5 Series | Commercial | |
| 41 | Mar - 24 | Nov - 21 | 78.477.46 | 72.964.02 | 55.562.07 | 17.401.95 | New | X6 Series | Commercial | |
| 42 | Mar - 24 | June - 22 | 73.514.21 | 70.463.08 | 0.00 | 70.463.08 | New | X7 Series | Commercial | |
| 43 | Mar - 24 | Aua - 20 | 32.909.82 | 26.921.42 | 13.501.62 | 13.419.80 | New | Z Series | Commercial | |
| 44 | Mar - 24 | Feb - 21 | 17.384.01 | 10.648.34 | -46.42 | 10.694.76 | Used | Non BMW Group (incl. Motorcycles) | Commercial | |
| 45 | Mar - 24 | Aua - 20 | 24.174.15 | 22.952.40 | 0.00 | 22.952.40 | New | 1 Series | Private | |
| 46 | Mar - 24 | Nov - 22 | 62.423.54 | 58.193.50 | 38.829.55 | 19.363.95 | New | X5 Series | Commercial | |
| 47 | Mar - 24 | Aua - 20 | 51.704.76 | 2.025.12 | 0.00 | 2.025.12 | New | X5 Series | Private | |
| 48 | Mar - 24 | Apr - 21 | 7.022.16 | 5.711.07 | 4.405.08 | 1.305.99 | Used | 5 Series | Private | |
| 49 | Mar - 24 | Nov - 22 | 67.390.22 | 62.652.09 | 45.564.68 | 17.087.41 | New | X4 Series | Commercial | |
| 50 | Mar - 24 | Sept - 22 | 67.469.29 | 33.624.51 | 0.00 | 33.624.51 | New | 5 Series | Commercial | |
| 51 | Apr - 24 | Dec - 21 | 20.037.12 | 17.438.14 | 14.821.62 | 2.616.52 | Used | Non BMW Group (incl. Motorcycles) | Private | |
| 52 | Apr - 24 | Mav - 22 | 18.451.21 | 16.895.50 | 8.350.66 | 8.544.84 | Used | MINI | Commercial | |
| 53 | Apr - 24 | Sept - 19 | 9.352.11 | 8.956.49 | 0.00 | T | Used | 4 Series | Private | |
| 54 | Apr - 24 | Aua - 22 | 20.266.45 | 18.304.86 | 16.569.27 | 1.735.59 | Used | X1 Series | Private | |
| 55 | Apr - 24 | Apr - 21 | 92.572.80 | 89.366.39 | 54.368.05 | 34.998.34 | New | X5 Series | Commercial | |
| 56 | Apr - 24 | Oct - 22 | 36.003.63 | 33.266.82 | 24.523.70 | 8.743.12 | New | MINI | Commercial | |
| 57 | Mav - 24 | Sept - 22 | 38.790.10 | 19.368.17 | 0.00 | 19.368.17 | New | 2 Series | Commercial | |
| 58 | Mav - 24 | Nov - 20 | 24.722.35 | 19.999.15 | 400.00 | 19.599.15 | Used | 6 Series | Private | |
| 59 | Mav - 24 | June - 22 | 33.338.75 | 28.938.52 | 20.100.00 | 8.838.52 | Used | 5 Series | Private | |
| 60 | Mav - 24 | Nov - 20 | 27.388.73 | 25.714.07 | 0.00 | 25.714.07 | Used | X6 Series | Commercial | |
| 61 | Mav - 24 | Dec - 20 | 24.043.31 | 21.824.22 | 21,824,22 | | New | 3 Series | Private | |
| 62 | Mav - 24 | Nov - 20 | 7.327.26 | 6.230.35 | 2.938.08 | | Used | 3 Series | Private | |
| 63 | Mav - 24 | Oct - 21 | 4.699.32 | 3.283.09 | 3.283.09 | + | New | Non BMW Group (incl. Motorcycles) | Commercial | |
| 64 | Mav - 24 | Julv - 21 | 18.324.46 | 16.755.79 | 0.00 | | Used | 4 Series | Private | |
| 65 | Mav - 24 | Sept - 20 | 14.922.83 | 11.532.57 | 401.65 | + | Used | 5 Series | Private | |
| 66 | Mav - 24 | Sept - 20 | 8.348.85 | 3.984.07 | 682.66 | + | New | Other BMW Group | Private | |
| 67 | Mav - 24 | June - 22 | 29.116.71 | 27.088.46 | 0.00 | + | Used | X1 Series | Commercial | |
| 68 | Mav - 24 | Mar - 22 | 21.246.70 | 19.406.40 | 0.00 | + | Used | 1 Series | Private | |
| 69 | Mav - 24 | June - 21 | 6.589.96 | 6.382.91 | 0.00 | + | New | Other BMW Group | Commercial | |
| 70 | Mav - 24 | Dec - 20 | 32.875.56 | 30.954.25 | 0.00 | + | Used | X5 Series | Commercial | |
| 71 | Mav - 24 | Dec - 22 | 26.149.85 | 24.032.30 | 0.00 | + | Used | X5 Series | Commercial | |
| 72 | Julv - 23 | Apr - 22 | 100.077.77 | 100.077.77 | 72.799.47 | 27.278.30 | New | X7 Series | Commercial | Sept - |
| 73 | July - 23 | Oct - 22 | 61.361.53 | 60.891.29 | 52.526.19 | 8,365,10 | Used | 8 Series | Commercial | Oct - |
| 74 | July - 23 | Apr - 22 | 47.832.04 | 47.210.40 | | - | New | 2 Series | Commercial | Oct - |









Monthly Investor Report

Reporting Date: June 11, 2024 Payment Date: June 20, 2024

Period No.: 15

Monthly Period: May, 2024

Interest Period: May 21, 2024 to June 20, 2024

= 30 days

9. Defaulted Amount & Recovery Amount - Loan Level Data

Applicable only if loans have defaulted. Does not include defaulted amounts less than 10.00 EUR.

| | Month / Year of Default | Month / Year of Loan Origination | Initial Principal Balance (in EUR) | Principal Balance of Loan at Default (in EUR) | Recovery Total (in EUR) | Principal Balance End of Period (in EUR) | Object Type (new / used) | Vehicle Series | Customer Type (private / commercial) | Out of Deal (Month / Year) |
|----|----------------------------|--|--|---|----------------------------|---|-----------------------------------|-----------------------------------|---|----------------------------------|
| 75 | Aua - 23 | June - 21 | 26.578.44 | 25.653.93 | 20.372.61 | 5.281.32 | Used | X5 Series | Private | Nov - 23 |
| 76 | Sept - 23 | June - 22 | 13.225.32 | 13.126.71 | 5.093.81 | 8.032.90 | Used | Non BMW Group (incl. Motorcycles) | Commercial | Nov - 23 |
| 77 | Nov - 23 | Apr - 20 | 14.442.13 | 283.72 | 45.92 | 237.80 | Used | X3 Series | Private | Nov - 23 |
| 78 | Nov - 23 | Sept - 22 | 10.864.08 | 10.653.12 | 9.011.94 | 1.641.18 | Used | Non BMW Group (incl. Motorcycles) | Private | Jan - 24 |
| 79 | Nov - 23 | Oct - 22 | 60.070.56 | 58.597.03 | 33.214.08 | 25.382.95 | Used | X5 Series | Commercial | Feb - 24 |
| 80 | Dec - 23 | Sept - 22 | 17.181.64 | 15.747.97 | 12.973.33 | 2.774.64 | Used | MINI | Private | Feb - 24 |
| 81 | Dec - 23 | Dec - 22 | 30.517.44 | 30.029.79 | 19.869.31 | 10.160.48 | Used | Other BMW Group | Private | Feb - 24 |
| 82 | Julv - 23 | Oct - 22 | 36.363.41 | 35.325.31 | 30.620.75 | 4.704.56 | New | 3 Series | Private | Mar - 24 |
| 83 | Dec - 23 | Mar - 20 | 33.546.39 | 31.976.94 | 23.829.61 | 8.147.33 | Used | X6 Series | Commercial | Mar - 24 |
| 84 | Feb - 24 | Apr - 22 | 12.637.32 | 11.869.93 | 9.378.27 | 2.491.66 | Used | 2 Series | Private | May - 24 |









Monthly Investor Report

Reporting Date: June 11, 2024 Payment Date: June 20, 2024

Period No.: 15

Monthly Period: May, 2024

Interest Period: May 21, 2024 to June 20, 2024

= 30 days

10. Outstanding Note Balance

| 1. Note Balance | All Notes | Class A | Class B | |
|--|----------------|-----------------------|---------------|--|
| Initial Note Information | | | | |
| ISIN code | | XS2583638924 | XS2583641803 | |
| Currency | | EUR | EUR | |
| Legal final maturity | | Mar 2030 | Mar 2030 | |
| Rating (Fitch Moody's S&P DBRS) | | AAA I N/A I N/A I AAA | N/A I | |
| Initial notes aggregate principal outstanding balance in EUR | 975,100,000.00 | 900,000,000.00 | 75,100,000.00 | |
| Nominal amount per note in EUR | | 100,000.00 | 100,000.00 | |
| Initial number of notes per class in EUR | | 9,000 | 751 | |
| Current Note Information | | | | |
| Notes aggregate principal outstanding balance in EUR - BoP | 613,339,746.24 | 538,239,746.24 | 75,100,000.00 | |
| Available distribution amount in EUR | 34,559,878.55 | | | |
| Redemption per class in EUR | | 22,912,484.25 | 0,00 | |
| Redemption per note in EUR | | 2,545.83 | 0.00 | |
| Notes aggregate principal outstanding balance in EUR - EoP | 590,427,261.99 | 515,327,261.99 | 75,100,000.00 | |
| Current pool factor | | 0.57 | 1.00 | |

| 2. Payments to Investor per Note | Class A | Class B | |
|---|---------------|------------|--|
| Interest Type | Floating Rate | Fixed Rate | |
| Reference Rate | 1M_EURIBOR | NONE | |
| Actual Interest Rate | 3.817% | NONE | |
| Spread | 0.41% | 0.00% | |
| Coupon | 4.227% | 3.00% | |
| Day count fraction | Actual/360 | Actual/360 | |
| Interest days | 30 days | 30 days | |
| Principal outstanding per note in EUR - BoP | 59,804.42 | 100,000.00 | |
| Principal repayment per note in EUR | 2,545.83 | 0.00 | |
| Principal outstanding per note in EUR - EoP | 57,258.58 | 100,000.00 | |
| Interest payment per Note in EUR | 210.66 | 0.00 | |









Monthly Investor Report

Reporting Date: June 11, 2024 Payment Date: June 20, 2024

Period No.: 15

Monthly Period: May, 2024

Interest Period: May 21, 2024 to June 20, 2024

= 30 days

10. Outstanding Note Balance

| 3. Credit Enhancement | Initial Period (in EUR) | Initial CE (in %) | Current Period (in EUR) | Current CE (in %) |
|--|----------------------------|----------------------|----------------------------|----------------------|
| Class A | 900,000,000.00 | 8.70 | 515,327,261.99 | 15.21 |
| Class B | 75,100,000.00 | 1.00 | 75,100,000.00 | 2.62 |
| Cash Reserve (+ Overcollateralisation) | 9,751,000.00 | 0.00 | 15,601,050.10 | 0.00 |

BMW Bank GmbH complies with the retention requirement of a material net economic interest in accordance with article 6 of the Securitisation Regulation. A minimum of 5.0% of the net economic interest will be retained on an ongoing basis in form of retention of the Class B Notes and Subordinated Loan.

4. Clean-Up Call Option

If the current aggregate outstanding principal balance is less than 10% of the initial aggregate principal balance on the issue date or if all outstanding Class A notes are repaid in full, the seller will have the option under the receivables purchase agreement to demand from the issuer the resale of all outstanding purchased receivables.

Aggregate outstanding principal balance at end of period (in EUR) 596,277,312.09

Clean-Up option exercisable No









Reporting Date: June 11, 2024 Payment Date: June 20, 2024

Period No.: 15

Monthly Period: May, 2024

Interest Period: May 21, 2024 to June 20, 2024

= 30 days

11. Original Principal Balance

Initial Portfolio as of origination of contract

| Group (in EUR) (by Original Principal Balance) | Original Principal Balance (in EUR) | Original Principal Balance (in % of total) | Number of Contracts | Number of Contracts (in % of total) |
|---|--|---|------------------------|--|
| 0.00 - 5,000.00 | 4,057,467.85 | 0.35 | 1,046 | 2.25 |
| 5.000,01 - 10.000,00 | 41,427,270.99 | 3.57 | 5,232 | 11.26 |
| 10.000,01 - 15.000,00 | 96,894,714.46 | 8.35 | 7,632 | 16.43 |
| 15.000,01 - 20.000,00 | 141,894,848.63 | 12.23 | 8,069 | 17.37 |
| 20.000,01 - 25.000,00 | 151,504,081.84 | 13.06 | 6,729 | 14.48 |
| 25.000,01 - 30.000,00 | 146,382,896.39 | 12.62 | 5,320 | 11.45 |
| 30.000,01 - 35.000,00 | 121,428,875.69 | 10.47 | 3,741 | 8.05 |
| 35.000,01 - 40.000,00 | 96,434,505.70 | 8.31 | 2,572 | 5.54 |
| 40.000,01 - 45.000,00 | 68,996,720.65 | 5.95 | 1,627 | 3.50 |
| 45.000,01 - 50.000,00 | 51,270,084.34 | 4.42 | 1,078 | 2.32 |
| 50.000,01 - 55.000,00 | 40,966,077.34 | 3.53 | 779 | 1.68 |
| 55.000,01 - 60.000,00 | 30,783,497.43 | 2.65 | 534 | 1.15 |
| > 60.000,00 | 167,996,580.68 | 14.48 | 2,103 | 4.53 |
| Total | 1,160,037,621.99 | 100.00 | 46,462 | 100.00 |

Average: 24,967.45
Min: 1,500.00
Max: 281,722.25







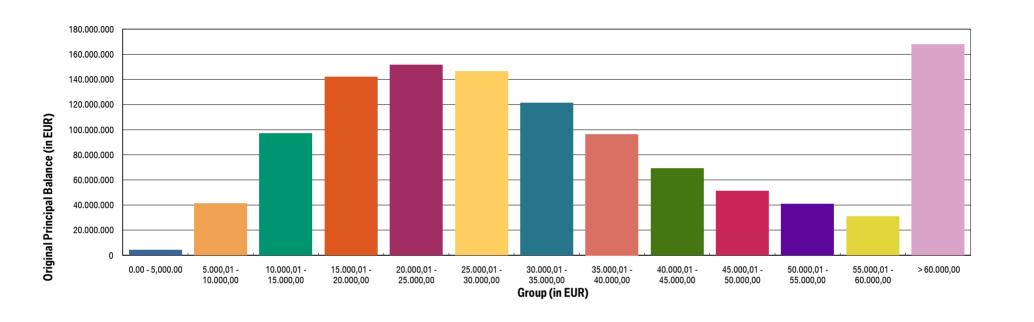


Reporting Date: June 11, 2024 Payment Date: June 20, 2024

Period No.: 15

Monthly Period: May, 2024

Interest Period: May 21, 2024 to June 20, 2024











Reporting Date: June 11, 2024 Payment Date: June 20, 2024

Period No.: 15

Monthly Period: May, 2024 Interest Period: May 21, 2024 to June 20, 2024

= 30 days

12. Aggregate Principal Balance

Initial Portfolio

| Group (in EUR) | Aggregate Outstanding Principal Balance (in EUR) | Aggregate Outstanding Principal Balance (in % of total) | Number of Contracts | Number of Contracts (in % of total) |
|-----------------------|--|---|------------------------|--|
| 0.00 - 5,000.00 | 11,883,394.44 | 1.22 | 3,640 | 7.83 |
| 5.000,01 - 10.000,00 | 57,728,672.28 | 5.92 | 7,622 | 16.40 |
| 10.000,01 - 15.000,00 | 104,129,323.70 | 10.68 | 8,341 | 17.95 |
| 15.000,01 - 20.000,00 | 130,488,059.45 | 13.38 | 7,481 | 16.10 |
| 20.000,01 - 25.000,00 | 130,747,732.34 | 13.41 | 5,846 | 12.58 |
| 25.000,01 - 30.000,00 | 119,021,975.96 | 12.21 | 4,346 | 9.35 |
| 30.000,01 - 35.000,00 | 94,659,599.76 | 9.71 | 2,928 | 6.30 |
| 35.000,01 - 40.000,00 | 67,761,452.99 | 6.95 | 1,815 | 3.91 |
| 40.000,01 - 45.000,00 | 47,460,103.18 | 4.87 | 1,120 | 2.41 |
| 45.000,01 - 50.000,00 | 37,646,995.65 | 3.86 | 796 | 1.71 |
| 50.000,01 - 55.000,00 | 30,073,008.88 | 3.08 | 574 | 1.24 |
| 55.000,01 - 60.000,00 | 24,469,853.11 | 2.51 | 427 | 0.92 |
| > 60.000,00 | 119,029,579.09 | 12.21 | 1,526 | 3.28 |
| Total | 975,099,750.83 | 100.00 | 46,462 | 100.00 |

Average: 20,987.04 Min: 181.31 Max: 250,749.09







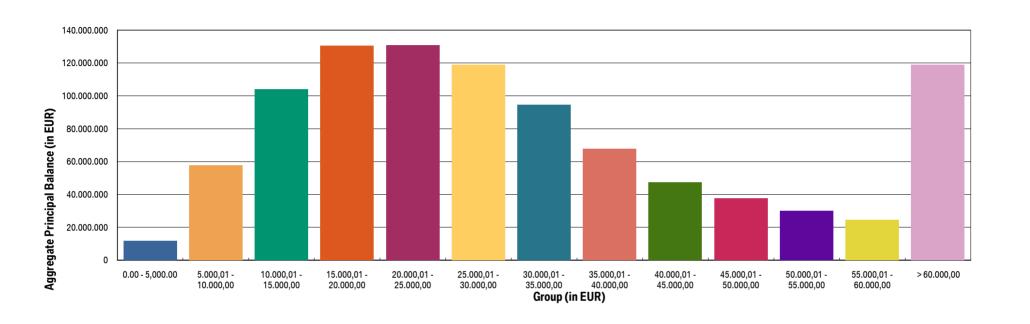


Reporting Date: June 11, 2024 Payment Date: June 20, 2024

Period No.: 15

Monthly Period: May, 2024

Interest Period: May 21, 2024 to June 20, 2024











Monthly Investor Report

Reporting Date: June 11, 2024 Payment Date: June 20, 2024

Period No.: 15

Monthly Period: May, 2024

Interest Period: May 21, 2024 to June 20, 2024

= 30 days

13. Aggregate Outstanding Principal Balance

Current Portfolio

| Group (in EUR) | Aggregate Outstanding Principal Balance (in EUR) | Aggregate Outstanding Principal Balance (in % of total) | Number of Contracts | Number of Contracts (in % of total) |
|-----------------------|--|---|------------------------|--|
| 0.00 - 5,000.00 | 10,434,112.02 | 1.75 | 6,063 | 17.48 |
| 5.000,01 - 10.000,00 | 43,740,227.12 | 7.34 | 5,746 | 16.57 |
| 10.000,01 - 15.000,00 | 77,717,393.85 | 13.03 | 6,226 | 17.95 |
| 15.000,01 - 20.000,00 | 93,223,659.36 | 15.63 | 5,359 | 15.45 |
| 20.000,01 - 25.000,00 | 87,944,034.93 | 14.75 | 3,929 | 11.33 |
| 25.000,01 - 30.000,00 | 72,963,538.73 | 12.24 | 2,675 | 7.71 |
| 30.000,01 - 35.000,00 | 47,397,187.19 | 7.95 | 1,469 | 4.24 |
| 35.000,01 - 40.000,00 | 35,330,468.66 | 5.93 | 947 | 2.73 |
| 40.000,01 - 45.000,00 | 24,957,838.39 | 4.19 | 591 | 1.70 |
| 45.000,01 - 50.000,00 | 20,844,150.24 | 3.50 | 441 | 1.27 |
| 50.000,01 - 55.000,00 | 16,288,453.56 | 2.73 | 311 | 0.90 |
| 55.000,01 - 60.000,00 | 13,951,939.89 | 2.34 | 243 | 0.70 |
| > 60.000,00 | 51,484,308.15 | 8.63 | 686 | 1.98 |
| Total | 596,277,312.09 | 100.00 | 34,686 | 100.00 |

WA: 17,190.72
Min: 0.00
Max: 225,958.12







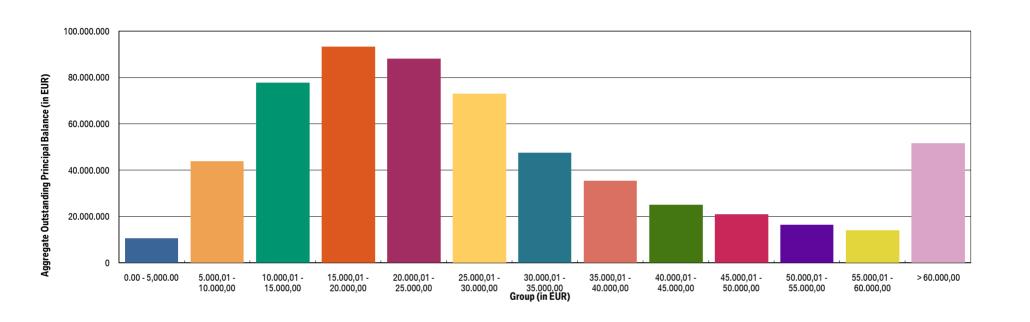


Reporting Date: June 11, 2024 Payment Date: June 20, 2024

Period No.: 15

Monthly Period: May, 2024

Interest Period: May 21, 2024 to June 20, 2024











Monthly Investor Report

Reporting Date: June 11, 2024 Payment Date: June 20, 2024

Period No.: 15

Monthly Period: May, 2024

Interest Period: May 21, 2024 to June 20, 2024

= 30 days

14. Down Payments

Current Portfolio

| Group (in EUR) | Aggregate Outstanding Principal Balance (in EUR) | Aggregate Outstanding Principal Balance (in % of total) | Number of Contracts | Number of Contracts (in % of total) |
|-----------------------|--|---|------------------------|--|
| No Down Payment | 151,334,223.18 | 25.38 | 10,295 | 29.68 |
| <=1000 | 6,650,467.21 | 1.12 | 546 | 1.57 |
| 1.000,01 - 2.000,00 | 18,158,772.29 | 3.05 | 1,416 | 4.08 |
| 2.000,01 - 3.000,00 | 27,070,411.99 | 4.54 | 1,968 | 5.67 |
| 3.000,01 - 4.000,00 | 25,235,986.90 | 4.23 | 1,809 | 5.22 |
| 4.000,01 - 5.000,00 | 52,518,387.74 | 8.81 | 3,267 | 9.42 |
| 5.000,01 - 6.000,00 | 24,986,869.61 | 4.19 | 1,575 | 4.54 |
| 6.000,01 - 7.000,00 | 23,932,820.12 | 4.01 | 1,424 | 4.11 |
| 7.000,01 - 8.000,00 | 26,095,993.62 | 4.38 | 1,525 | 4.40 |
| 8.000,01 - 9.000,00 | 13,760,841.60 | 2.31 | 738 | 2.13 |
| 9.000,01 - 10.000,00 | 53,287,203.11 | 8.94 | 2,788 | 8.04 |
| 10.000,01 - 11.000,00 | 9,019,502.30 | 1.51 | 470 | 1.36 |
| 11.000,01 - 12.000,00 | 12,964,612.46 | 2.17 | 694 | 2.00 |
| 12.000,01 - 13.000,00 | 11,039,984.50 | 1.85 | 531 | 1.53 |
| 13.000,01 - 14.000,00 | 9,215,151.08 | 1.55 | 410 | 1.18 |
| 14.000,01 - 15.000,00 | 29,316,900.17 | 4.92 | 1,356 | 3.91 |
| > 15.000,00 | 101,689,184.21 | 17.05 | 3,874 | 11.17 |
| Total | 596,277,312.09 | 100.00 | 34,686 | 100.00 |

Minimum Down Payment: 1.00
Maximum Down Payment: 165,000.00
Average Down Payment: 6,846.47
Average Down Payment (customers 9,736.24

that made a Down Payment)









Monthly Investor Report

Reporting Date: June 11, 2024 Payment Date: June 20, 2024

Period No.: 15

Monthly Period: May, 2024

Interest Period: May 21, 2024 to June 20, 2024

= 30 days

15. Borrower Concentration

| Borrower (Top 20) | Aggregate Outstanding Principal Balance (in EUR) | Aggregate Outstanding Principal Balance (in % of total) | Number of Contracts | Number of Contracts (in % of total) |
|----------------------|--|---|------------------------|--|
| 1 | 353,889.54 | 0.06 | 8 | 0.02 |
| 2 | 279,682.13 | 0.05 | 6 | 0.02 |
| 3 | 249,671.11 | 0.04 | 3 | 0.01 |
| 4 | 225,958.12 | 0.04 | 1 | 0.00 |
| 5 | 216,369.47 | 0.04 | 23 | 0.07 |
| 6 | 206,665.27 | 0.03 | | 0.01 |
| 7 | 203,427.64 | 0.03 | 1 | 0.00 |
| 8 | 191,629.90 | 0.03 | | 0.01 |
| 9 | 178,710.37 | 0.03 | | 0.00 |
| 10 | 176,954.66 | 0.03 | 1 | 0.00 |
| 11 | 174,091.03 | 0.03 | | 0.02 |
| 12 | 165,706.85 | 0.03 | | 0.00 |
| 13 | 164,091.65 | 0.03 | 2 | 0.01 |
| 14 | 158,218.54 | 0.03 | 2 | 0.01 |
| 15 | 154,680.18 | 0.03 | | 0.01 |
| 16 | 151,891.03 | 0.03 | | 0.00 |
| 17 | 151,242.48 | 0.03 | | 0.00 |
| 18 | 149,967.95 | 0.03 | | 0.01 |
| 19 | 147,604.95 | 0.02 | | 0.01 |
| 20 | 145,111.21 | 0.02 | 2 | 0.01 |
| Total | 3,845,564.08 | 0.64 | 74 | 0.21 |

| Total Portfol | lio Balance | 596,277,312.09 |
|---------------|-------------|----------------|
| | | |









Monthly Investor Report

Reporting Date: June 11, 2024 Payment Date: June 20, 2024

Period No.: 15

Monthly Period: May, 2024

Interest Period: May 21, 2024 to June 20, 2024

= 30 days

16. Geographical Distribution

Initial Portfolio

| Post code area | Aggregate Outstanding Principal Balance (in EUR) | Aggregate Outstanding Principal Balance (in % of total) | Number of Contracts | Number of contracts (in % of total) |
|------------------|--|---|------------------------|--|
| post code area 0 | 48,094,087.35 | 4.93 | 2,372 | 5.11 |
| post code area 1 | 57,890,982.37 | 5.94 | 2,533 | 5.45 |
| post code area 2 | 97,467,123.25 | 10.00 | 4,527 | 9.74 |
| post code area 3 | 90,665,266.82 | 9.30 | 4,395 | 9.46 |
| post code area 4 | 119,261,658.14 | 12.23 | 5,665 | 12.19 |
| post code area 5 | 113,564,845.90 | 11.65 | 5,455 | 11.74 |
| post code area 6 | 125,189,597.67 | 12.84 | 5,920 | 12.74 |
| post code area 7 | 112,901,332.90 | 11.58 | 5,675 | 12.21 |
| post code area 8 | 130,803,678.15 | 13.41 | 6,031 | 12.98 |
| post code area 9 | 79,261,178.28 | 8.13 | 3,889 | 8.37 |
| Total | 975,099,750.83 | 100.00 | 46,462 | 100.00 |









Reporting Date: June 11, 2024 Payment Date: June 20, 2024

Period No.: 15

Monthly Period: May, 2024

Interest Period: May 21, 2024 to June 20, 2024

= 30 days

16. Geographical Distribution

| Post code area | Aggregate Outstanding Principal Balance (in EUR) | Aggregate Outstanding Principal Balance (in % of total) | Number of Contracts | Number of Contracts (in % of total) |
|-----------------------|--|---|------------------------|--|
| post code area 0 | 29,803,876.81 | 5.00 | 1,786 | 5.15 |
| post code area 1 | 36,177,669.67 | 6.07 | 1,892 | 5.45 |
| post code area 2 | 60,093,227.59 | 10.08 | 3,427 | 9.88 |
| post code area 3 | 55,491,557.43 | 9.31 | 3,331 | 9.60 |
| post code area 4 | 71,508,515.31 | 11.99 | 4,183 | 12.06 |
| post code area 5 | 70,038,286.52 | 11.75 | 4,063 | 11.71 |
| post code area 6 | 78,282,913.63 | 13.13 | 4,482 | 12.92 |
| post code area 7 | 68,122,377.19 | 11.42 | 4,197 | 12.10 |
| post code area 8 | 77,774,685.13 | 13.04 | 4,422 | 12.75 |
| post code area 9 | 48,885,200.67 | 8.20 | 2,890 | 8.33 |
| post code area Others | 99,002.14 | 0.02 | 13 | 0.04 |
| Total | 596,277,312.09 | 100.00 | 34,686 | 100.00 |







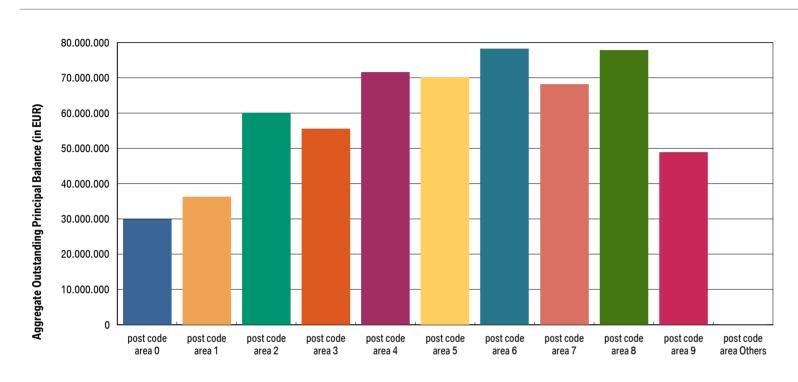


Reporting Date: June 11, 2024 Payment Date: June 20, 2024

Period No.: 15

Monthly Period: May, 2024

Interest Period: May 21, 2024 to June 20, 2024













Reporting Date: June 11, 2024 Payment Date: June 20, 2024

Period No.: 15

Monthly Period: May, 2024 Interest Period: May 21, 20

May 21, 2024 to June 20, 2024 = 30 days

17. Car Type & Customer Group

Initial Portfolio

| Car Type | Aggregate Outstanding Principal Balance (in EUR) | Aggregate Outstanding Principal Balance (in % of total) | Number of Contracts | Number of Contracts (in % of total) |
|----------|--|---|------------------------|--|
| New | 390,039,862.21 | 40.00 | 12,782 | 27.51 |
| Used | 585,059,888.62 | 60.00 | 33,680 | 72.49 |
| Total | 975,099,750.83 | 100.00 | 46,462 | 100.00 |

| Customer Group | Aggregate Outstanding Principal Balance (in EUR) | Aggregate Outstanding Principal Balance (in % of total) | Number of Contracts | Number of Contracts (in % of total) |
|--------------------|--|---|------------------------|--|
| Commercial | 292,529,904.57 | 30.00 | 9,300 | 20.02 |
| Private Individual | 682,569,846.26 | 70.00 | 37,162 | 79.98 |
| Total | 975,099,750.83 | 100.00 | 46,462 | 100.00 |

| Car Type | Aggregate Outstanding Principal Balance (in EUR) | Aggregate Outstanding Principal Balance (in % of total) | Number of Contracts | Number of Contracts (in % of total) |
|----------------------------|--|---|------------------------|--|
| New | 242,849,045.33 | 40.73 | 9,434 | |
| Used | 353,428,266.76 | 59.27 | 25,252 | 72.80 |
| Total | 596,277,312.09 | 100.00 | 34,686 | 100.00 |
| | | | | |
| Customer Group | Aggregate Outstanding Principal Balance (in EUR) | Aggregate Outstanding Principal Balance (in % of total) | Number of Contracts | Number of Contracts (in % of total) |
| Customer Group Commercial | Principal Balance | Principal Balance | | (in % of total) |
| | Principal Balance (in EUR) | Principal Balance (in % of total) | of Contracts 6,929 | (in % of total) |









Monthly Investor Report

Reporting Date: June 11, 2024 Payment Date: June 20, 2024

Period No.: 15

Monthly Period: May, 2024

Interest Period: May 21, 2024 to June 20, 2024

= 30 days

18. Fuel Type

| Fuel Type | Aggregate Outstanding Principal Balance (in EUR) | Aggregate Outstanding Principal Balance (in % of total) | Number of Contracts | Number of Contracts (in % of total) |
|-----------|--|---|------------------------|---|
| В | 303,493,675.96 | 50.90 | 18,565 | 53.52 |
| D | 220,482,955.09 | 36.98 | 12,839 | 37.01 |
| E | 10,405,631.65 | 1.75 | 454 | 1.31 |
| U | 22,831,076.66 | 3.83 | 1,524 | 4.39 |
| X | 23,233,437.25 | 3.90 | 861 | 2.48 |
| Υ | 15,830,535.48 | 2.65 | 443 | 1.28 |
| Total | 596,277,312.09 | 100.00 | 34,686 | 100.00 |

B = Petrol; D = Diesel; E = Electric; G = LPG, H = Hydrogen; M = Methane; T = Ethanol; X = Hybrid-Petrol; Y = Hybrid-Diesel; Z= Hydrogen-Electric; U = Undefined.









Reporting Date: June 11, 2024 Payment Date: June 20, 2024

Period No.: 15

Monthly Period: May, 2024

Interest Period: May 21, 2024 to June 20, 2024

= 30 days

19. Delinquencies

Initial Portfolio

| Days past due | Aggregate Outstanding Principal Balance (in EUR) | Aggregate Outstanding Principal Balance (in % of total) | Number of Contracts | Number of Contracts (in % of total) |
|---------------|--|---|------------------------|--|
| 1 - 30 | 0.00 | 0.00 | 0 | 0.00 |
| 31 - 60 | 0.00 | 0.00 | 0 | 0.00 |
| 61 - 90 | 0.00 | 0.00 | 0 | 0.00 |
| 91 - 120 | 0.00 | 0.00 | 0 | 0.00 |
| > 120 | 0.00 | 0.00 | 0 | 0.00 |
| Total | 0.00 | 0.00 | 0 | 0.00 |

| Days past due | Aggregate Outstanding Principal Balance (in EUR) | Aggregate Outstanding Principal Balance (in % of total) | Number of Contracts | Number of Contracts (in % of total) |
|---------------|--|---|------------------------|--|
| 1 - 30 | 8,899,677.52 | 1.49 | 384 | 1.11 |
| 31 - 60 | 1,285,261.18 | 0.22 | 61 | 0.18 |
| 61 - 90 | 1,110,290.75 | 0.19 | 33 | 0.10 |
| 91 - 120 | 672,286.35 | 0.11 | 26 | 0.07 |
| > 120 | 659,616.75 | 0.11 | 20 | 0.06 |
| Total | 12,627,132.55 | 2.12 | 524 | 1.51 |









Monthly Investor Report

Reporting Date: June 11, 2024 Payment Date: June 20, 2024

Period No.: 15

Monthly Period: May, 2024

Interest Period: May 21, 2024 to June 20, 2024

= 30 days

20. Delinquencies Analysis

| Monthly Period | Performing (in EUR) | 31-60 days past due (in EUR) | 61-90 days past due (in EUR) | 91-120 days past due (in EUR) | >120 days past due (in EUR) |
|----------------|------------------------|---------------------------------|---------------------------------|----------------------------------|--------------------------------|
| Mar - 23 | 949,796,023.32 | 0.00 | 0.00 | 0.00 | 0.00 |
| Apr - 23 | 925,408,616.53 | 289,216.43 | 0.00 | 0.00 | 0.00 |
| May - 23 | 899,304,697.66 | 321,221.32 | 267,008.55 | 0.00 | 0.00 |
| June - 23 | 870,381,523.60 | 620,140.53 | 104,152.31 | 151,156.90 | 0.00 |
| July - 23 | 843,903,456.53 | 544,660.15 | 237,724.39 | 96,885.08 | 51,079.13 |
| Aug - 23 | 816,295,745.58 | 1,072,580.11 | 202,384.06 | 81,658.89 | 128,209.39 |
| Sept - 23 | 790,704,866.31 | 951,698.13 | 487,940.41 | 122,105.11 | 75,178.38 |
| Oct - 23 | 764,658,729.11 | 899,859.63 | 646,978.91 | 310,363.46 | 142,654.37 |
| Nov - 23 | 739,082,992.23 | 458,269.18 | 490,598.68 | 368,500.50 | 293,331.83 |
| Dec - 23 | 713,941,049.41 | 781,921.75 | 480,192.45 | 206,808.09 | 406,767.75 |
| Jan - 24 | 688,598,272.20 | 1,083,360.75 | 457,327.04 | 292,189.12 | 387,418.57 |
| Feb - 24 | 665,628,987.11 | 1,395,972.53 | 359,351.84 | 328,061.11 | 519,643.95 |
| Mar - 24 | 641,545,039.19 | 1,582,228.41 | 480,419.03 | 174,766.73 | 574,805.15 |
| Apr - 24 | 615,346,639.94 | 1,817,972.70 | 854,457.95 | 330,972.93 | 588,600.43 |
| May - 24 | 592,549,857.06 | 1,285,261.18 | 1,110,290.75 | 672,286.35 | 659,616.75 |









Reporting Date: June 11, 2024 Payment Date: June 20, 2024

Period No.: 15

Monthly Period: May, 2024

Interest Period: May 21, 2024 to June 20, 2024

= 30 days

21. Seasoning

Initial Portfolio

| Group (in months) | Aggregate Outstanding Principal Balance (in EUR) | Aggregate Outstanding Principal Balance (in % of total) | Number of Contracts | Number of Contracts (in % of total) |
|----------------------|--|---|------------------------|--|
| <= 6 | 327,236,611.03 | 33.56 | 12,363 | 26.61 |
| > 6 - <= 12 | 267,785,538.58 | 27.46 | 11,671 | 25.12 |
| > 12 - <= 24 | 220,610,073.41 | 22.62 | 12,531 | 26.97 |
| > 24 - <= 36 | 146,371,512.90 | 15.01 | 9,048 | 19.47 |
| > 36 - <= 42 | 8,377,757.20 | 0.86 | 523 | 1.13 |
| > 42 - <= 48 | 4,541,469.31 | 0.47 | 319 | 0.69 |
| > 48 - <= 53 | 176,788.40 | 0.02 | 7 | 0.02 |
| > 53 | 0.00 | 0.00 | 0 | 0.00 |
| Total | 975,099,750.83 | 100.00 | 46,462 | 100.00 |

WA Seasoning (in months): 12.72
Min (in months): 2.00
Max (in months): 49.00









Monthly Investor Report

Reporting Date: June 11, 2024 Payment Date: June 20, 2024

Period No.: 15

Monthly Period: May, 2024

Interest Period: May 21, 2024 to June 20, 2024

= 30 days

21. Seasoning

Current Portfolio

| Group (in months) | Aggregate Outstanding Principal Balance (in EUR) | Aggregate Outstanding Principal Balance (in % of total) | Number of Contracts | Number of Contracts (in % of total) |
|----------------------|--|---|------------------------|--|
| <= 6 | 0.00 | 0.00 | 0 | 0.00 |
| > 6 - <= 12 | 0.00 | 0.00 | 0 | 0.00 |
| > 12 - <= 24 | 339,632,644.99 | 56.96 | 16,443 | 47.41 |
| > 24 - <= 36 | 177,167,382.67 | 29.71 | 11,814 | 34.06 |
| > 36 - <= 42 | 35,246,102.03 | 5.91 | 2,727 | 7.86 |
| > 42 - <= 48 | 33,489,420.68 | 5.62 | 2,654 | 7.65 |
| > 48 - <= 53 | 7,678,668.57 | 1.29 | 735 | 2.12 |
| > 53 | 3,063,093.15 | 0.51 | 313 | 0.90 |
| Total | 596,277,312.09 | 100.00 | 34,686 | 100.00 |

WA Seasoning (in months): 26.04
Min (in months): 17.00
Max (in months): 63.00









Monthly Investor Report

Reporting Date: June 11, 2024 Payment Date: June 20, 2024

Period No.: 15

Monthly Period: May, 2024

Interest Period: May 21, 2024 to June 20, 2024

= 30 days

22. Remaining Term

Initial Portfolio

| Group (in months) | Aggregate Outstanding Principal Balance (in EUR) | Aggregate Outstanding Principal Balance (in % of total) | Number of Contracts | Number of Contracts (in % of total) |
|----------------------|--|---|------------------------|--|
| <= 6 | 22,572,461.26 | 2.31 | 2,167 | 4.66 |
| > 6 - <= 12 | 40,950,552.59 | 4.20 | 3,197 | 6.88 |
| > 12 - <= 24 | 145,844,895.71 | 14.96 | 9,908 | 21.32 |
| > 24 - <= 36 | 311,372,277.62 | 31.93 | 14,640 | 31.51 |
| > 36 - <= 42 | 106,334,178.58 | 10.90 | 4,519 | 9.73 |
| > 42 - <= 48 | 112,695,862.35 | 11.56 | 4,194 | 9.03 |
| > 48 - <= 53 | 106,031,501.62 | 10.87 | 3,633 | 7.82 |
| > 53 | 129,298,021.10 | 13.26 | 4,204 | 9.05 |
| Total | 975,099,750.83 | 100.00 | 46,462 | 100.00 |

WA Remaining Term (in months): 35.63
Min (in months): 3.00
Max (in months): 59.00









Monthly Investor Report

Reporting Date: June 11, 2024 Payment Date: June 20, 2024

Period No.: 15

Monthly Period: May, 2024

Interest Period: May 21, 2024 to June 20, 2024

= 30 days

22. Remaining Term

Current Portfolio

| Group (in months) | Aggregate Outstanding Principal Balance (in EUR) | Aggregate Outstanding Principal Balance (in % of total) | Number of Contracts | Number of Contracts (in % of total) |
|----------------------|--|---|------------------------|--|
| <= 6 | 45,753,096.94 | 7.67 | 6,875 | 19.82 |
| > 6 - <= 12 | 64,517,449.27 | 10.82 | 4,559 | 13.14 |
| > 12 - <= 24 | 193,262,168.42 | 32.41 | 10,983 | 31.66 |
| > 24 - <= 36 | 161,038,508.17 | 27.01 | 7,253 | 20.91 |
| > 36 - <= 42 | 109,887,401.29 | 18.43 | 4,226 | 12.18 |
| > 42 - <= 48 | 21,818,688.00 | 3.66 | 790 | 2.28 |
| > 48 - <= 53 | 0.00 | 0.00 | 0 | 0.00 |
| > 53 | 0.00 | 0.00 | 0 | 0.00 |
| Total | 596,277,312.09 | 100.00 | 34,686 | 100.00 |

WA Remaining Term (in months): 24.13
Min (in months): 0.00
Max (in months): 44.00







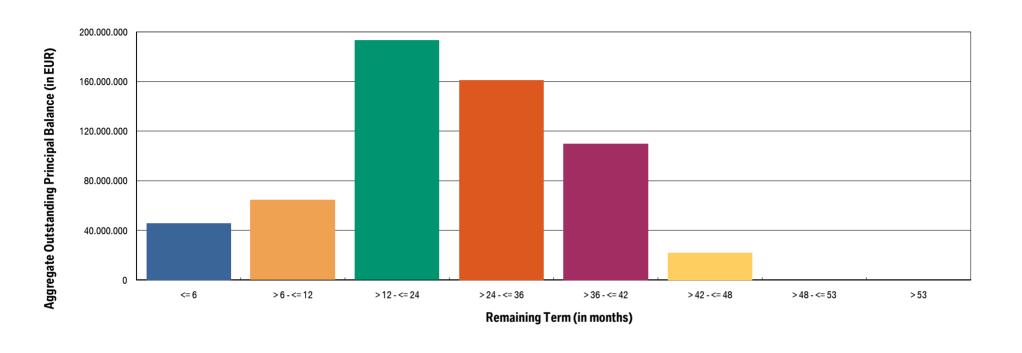


Reporting Date: June 11, 2024 Payment Date: June 20, 2024

Period No.: 15

Monthly Period: May, 2024

Interest Period: May 21, 2024 to June 20, 2024











Monthly Investor Report

Reporting Date: June 11, 2024 Payment Date: June 20, 2024

Period No.: 15

Monthly Period: May, 2024

Interest Period: May 21, 2024 to June 20, 2024

= 30 days

23. Original Term

Initial Portfolio

| Group (in months) | Aggregate Outstanding Principal Balance (in EUR) | Aggregate Outstanding Principal Balance (in % of total) | Number of Contracts | Number of Contracts (in % of total) |
|----------------------|--|---|------------------------|--|
| <= 6 | 0.00 | 0.00 | 0 | 0.00 |
| > 6 - <= 12 | 197,631.56 | 0.02 | 76 | 0.16 |
| > 12 - <= 24 | 30,228,738.48 | 3.10 | 3,048 | 6.56 |
| > 24 - <= 36 | 319,144,423.81 | 32.73 | 17,068 | 36.74 |
| > 36 - <= 42 | 7,361,853.82 | 0.75 | 491 | 1.06 |
| > 42 - <= 48 | 198,113,105.25 | 20.32 | 9,186 | 19.77 |
| > 48 - <= 53 | 3,640,946.34 | 0.37 | 224 | 0.48 |
| > 53 | 416,413,051.57 | 42.70 | 16,369 | 35.23 |
| Total | 975,099,750.83 | 100.00 | 46,462 | 100.00 |

WA Original Term (in months): 48.35
Min (in months): 7.00
Max (in months): 102.00









Monthly Investor Report

Reporting Date: June 11, 2024 Payment Date: June 20, 2024

Period No.: 15

Monthly Period: May, 2024

Interest Period: May 21, 2024 to June 20, 2024

= 30 days

23. Original Term

Current Portfolio

| Group (in months) | Aggregate Outstanding Principal Balance (in EUR) | Aggregate Outstanding Principal Balance (in % of total) | Number of Contracts | Number of Contracts (in % of total) |
|----------------------|--|---|------------------------|--|
| <= 6 | 0.00 | 0.00 | 0 | 0.00 |
| > 6 - <= 12 | 0.00 | 0.00 | 0 | 0.00 |
| > 12 - <= 24 | 7,940,949.00 | 1.33 | 1,406 | 4.05 |
| > 24 - <= 36 | 161,435,202.90 | 27.07 | 11,075 | 31.93 |
| > 36 - <= 42 | 3,805,123.87 | 0.64 | 335 | 0.97 |
| > 42 - <= 48 | 127,962,999.44 | 21.46 | 7,551 | 21.77 |
| > 48 - <= 53 | 2,387,377.83 | 0.40 | 187 | 0.54 |
| > 53 | 292,745,659.05 | 49.10 | 14,132 | 40.74 |
| Total | 596,277,312.09 | 100.00 | 34,686 | 100.00 |

WA Original Term (in months): 50.26
Min (in months): 15.00
Max (in months): 102.00







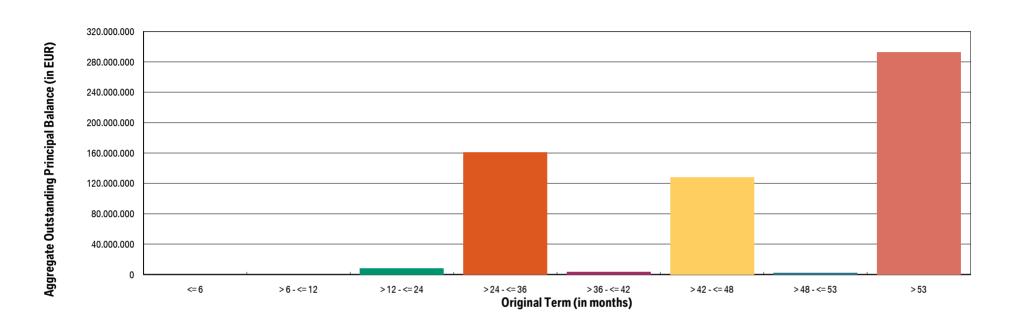


Reporting Date: June 11, 2024 Payment Date: June 20, 2024

Period No.: 15

Monthly Period: May, 2024

Interest Period: May 21, 2024 to June 20, 2024











Monthly Investor Report

Reporting Date: June 11, 2024 Payment Date: June 20, 2024

Period No.: 15

Monthly Period: May, 2024

Interest Period: May 21, 2024 to June 20, 2024

= 30 days

24. Vehicle Class

Initial Portfolio

| Group | Aggregate Outstanding Principal Balance (in EUR) | Aggregate Outstanding Principal Balance (in % of total) | Number of Contracts | Number of Contracts (in % of total) |
|--|--|---|------------------------|--|
| BMW 1 Series | 68,100,088.26 | 6.98 | 5,202 | 11.20 |
| BMW 2 Series | 80,131,283.87 | 8.22 | 4,147 | 8.93 |
| BMW 3 Series | 87,571,684.87 | 8.98 | 4,549 | 9.79 |
| BMW 4 Series | 61,001,528.73 | 6.26 | 2,142 | 4.61 |
| BMW 5 Series | 106,264,966.03 | 10.90 | 4,417 | 9.51 |
| BMW 6 Series | 7,861,291.27 | 0.81 | 287 | 0.62 |
| BMW 7 Series | 13,965,785.54 | 1.43 | 424 | 0.91 |
| BMW 8 Series | 12,692,023.29 | 1.30 | 174 | 0.37 |
| BMW X1 Series | 70,606,656.56 | 7.24 | 3,821 | 8.22 |
| BMW X2 Series | 21,808,922.51 | 2.24 | 951 | 2.05 |
| BMW X3 Series | 77,670,299.93 | 7.97 | 2,831 | 6.09 |
| BMW X4 Series | 27,731,815.34 | 2.84 | 901 | 1.94 |
| BMW X5 Series | 73,532,408.11 | 7.54 | 1,766 | 3.80 |
| BMW X6 Series | 26,148,002.73 | 2.68 | 571 | 1.23 |
| BMW X7 Series | 12,925,770.25 | 1.33 | 178 | 0.38 |
| BMW Z Series | 15,715,164.12 | 1.61 | 514 | 1.11 |
| BMWi Series | 7,834,612.91 | 0.80 | 320 | 0.69 |
| MINI | 122,586,846.39 | 12.57 | 7,672 | 16.51 |
| Non BMW Group Models (incl. Motorcycles) | 41,250,416.97 | 4.23 | 2,128 | 4.58 |
| Other BMW Group (incl. Motorcycles) | 39,700,183.15 | 4.07 | 3,467 | 7.46 |
| Total | 975,099,750.83 | 100.00 | 46,462 | 100.00 |









Monthly Investor Report

Reporting Date: June 11, 2024 Payment Date: June 20, 2024

Period No.: 15

Monthly Period: May, 2024

Interest Period: May 21, 2024 to June 20, 2024

= 30 days

24. Vehicle Class

| Group | Aggregate Outstanding Principal Balance (in EUR) | Aggregate Outstanding Principal Balance (in % of total) | Number of Contracts | Number of Contracts (in % of total) |
|--|--|---|------------------------|--|
| BMW 1 Series | 40,307,504.41 | 6.76 | 3,805 | 10.97 |
| BMW 2 Series | 48,585,698.77 | 8.15 | 3,121 | 9.00 |
| BMW 3 Series | 53,407,033.63 | 8.96 | 3,362 | 9.69 |
| BMW 4 Series | 37,699,216.18 | 6.32 | 1,599 | 4.61 |
| BMW 5 Series | 65,211,550.09 | 10.94 | 3,409 | 9.83 |
| BMW 6 Series | 4,553,900.82 | 0.76 | 215 | 0.62 |
| BMW 7 Series | 8,225,782.27 | 1.38 | 299 | 0.86 |
| BMW 8 Series | 7,321,357.59 | 1.23 | 127 | 0.37 |
| BMW X1 Series | 44,268,846.86 | 7.42 | 2,938 | 8.47 |
| BMW X2 Series | 14,001,498.62 | 2.35 | 768 | 2.21 |
| BMW X3 Series | 49,849,847.56 | 8.36 | 2,180 | 6.28 |
| BMW X4 Series | 17,093,119.24 | 2.87 | 676 | 1.95 |
| BMW X5 Series | 46,386,472.30 | 7.78 | 1,342 | 3.87 |
| BMW X6 Series | 15,877,339.94 | 2.66 | 424 | 1.22 |
| BMW X7 Series | 7,394,602.52 | 1.24 | 130 | 0.37 |
| BMW Z Series | 9,340,380.74 | 1.57 | 370 | 1.07 |
| BMWi Series | 4,718,872.76 | 0.79 | 243 | 0.70 |
| MINI | 76,375,133.90 | 12.81 | 5,804 | 16.73 |
| Non BMW Group Models (incl. Motorcycles) | 24,707,048.29 | 4.14 | 1,564 | 4.51 |
| Other BMW Group (incl. Motorcycles) | 20,952,105.60 | 3.51 | 2,310 | 6.66 |
| Total | 596,277,312.09 | 100.00 | 34,686 | 100.00 |









Monthly Investor Report

Reporting Date: June 11, 2024 Payment Date: June 20, 2024

Period No.: 15

Monthly Period: May, 2024

Interest Period: May 21, 2024 to June 20, 2024

= 30 days

25. Payment Type

Initial Portfolio:

| Group | Aggregate Outstanding Principal Balance (in EUR) | Aggregate Outstanding Principal Balance (in % of total) | Number of Contracts | Number of Contracts (in % of total) |
|--------------|--|---|------------------------|--|
| Direct debit | 973,586,738.42 | 99.84 | 46,391 | 99.85 |
| Self payment | 1,513,012.41 | 0.16 | 71 | 0.15 |
| Total | 975,099,750.83 | 100.00 | 46,462 | 100.00 |

| Group | Aggregate Outstanding Principal Balance (in EUR) | Aggregate Outstanding Principal Balance (in % of total) | Number of Contracts | Number of Contracts (in % of total) |
|--------------|--|---|------------------------|--|
| Direct debit | 591,120,962.55 | 99.14 | 34,450 | 99.32 |
| Self payment | 5,156,349.54 | 0.86 | 236 | 0.68 |
| Total | 596,277,312.09 | 100.00 | 34,686 | 100.00 |









Monthly Investor Report

Reporting Date: June 11, 2024 Payment Date: June 20, 2024

Period No.: 15

Monthly Period: May, 2024

Interest Period: May 21, 2024 to June 20, 2024

= 30 days

26. Interest Rates

| | | Weighted Average Nominal Interest Rate (in %) |
|---|----------------|---|
| Aggregate Outstanding Principal Balance (Initial) | 975,099,750.83 | 3.82 |
| Aggregate Outstanding Principal Balance | 596,277,312.09 | 3.85 |









Monthly Investor Report

Reporting Date: June 11, 2024 Payment Date: June 20, 2024

Period No.: 15

Monthly Period: May, 2024

Interest Period: May 21, 2024 to June 20, 2024

= 30 days

27. Credit Type

Initial Portfolio

| Credit Type | Aggregate Outstanding Principal Balance (in EUR) | Aggregate Outstanding Principal Balance (in % of total) | Number of Contracts | Number of Contracts (in % of total) |
|-----------------------|--|---|------------------------|--|
| Balloon | 961,814,765.57 | 98.64 | 44,739 | 96.29 |
| Equal Instalment Loan | 13,284,985.26 | 1.36 | 1,723 | 3.71 |
| Total | 975,099,750.83 | 100.00 | 46,462 | 100.00 |

| Credit Type | Aggregate Outstanding Principal Balance (in EUR) | Aggregate Outstanding Principal Balance (in % of total) | Number of Contracts | Number of Contracts (in % of total) |
|-----------------------|--|---|------------------------|--|
| Balloon | 590,779,810.04 | 99.08 | 33,522 | 96.64 |
| Equal Instalment Loan | 5,497,502.05 | 0.92 | 1,164 | 3.36 |
| Total | 596,277,312.09 | 100.00 | 34,686 | 100.00 |









Monthly Investor Report

Reporting Date: June 11, 2024 Payment Date: June 20, 2024

Period No.: 15

Monthly Period: May, 2024

Interest Period: May 21, 2024 to June 20, 2024

= 30 days

28. Contracts per Customer

Initial Portfolio

| Group | Aggregate Outstanding Principal Balance (in EUR) | Aggregate Outstanding Principal Balance (in % of total) | Number of Contracts | Number of Contracts (in % of total) |
|--------|--|---|------------------------|--|
| 1 | 931,116,557.37 | 95.49 | 44,997 | 96.85 |
| 2 - 4 | 38,110,887.21 | 3.91 | 1,273 | 2.74 |
| 5 - 7 | 2,440,020.75 | 0.25 | 70 | 0.15 |
| 8 - 10 | 979,368.69 | 0.10 | 26 | 0.06 |
| >10 | 2,452,916.81 | 0.25 | 96 | 0.21 |
| Total | 975,099,750.83 | 100.00 | 46,462 | 100.00 |

| Group | Aggregate Outstanding Principal Balance (in EUR) | Aggregate Outstanding Principal Balance (in % of total) | Number of Contracts | Number of Contracts (in % of total) |
|--------|--|---|------------------------|--|
| 1 | 576,789,375.20 | 96.73 | 33,873 | 97.66 |
| 2 - 4 | 17,508,156.26 | 2.94 | 720 | 2.08 |
| 5 - 7 | 1,235,430.59 | 0.21 | 54 | 0.16 |
| 8 - 10 | 527,980.57 | 0.09 | 16 | 0.05 |
| > 10 | 216,369.47 | 0.04 | 23 | 0.07 |
| Total | 596,277,312.09 | 100.00 | 34,686 | 100.00 |









Reporting Date: June 11, 2024 Payment Date: June 20, 2024

Period No.: 15

Monthly Period: May, 2024 Interest Period: May 21, 2024 to June 20, 2024

= 30 days

29. Amortisation

Initial Portfolio

| Period | Principal Balance (in EUR) |
|--------|----------------------------|
| | 975,099,750.83 |
| 1 | 962,245,877.65 |
| 2 | 949,351,254.35 |
| 3 | 932,366,208.15 |
| 4 | 914,821,567.27 |
| 5 | 897,230,890.89 |
| 6 | 878,446,016.84 |
| 7 | 860,381,566.82 |
| 8 | 842,796,409.62 |
| 9 | 825,270,555.60 |
| 10 | 807,419,764.99 |
| 11 | 789,688,110.98 |
| 12 | 773,278,354.71 |
| 13 | 755,815,331.25 |
| 14 | 737,019,884.09 |
| 15 | 718,348,058.65 |
| 16 | 699,304,152.57 |
| 17 | 679,758,987.39 |
| 18 | 661,174,916.37 |
| 19 | 642,384,045.76 |
| 20 | 622,755,108.40 |
| 21 | 603,879,008.11 |
| 22 | 584,312,549.83 |
| 23 | 566,731,153.36 |
| 24 | 551,079,760.53 |
| 25 | 529,771,190.31 |
| 26 | 507,656,838.99 |
| 27 | 484,098,048.53 |
| 28 | 460,413,126.21 |
| 29 | 435,522,121.08 |
| 30 | 411,652,588.19 |

| Period | Principal Balance in EUR | Reduction in EUR |
|--------|--------------------------|------------------|
| | 596,277,312.09 | |
| 1 | 577,749,231.68 | 18,528,080.41 |
| 2 | 562,335,713.32 | 15,413,518.36 |
| 3 | 547,479,761.57 | 14,855,951.75 |
| 4 | 532,859,682.19 | 14,620,079.38 |
| 5 | 516,939,288.45 | 15,920,393.74 |
| 6 | 501,665,789.02 | 15,273,499.43 |
| 7 | 485,897,647.07 | 15,768,141.95 |
| 8 | 471,452,706.40 | 14,444,940.67 |
| 9 | 458,622,005.23 | 12,830,701.17 |
| 10 | 441,253,904.69 | 17,368,100.54 |
| 11 | 423,377,933.86 | 17,875,970.83 |
| 12 | 403,911,283.98 | 19,466,649.88 |
| 13 | 384,544,396.07 | 19,366,887.91 |
| 14 | 364,051,815.85 | 20,492,580.22 |
| 15 | 344,301,021.55 | 19,750,794.30 |
| 16 | 324,448,516.44 | 19,852,505.11 |
| 17 | 303,478,202.84 | 20,970,313.60 |
| 18 | 280,676,938.84 | 22,801,264.00 |
| 19 | 255,507,495.40 | 25,169,443.44 |
| 20 | 245,802,981.90 | 9,704,513.50 |
| 21 | 237,449,035.24 | 8,353,946.66 |
| 22 | 228,183,466.40 | 9,265,568.84 |
| 23 | 216,973,662.26 | 11,209,804.14 |
| 24 | 205,403,733.85 | 11,569,928.41 |
| 25 | 193,062,244.57 | 12,341,489.28 |
| 26 | 180,493,088.51 | 12,569,156.06 |
| 27 | 168,539,023.73 | 11,954,064.78 |
| 28 | 157,014,056.21 | 11,524,967.52 |
| 29 | 144,312,669.85 | 12,701,386.36 |
| 30 | 132,401,198.79 | 11,911,471.06 |









Reporting Date: June 11, 2024 Payment Date: June 20, 2024 15

Period No.:

May, 2024 Monthly Period: Interest Period: May 21, 2024 to June 20, 2024

= 30 days

29. Amortisation

Initial Portfolio

| initiai Portfolio | |
|-------------------|----------------------------|
| Period | Principal Balance (in EUR) |
| 31 | 387,872,300.86 |
| 32 | 362,602,628.78 |
| 33 | 335,197,679.56 |
| 34 | 304,078,904.50 |
| 35 | 292,399,935.12 |
| 36 | 282,545,704.77 |
| 37 | 270,956,471.74 |
| 38 | 257,596,513.79 |
| 39 | 243,566,841.95 |
| 40 | 228,917,489.70 |
| 41 | 214,102,462.18 |
| 42 | 200,001,463.54 |
| 43 | 186,219,118.39 |
| 44 | 170,955,838.48 |
| 45 | 157,004,491.14 |
| 46 | 138,801,470.83 |
| 47 | 131,879,608.31 |
| 48 | 124,434,546.15 |
| 49 | 114,823,707.08 |
| 50 | 103,356,810.98 |
| 51 | 91,007,194.08 |
| 52 | 78,283,363.29 |
| 53 | 63,337,775.74 |
| 54 | 51,264,306.22 |
| 55 | 39,207,412.28 |
| 56 | 26,334,666.39 |
| 57 | 14,108,488.70 |
| 58 | 354.46 |
| 59 | 0.00 |

| Period | Principal Balance in EUR | Reduction in EUR |
|--------|--------------------------|------------------|
| 31 | 116,912,905.71 | 15,488,293.08 |
| 32 | 111,104,817.57 | 5,808,088.14 |
| 33 | 104,859,392.75 | 6,245,424.82 |
| 34 | 96,832,889.12 | 8,026,503.63 |
| 35 | 87,209,476.54 | 9,623,412.58 |
| 36 | 76,820,821.96 | 10,388,654.58 |
| 37 | 66,171,745.11 | 10,649,076.85 |
| 38 | 53,198,087.82 | 12,973,657.29 |
| 39 | 42,962,994.15 | 10,235,093.67 |
| 40 | 32,968,762.40 | 9,994,231.75 |
| 41 | 21,892,522.64 | 11,076,239.76 |
| 42 | 11,411,267.40 | 10,481,255.24 |
| 43 | 173.86 | 11,411,093.54 |
| 44 | 0.00 | 173.86 |
| 45 | 0.00 | 0.00 |
| 46 | 0.00 | 0.00 |
| 47 | 0.00 | 0.00 |
| 48 | 0.00 | 0.00 |
| 49 | 0.00 | 0.00 |
| 50 | 0.00 | 0.00 |
| 51 | 0.00 | 0.00 |
| 52 | 0.00 | 0.00 |
| 53 | 0.00 | 0.00 |
| 54 | 0.00 | 0.00 |
| 55 | 0.00 | 0.00 |
| 56 | 0.00 | 0.00 |
| 57 | 0.00 | 0.00 |
| 58 | 0.00 | 0.00 |
| 59 | 0.00 | 0.00 |









30. Priority of Payments

All values in EUR

| Available Distribution Amount | + | 34,559,878.55 |
|-------------------------------|---|---------------|
| Taxes | - | 0.00 |
| Trustee Payment | - | 0.00 |
| Senior Expenses | - | 454.30 |
| Swap Net Payment | - | 0.00 |
| Class A Interest | - | 1,895,940.00 |
| Cash Reserve | - | 9,751,000.00 |
| Class A Principal | - | 22,912,484.25 |
| Class B Interest | - | 0.00 |
| Class B Principal | - | 0.00 |
| Swap Termination Event | - | 0.00 |
| Subordinated Loan Interest | - | 0.00 |
| Subordinated Loan Principal | - | 0.00 |
| Seller | - | 0.00 |

Reporting Date: June 11, 2024 Payment Date: June 20, 2024

Period No.: 15

Monthly Period: May, 2024

Interest Period: May 21, 2024 to June 20, 2024









Reporting Date: June 11, 2024 Payment Date: June 20, 2024

Period No.: 15

Monthly Period: May, 2024

Interest Period: May 21, 2024 to June 20, 2024

= 30 days

31. Transaction Costs

| Cost Category (in EUR) | Class A | Class B | Subordinated Loan | Total |
|----------------------------------|---------------|--------------|-------------------|---------------|
| Senior Expenses | | | | 454.30 |
| Interest accrued for the Period | 1,895,940.00 | 187,750.00 | 47,267.97 | 2,130,957.97 |
| Interest payments for the Period | 1,895,940.00 | 0.00 | 0.00 | 1,895,940.00 |
| Cumulative Interest Payments | 35,932,320.00 | 0.00 | 0.00 | 35,932,320.00 |
| Unpaid Interest for the Period | 0.00 | 187,750.00 | 47,267.97 | 235,017.97 |
| Cumulative Unpaid Interest | 0.00 | 2,866,326.68 | 692,213.46 | 3,558,540.14 |









Reporting Date: June 11, 2024 Payment Date: June 20, 2024

Period No.: 15

Monthly Period: May, 2024

Interest Period: May 21, 2024 to June 20, 2024

= 30 days

32. Ratings

| | Fitch | S&P | Moodys | DBRS |
|-------------------------|-------|-----|--------|------|
| Notes - current ratings | | | | |
| Class A | AAA | N/A | N/A | AAA |
| Class B | N/A | N/A | N/A | N/A |

| | | | Fitch | S&P | Moodys | DBRS | Trigger Breached |
|-----------------------|----------------------------------|------------|-------|-----|--------|------|------------------|
| Transaction Parties - | current ratings | | | | | | |
| | BMW AG | long term | N/A | Α | A2 | N/A | no |
| | | short term | N/A | A-1 | P-1 | N/A | no |
| Issuer Account Bank: | The Bank of New York Mellon | long term | AA | N/A | N/A | N/A | no |
| | | short term | F1+ | N/A | N/A | N/A | no |
| Swap Provider: | Skandinaviska Enskilda Banken AB | long term | AA- | N/A | N/A | Α | no |
| | | short term | F1+ | N/A | N/A | N/A | no |

| | | | Fitch | S&P | Moodys | DBRS |
|-----------------------|----------------------------------|-------------------------|-----------|------------|------------|----------------|
| Transaction Parties - | required ratings | | | | | |
| | BMW AG | long term short term | BBB F2 | N/A N/A | N/A N/A | BBB low N/A |
| Issuer Account Bank: | The Bank of New York Mellon | long term short term | A F1 | N/A N/A | N/A N/A | A N/A |
| Swap Provider: | Skandinaviska Enskilda Banken AB | long term short term | A F1 | N/A N/A | N/A N/A | A N/A |









Monthly Investor Report

33. Swap Counterparty Data

| Swap Counterparty Data | |
|----------------------------|---|
| Swap counterparty provider | Skandinaviska Enskilda Banken AB (publ) |
| Swap termination event | No |

| Swap Data | |
|--|-----------------------------------|
| Swap type | Fixed floating interest rate swap |
| Notional amount (in EUR) | 538,239,746.24 |
| Fixed rate (in %) | 3.0700 |
| Floating rate (Euribor in %) | 3.8170 |
| Net swap payments (in EUR) (- from SPV / + to SPV) | 335,054.25 |

Reporting Date: June 11, 2024 Payment Date: June 20, 2024

Period No.: 15

Monthly Period: May, 2024

Interest Period: May 21, 2024 to June 20, 2024