









Monthly Investor Report

Index

- 1. Contact Information
- 2. Reporting Contact Details
- 3. Counterparty History & Noteworthy Transaction Events
- 4. Overview Dates
- 5. Deal Level Tests & Triggers
- 6. Portfolio Information
- 7. Reserves
- 8. Performance Data
- 9. Defaulted Amount & Recovery Amount
- 10. Defaulted Amount & Recovery Amount Loan Level Data
- 11. Outstanding Note Balance
- 12. Original Principal Balance
- 13. Aggregate Principal Balance
- 14. Aggregate Outstanding Principal Balance
- 15. Down Payments
- 16. Borrower Concentration
- 17. Geographical Distribution
- 18. Car Type & Customer Group
- 19. Fuel Type
- 20. Delinguencies
- 21. Delinguency Analysis
- 22. Seasoning
- 23. Remaining Term
- 24. Original Term
- 25. Vehicle Class
- 26. Payment Type
- 27. Interest Rates
- 28. Credit Type
- 29. Contracts per Customer
- 30. Replenishment Conditions
- 31. Amortisation
- 32. Priority of Payments
- 33. Transaction Costs
- 34. Ratings
- 35. Swap Counterparty Data

Reporting Date: June 11, 2024 Payment Date: June 20, 2024

Period No.: 3

Monthly Period: May, 2024

Interest Period: May 21, 2024 to June 20, 2024









Monthly Investor Report

1. Contact Information

Transaction Parties

Issuer: Bavarian Sky S.A.

Compartment German Auto Loans 13

287-289 route d'Arlon L-1150 Luxembourg

Luxembourg

Attn.: The Directors

LU-BavarianSky@intertrustgroup.com

+352 26 56 31 71

Corporate Administrator: Intertrust (Luxembourg) S.à r.l.

28 Boulevard F.W. Raiffeisen

L-2411 Luxembourg

Luxembourg

Attn.: BUO - Capital Markets

LU-BavarianSky@intertrustgroup.com

+352 26 44 91

Originator/Servicer: BMW Bank GmbH

Lilienthalallee 26 80939 Munich

Germany

Attn.: ABS Servicing Team abs.bmwgroup@bmw.de

Reporting Date: June 11, 2024 Payment Date: June 20, 2024

Period No.: 3

Monthly Period: May, 2024

Interest Period: May 21, 2024 to June 20, 2024









Monthly Investor Report

Reporting Date: June 11, 2024 Payment Date: June 20, 2024 3

Period No.:

Monthly Period: May, 2024

Interest Period: May 21, 2024 to June 20, 2024

= 30 days

1. Contact Information

Transaction Parties

Calculation Agent/Paying Agent

The Bank of New York Mellon

160 Queen Victoria Street

EC4V 4LA London **United Kingdom**

Attn.: BNYM Structured Finance Team 8

BNYM.Structured.Finance.Team.8@bnymellon.com

Trustee: BNY MELLON CORPORATE TRUSTEE SERVICES LIMITED

160 Queen Victoria Street

EC4V 4AL London **United Kingdom**

Attn.: BNYM Structured Finance Team 8

BNYM.Structured.Finance.Team.8@bnymellon.com

Issuer Account Bank: The Bank of New York Mellon

Friedrich-Ebert-Anlage 49, Messeturm

60327 Frankfurt am Main

Germany

Attn.: BNYM Structured Finance Team 8

BNYM.Structured.Finance.Team.8@bnymellon.com









Monthly Investor Report

1. Contact Information

Transaction Parties

Data Trustee:

The Bank of New York Mellon

Friedrich-Ebert-Anlage 49, Messeturm

60327 Frankfurt am Main

Germany

Attn.: BNYM Structured Finance Team 8

BNYM.Structured.Finance.Team.8@bnymellon.com

Swap Counterparty: ING Bank N.V.

Bijmerdreef 106

1102 CT Amsterdam

The Netherlands

Trade.Processing.Derivatives.AMS@asia.ing.com

Rating Agencies: DBRS Ratings GmbH

Neue Mainzer Straße 75

60311 Frankfurt am Main

Germany

eu.abs.surveillance@dbrsmorningstar.com

FITCH RATINGS LTD

30 North Colonnade, Canary Wharf

E14 5GN London

United Kingdom

ABSsurveillance@fitchratings.com

Reporting Date: June 11, 2024 Payment Date: June 20, 2024

Period No.: 3

Monthly Period: May, 2024

Interest Period: May 21, 2024 to June 20, 2024









Monthly Investor Report

2. Reporting Contact Details

Contact for Servicer Report (Portfolio related information in Investor Report)

Contact for Investor Reporting: BMW Bank GmbH

Lilienthalallee 26 80939 Munich Germany

Attn.: ABS Servicing Team abs.bmwgroup@bmw.de

Calculation Agent: The Bank of New York Mellon

160 Queen Victoria Street

EC4V 4LA London United Kingdom

BNYM.Structured.Finance.Team.8@bnymellon.com

Reporting Date: June 11, 2024 Payment Date: June 20, 2024

Period No.: 3

Monthly Period: May, 2024

Interest Period: May 21, 2024 to June 20, 2024









Monthly Investor Report

Reporting Date: June 11, 2024 Payment Date: June 20, 2024 Period No.: 3

Monthly Period: May, 2024

Interest Period: May 21, 2024 to June 20, 2024

= 30 days

3. Counterparty History & Notheworthy Transaction Events

Counterparty History (to be added if applicable)

None.

Noteworthy Transaction Events (to be added if applicable)

None.









Monthly Investor Report

Reporting Date: June 11, 2024 Payment Date: June 20, 2024 3

Period No.:

Monthly Period: May, 2024

Interest Period: May 21, 2024 to June 20, 2024

= 30 days

4. Overview Dates

Initial Cut-Off Date:	29/02/2024	Revolving Period End Date (including): 20/03/2025
Issue Date:	01/03/2024	Legal Maturity Date: 20/03/2032
Reporting Date	11/06/2024	
Investor Reporting Date	18/06/2024	
Interest Determination Date	16/05/2024	
Reporting Frequency:	monthly	
Monthly Period No. (since Issue Date):	3	(since Issue Date)
Payment Date:	20/06/2024	
Next Payment Date	22/07/2024	
Monthly Period:	01/05/2024	until 31/05/2024









Monthly Investor Report

Reporting Date: June 11, 2024 Payment Date: June 20, 2024 3

Period No.:

Monthly Period: May, 2024

Interest Period: May 21, 2024 to June 20, 2024

= 30 days

5. Deal Level Tests & Triggers

"Early Am	ortization Event" means the occurrence of any of the following events during the Revolving Period:	Trigger Value	Actual Value	Trigger Breached
(i)	as at any Cut-Off Date, the Cumulative Gross Loss Ratio exceeds 2.00 per cent for any Payment Date;	2.00%	0.00%	no
(ii)	as at any Payment Date, the 3 Month Rolling Average Delinquency Percentage exceeds 1.00 per cent;	1.00%	0.00%	no
(iii)	if after application of the Available Distribution Amount in accordance with the Pre-Enforcement Priority of Payments, the Excess Collection Amount paid to the Replenishment Ledger under item seventh of the Pre-Enforcement Priority of Payments on any Payment Date (when aggregated with any Additional Purchase Price paid on such Payment Date) would be lower than the Replenishment Available Amount;	yes	no	no
(iv)	on two consecutive Cut-Off Dates, the amount standing to the credit of the Replenishment Ledger exceeds 10.00 per cent of the Principal Balance;	10.00%	0.00%	no
(v)	the occurrence of an Issuer Event of Default; or	yes	no	no
(vi)	the occurrence of a Servicer Termination Event; or	yes	no	no









Monthly Investor Report

Reporting Date: June 11, 2024 Payment Date: June 20, 2024

Period No.: 3

Monthly Period: May, 2024

Interest Period: May 21, 2024 to June 20, 2024

= 30 days

6. Portfolio Information

current period prior period

Outstanding receivables (in EUR)

Aggregate outstanding principal

Aggregate outstanding principal

Outstanding receivables (in EUR)	Aggregate outstanding principal balance	Aggregate outstanding principal balance	
Beginning of period	750,199,969.94	750,199,981.78	
Scheduled principal payments	12,290,891.10	9,137,882.15	
Prepayment* principal	6,360,545.48	6,397,220.31	
Prepayments* number of contracts	314	345	
Repurchases* principal	2,459,240.52	4,430,079.18	
Repurchases* number of contracts	99	154	
Total principal collections	21,110,677.10	19,965,181.64	
Total interest collections	3,035,402.27	3,024,744.21	
Defaulted Amounts	15.08	17.25	
Recoveries	0.00	0.00	
Late Recoveries	0.00	0.00	
Additional Receivables amount	21,110,718.31	19,965,187.05	
End of Period	750,199,996.07	750,199,969.94	

Current prepayment rate (annualised) in %	9.87	9.88
---	------	------

^{*} Prepayments are defined as all contracts that are early settled by the borrower and repurchases are defined as all contracts that are repurchased due to modification of contract.









Reporting Date: June 11, 2024 Payment Date: June 20, 2024

Period No.: 3

Monthly Period: May, 2024

Interest Period: May 21, 2024 to June 20, 2024

= 30 days

7. Reserves

Cash Reserve	in EUR
Outstanding cash reserve beginning of period	8,252,200.00
Interest on cash reserve - previous period	0.00
Required cash reserve	8,252,200.00
Outstanding cash reserve end of period	8,252,200.00

Replenishment Fund	in EUR
Outstanding replenishment fund beginning of period	30.06
Interest on replenishment fund - previous period	0.00
Additional Receivables Amount	21,110,718.31
Outstanding replenishment fund end of period	3.93
Reserves	in EUR
Outstanding Commingling Reserve end of period	0.00
Outstanding Servicing Reserve end of period	0.00

Triggers*								
Required Rating BMW AG								
Reserves		Fitch	S&P	Moody's	DBRS	Trigger Breach		
Commingling/Servicing Reserve	Long Term Short Term	BBB F2	N/A N/A	N/A N/A	BBB low N/A	no no		

	Current Rating BMW AG						
Fitch S&P Moody's							
Long Term	N/A	А	A2	N/A			
Short Term	N/A	A-1	P-1	N/A			

^{*} Breach of this trigger in conjunction with any other event as set out in the Servicing Agreement and/or the Receivables Purchase Agreement will oblige BMW Bank GmbH to post additional cash collateral or change the sweep frequency (from the collections account to the issuer account) from monthly to daily.

The Reserves will be adjusted on a monthly basis and shall be deposited in the Issuer Account and exclusively reserved to cover risks.









Monthly Investor Report

Reporting Date: June 11, 2024 Payment Date: June 20, 2024 3

Period No.:

Monthly Period: May, 2024

Interest Period: May 21, 2024 to June 20, 2024

= 30 days

8. Performance Data

Aggregate outstanding notes balance

Beginning of period (in EUR) 750,200,000.00 End of period (in EUR) 750,200,000.00

31- 60 days past due	(in EUR)	(in %)
31- 60 days past due period before previous period	0.00	0.00
31- 60 days past due previous period	48,458.59	0.01
31 - 60 days past due current period	399,522.59	0.05
61- 90 days past due	(in EUR)	(in %)
61-90 days past due period before previous period	0.00	0.00
61- 90 days past due previous period	0.00	0.00
61-90 days past due current period	0.00	0.00
Cumulative Gross Loss Ratio	Current ratio	
Cumulative Gross Loss Ratio (in %)	0.00	
Performance data		
Number of contracts being 31 - 60 days delinquent	10	
Number of contracts being 61 - 90 days delinquent	0	

1 enormance data		
Number of contracts being 31 - 60 days delinquent	10	
Number of contracts being 61 - 90 days delinquent	0	
Balance of contracts being 31 - 60 days delinquent (in EUR)	399,522.59	
Balance of contracts being 61 - 90 days delinquent (in EUR)	0.00	
Defaulted amounts (in EUR)	15.08	
Cumulative defaulted amounts (in EUR)	32.33	
Recoveries (in EUR)	0.00	
Cumulative recoveries (in EUR)	0.00	









Monthly Investor Report

Reporting Date: June 11, 2024 Payment Date: June 20, 2024

Period No.: 3

Monthly Period: May, 2024

Interest Period: May 21, 2024 to June 20, 2024

= 30 days

9. Defaulted Amount & Recovery Amount

Collection Period	No. of Defaulted Agreements in Collection Period	Defaulted Amount in Collection Period (in EUR)	Cumulative Defaulted Amount since Initial Cut-Off Date (in EUR)	Cumulative Amount of Purchased Receivables (in EUR)	Cumulative Gross Loss Ratio (in %)	Recovery Amount in Collection Period (in EUR)	Cumulative Recoveries since Initial Cut-Off Date (in EUR)	Cumulative Net Losses (in EUR)	Cumulative Net Loss Ratio (in %)
Feb - 24	0	n/a	n/a	750,199,981.01	n/a	n/a	n/a	n/a	n/a
Mar - 24	0	0.00	0.00	768,930,877.97	0.00	0.00	0.00	0.00	0.00
Apr - 24	4	17.25	17.25	788,896,065.02	0.00	0.00	0.00	17.25	0.00
May - 24	6	15.08	32.33	810,006,783.33	0.00	0.00	0.00	32.33	0.00









Monthly Investor Report

Reporting Date: June 11, 2024 Payment Date: June 20, 2024

Period No.:

Monthly Period: May, 2024

Interest Period: May 21, 2024 to June 20, 2024

3

= 30 days

10. Defaulted Amount & Recovery Amount - Loan Level Data

Applicable only if loans have defaulted. Does not include defaulted amounts less than 10.00 EUR.

	Month / Year of Default	Month / Year of Loan Origination	Initial Principal Balance (in EUR)	Principal Balance of Loan at Default (in EUR)	Recovery Total (in EUR)	Principal Balance End of Period (in EUR)	Object Type (new / used)	Vehicle Series	Customer Type (private / commercial)	Out of Deal (Month / Year)
--	----------------------------	--	--	---	----------------------------	---	-----------------------------------	-------------------	---	----------------------------------









Monthly Investor Report

Reporting Date: June 11, 2024 Payment Date: June 20, 2024

Period No.: 3

Monthly Period: May, 2024

Interest Period: May 21, 2024 to June 20, 2024

= 30 days

11. Outstanding Note Balance

1. Note Balance	All Notes	Class A	Class B	
Initial Note Information				
ISIN code		XS2743720109	XS2743721172	
Currency		EUR	EUR	
Legal final maturity		Mar 2032	Mar 2032	
Rating (Fitch Moody's S&P DBRS)		AAA I N/A I N/A I AAA	N/A I	
Initial notes aggregate principal outstanding balance in EUR	750,200,000.00	700,000,000.00	50,200,000.00	
Nominal amount per note in EUR		100,000.00	100,000.00	
Initial number of notes per class in EUR		7,000	502	
Current Note Information				
Notes aggregate principal outstanding balance in EUR - BoP	750,200,000.00	700,000,000.00	50,200,000.00	
Available distribution amount in EUR	32,962,087.96			
Additional purchase price	21,110,718.31			
Redemption per class in EUR		0.00	0,00	
Redemption per note in EUR		0.00	0.00	
Notes aggregate principal outstanding balance in EUR - EoP	750,200,000.00	700,000,000.00	50,200,000.00	
Current pool factor		1.00	1.00	

2. Payments to Investor per Note	Class A	Class B	
Interest Type	Floating Rate	Fixed Rate	
Reference Rate	1M_EURIBOR	NONE	
Actual Interest Rate	3.817%	NONE	
Spread	0.43%	0.00%	
Coupon	4.247%	3.00%	
Day count fraction	Actual/360	Actual/360	
Interest days	30 days	30 days	
Principal outstanding per note in EUR - BoP	100,000.00	100,000.00	
Principal repayment per note in EUR	0.00	0.00	
Principal outstanding per note in EUR - EoP	100,000.00	100,000.00	
Interest payment per Note in EUR	353.92	250.00	









Monthly Investor Report

Reporting Date: June 11, 2024 Payment Date: June 20, 2024

Period No.:

Monthly Period: May, 2024

Interest Period: May 21, 2024 to June 20, 2024

3

= 30 days

11. Outstanding Note Balance

3. Credit Enhancement	Initial Period (in EUR)	Initial CE (in %)	Current Period (in EUR)	Current CE (in %)
Class A	700,000,000.00	7.79	700,000,000.00	7.79
Class B	50,200,000.00	1.10	50,200,000.00	1.10
Cash Reserve (+ Overcollateralisation)	8,252,200.00	0.00	8,252,200.00	0.00

BMW Bank GmbH complies with the retention requirement of a material net economic interest in accordance with article 6 of the Securitisation Regulation. A minimum of 5.0% of the net economic interest will be retained on an ongoing basis in form of retention of the Class B Notes and Subordinated Loan.

4. Clean-Up Call Option

If the current aggregate outstanding principal balance is less than 10% of the initial aggregate principal balance on the issue date or if all outstanding Class A notes are repaid in full, the seller will have the option under the receivables purchase agreement to demand from the issuer the resale of all outstanding purchased receivables.

Aggregate outstanding principal balance at end of period (in EUR) 750,199,996.07

Clean-Up option exercisable No









Monthly Investor Report

Reporting Date: June 11, 2024 Payment Date: June 20, 2024

Period No.: 3

Monthly Period: May, 2024

Interest Period: May 21, 2024 to June 20, 2024

= 30 days

12. Original Principal Balance

Initial Portfolio as of origination of contract

Group (in EUR) (by Original Principal Balance)	Original Principal Balance (in EUR)	Original Principal Balance (in % of total)	Number of Contracts	Number of Contracts (in % of total)
0.00 - 5,000.00	2,149,247.96	0.24	556	1.76
5.000,01 - 10.000,00	21,150,459.33	2.39	2,682	8.47
10.000,01 - 15.000,00	52,334,939.32	5.92	4,113	13.00
15.000,01 - 20.000,00	90,186,363.75	10.20	5,106	16.13
20.000,01 - 25.000,00	108,506,550.42	12.27	4,811	15.20
25.000,01 - 30.000,00	108,722,348.32	12.30	3,948	12.48
30.000,01 - 35.000,00	94,248,675.53	10.66	2,906	9.18
35.000,01 - 40.000,00	73,782,632.47	8.34	1,967	6.22
40.000,01 - 45.000,00	57,851,028.15	6.54	1,362	4.30
45.000,01 - 50.000,00	48,124,620.39	5.44	1,013	3.20
50.000,01 - 55.000,00	37,505,766.20	4.24	715	2.26
55.000,01 - 60.000,00	30,720,544.76	3.47	534	1.69
> 60.000,00	158,987,395.04	17.98	1,934	6.11
Total	884,270,571.64	100.00	31,647	100.00

27,941.69 Average: 1,500.00 Min: Max: 452,000.00







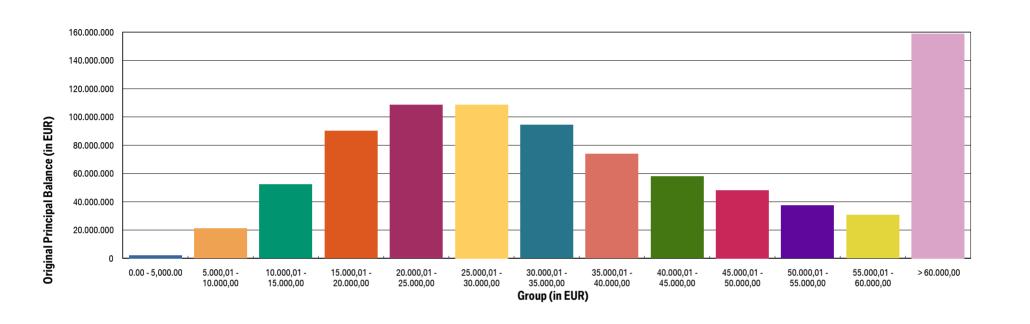


Reporting Date: June 11, 2024 Payment Date: June 20, 2024 3

Period No.:

Monthly Period: May, 2024

Interest Period: May 21, 2024 to June 20, 2024











Reporting Date: June 11, 2024 Payment Date: June 20, 2024

Period No.: 3

Monthly Period: May, 2024

Interest Period: May 21, 2024 to June 20, 2024

= 30 days

13. Aggregate Principal Balance

Initial Portfolio

Group (in EUR)	Aggregate Outstanding Principal Balance (in EUR)	Aggregate Outstanding Principal Balance (in % of total)	Number of Contracts	Number of Contracts (in % of total)
0.00 - 5,000.00	6,753,972.41	0.90	2,004	6.33
5.000,01 - 10.000,00	32,875,654.71	4.38	4,315	13.63
10.000,01 - 15.000,00	61,088,339.81	8.14	4,871	15.39
15.000,01 - 20.000,00	86,366,409.68	11.51	4,929	15.57
20.000,01 - 25.000,00	97,935,836.36	13.05	4,373	13.82
25.000,01 - 30.000,00	89,025,970.22	11.87	3,252	10.28
30.000,01 - 35.000,00	71,072,084.97	9.47	2,200	6.95
35.000,01 - 40.000,00	54,996,847.73	7.33	1,475	4.66
40.000,01 - 45.000,00	43,474,431.24	5.80	1,027	3.25
45.000,01 - 50.000,00	37,600,858.48	5.01	794	2.51
50.000,01 - 55.000,00	28,130,083.98	3.75	536	1.69
55.000,01 - 60.000,00	22,208,898.53	2.96	387	1.22
> 60.000,00	118,670,592.89	15.82	1,484	4.69
Total	750,199,981.01	100.00	31,647	100.00

Average: 23,705.25 Min: 350.71 Max: 410,600.79







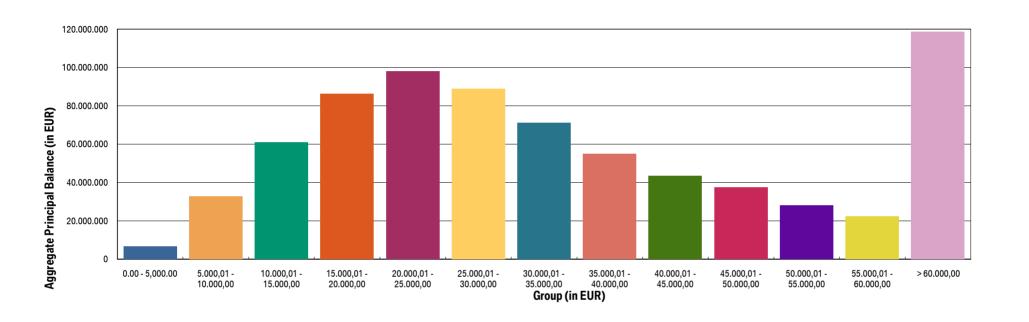


Reporting Date: June 11, 2024 Payment Date: June 20, 2024 3

Period No.:

Monthly Period: May, 2024

Interest Period: May 21, 2024 to June 20, 2024











Monthly Investor Report

Reporting Date: June 11, 2024 Payment Date: June 20, 2024

Period No.: 3

Monthly Period: May, 2024

Interest Period: May 21, 2024 to June 20, 2024

= 30 days

14. Aggregate Outstanding Principal Balance

Current Portfolio

Group (in EUR)	Aggregate Outstanding Principal Balance (in EUR)	Aggregate Outstanding Principal Balance (in % of total)	Number of Contracts	Number of Contracts (in % of total)
0.00 - 5,000.00	7,513,636.55	1.00	3,500	10.41
5.000,01 - 10.000,00	34,249,303.94	4.57	4,501	13.38
10.000,01 - 15.000,00	62,343,265.66	8.31	4,978	14.80
15.000,01 - 20.000,00	90,390,090.03	12.05	5,171	15.38
20.000,01 - 25.000,00	99,626,933.46	13.28	4,450	13.23
25.000,01 - 30.000,00	89,175,124.82	11.89	3,262	9.70
30.000,01 - 35.000,00	71,485,993.81	9.53	2,214	6.58
35.000,01 - 40.000,00	53,255,330.06	7.10	1,427	4.24
40.000,01 - 45.000,00	43,920,205.59	5.85	1,038	3.09
45.000,01 - 50.000,00	35,419,949.20	4.72	749	2.23
50.000,01 - 55.000,00	29,000,753.43	3.87	553	1.64
55.000,01 - 60.000,00	22,224,486.30	2.96	386	1.15
> 60.000,00	111,594,923.22	14.88	1,403	4.17
Total	750,199,996.07	100.00	33,632	100.00

Average: 22,306.14 Min: 0.00 Max: 401,357.44







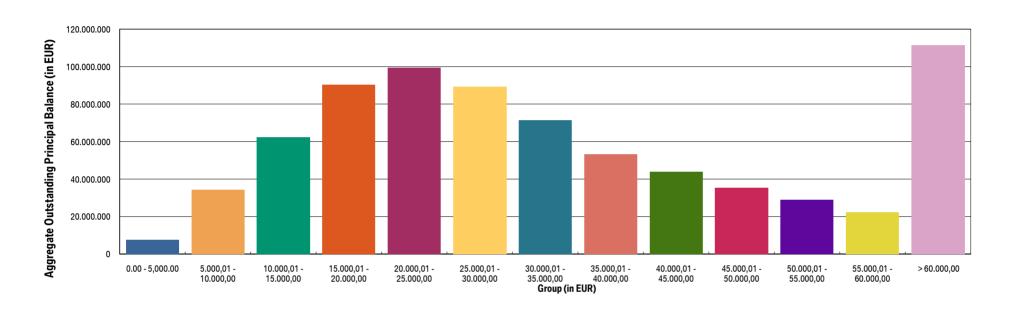


Reporting Date: June 11, 2024 Payment Date: June 20, 2024 3

Period No.:

Monthly Period: May, 2024

Interest Period: May 21, 2024 to June 20, 2024











Monthly Investor Report

Reporting Date: June 11, 2024 Payment Date: June 20, 2024

Period No.: 3

Monthly Period: May, 2024

Interest Period: May 21, 2024 to June 20, 2024

= 30 days

15. Down Payments

Current Portfolio

Group (in EUR)	Aggregate Outstanding Principal Balance (in EUR)	Aggregate Outstanding Principal Balance (in % of total)	Number of Contracts	Number of Contracts (in % of total)
No Down Payment	163,879,284.38	21.84	8,762	26.05
<= 1000.00	6,652,534.16	0.89	470	1.40
1.000,01 - 2.000,00	19,717,001.16	2.63	1,253	3.73
2.000,01 - 3.000,00	30,923,782.42	4.12	1,735	5.16
3.000,01 - 4.000,00	27,214,526.75	3.63	1,550	4.61
4.000,01 - 5.000,00	61,008,897.00	8.13	3,037	9.03
5.000,01 - 6.000,00	28,934,227.84	3.86	1,510	4.49
6.000,01 - 7.000,00	27,452,105.57	3.66	1,340	3.98
7.000,01 - 8.000,00	31,458,240.47	4.19	1,432	4.26
8.000,01 - 9.000,00	18,136,271.38	2.42	814	2.42
9.000,01 - 10.000,00	72,391,528.40	9.65	2,951	8.77
10.000,01 - 11.000,00	12,674,669.05	1.69	525	1.56
11.000,01 - 12.000,00	17,995,425.50	2.40	733	2.18
12.000,01 - 13.000,00	16,623,202.77	2.22	608	1.81
13.000,01 - 14.000,00	12,613,646.76	1.68	471	1.40
14.000,01 - 15.000,00	41,284,966.18	5.50	1,521	4.52
> 15.000,00	161,239,686.28	21.49	4,920	14.63
Total	750,199,996.07	100.00	33,632	100.00

Minimum Down Payment104.15Maximum Down Payment214,200.00Average Down Payment8,021.00Average Down Payment10,846.89

(customers that made a Down Payment)









Reporting Date: June 11, 2024 Payment Date: June 20, 2024

Period No.: 3

Monthly Period: May, 2024

Interest Period: May 21, 2024 to June 20, 2024

= 30 days

16. Borrower Concentration

Borrower (Top 20)	Aggregate Outstanding Principal Balance (in EUR)	Aggregate Outstanding Principal Balance (in % of total)	Number of Contracts	Number of Contracts (in % of total)
1	480,612.56	0.06	15	0.04
2	475,739.57	0.06	10	0.03
3	470,639.34	0.06	32	0.09
4	453,887.80	0.06	10	0.03
5	401,357.44	0.05	1	0.00
6	340,399.70	0.05	5	0.01
7	337,623.76	0.05	14	0.04
8	305,472.41	0.04	1	0.00
9	293,811.66	0.04	1	0.00
10	283,820.15	0.04	2	0.01
11	279,951.93	0.04	2	0.01
12	240,997.74	0.03	3	0.01
13	239,679.88	0.03	2	0.01
14	214,921.58	0.03	2	0.01
15	212,407.33	0.03	1	0.00
16	204,868.59	0.03	2	0.01
17	200,207.10	0.03	3	0.01
18	199,037.41	0.03	2	0.01
19	189,659.68	0.03	1	0.00
20	186,550.47	0.02	5	0.01
Total	6,011,646.10	0.80	114	0.34

Total Portfolio Balance	750,199,996.07
-------------------------	----------------









Reporting Date: June 11, 2024 Payment Date: June 20, 2024

Period No.: 3

Monthly Period: May, 2024

Interest Period: May 21, 2024 to June 20, 2024

= 30 days

17. Geographical Distribution

Initial Portfolio

Post code area	Aggregate Outstanding Principal Balance (in EUR)	Aggregate Outstanding Principal Balance (in % of total)	Number of Contracts	Number of contracts (in % of total)
post code area 0	34,023,074.22	4.54	1,507	4.76
post code area 1	43,306,866.88	5.77	1,698	5.37
post code area 2	72,123,076.23	9.61	2,984	9.43
post code area 3	70,011,972.53	9.33	2,994	9.46
post code area 4	90,111,919.40	12.01	3,820	12.07
post code area 5	85,655,558.41	11.42	3,709	11.72
post code area 6	100,032,181.76	13.33	4,134	13.06
post code area 7	89,100,526.07	11.88	3,895	12.31
post code area 8	102,043,885.68	13.60	4,129	13.05
post code area 9	63,790,919.83	8.50	2,777	8.77
Total	750,199,981.01	100.00	31,647	100.00









Reporting Date: June 11, 2024 Payment Date: June 20, 2024

Period No.: 3

Monthly Period: May, 2024

Interest Period: May 21, 2024 to June 20, 2024

= 30 days

17. Geographical Distribution

Post code area	Aggregate Outstanding Principal Balance (in EUR)	Aggregate Outstanding Principal Balance (in % of total)	Number of Contracts	Number of Contracts (in % of total)
post code area 0	34,180,918.70	4.56	1,589	4.72
post code area 1	43,531,619.92	5.80	1,824	5.42
post code area 2	72,063,171.01	9.61	3,167	9.42
post code area 3	69,715,784.34	9.29	3,173	9.43
post code area 4	90,177,099.15	12.02	4,065	12.09
post code area 5	86,359,245.54	11.51	3,968	11.80
post code area 6	99,748,818.16	13.30	4,376	13.01
post code area 7	88,945,208.45	11.86	4,130	12.28
post code area 8	101,545,839.69	13.54	4,391	13.06
post code area 9	63,822,331.14	8.51	2,944	8.75
post code area Others	109,959.97	0.01	5	0.01
Total	750,199,996.07	100.00	33.632	100.00







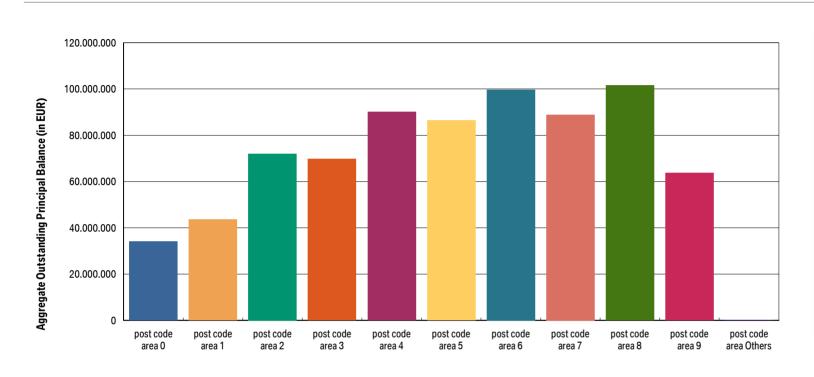


Reporting Date: June 11, 2024 Payment Date: June 20, 2024 3

Period No.:

Monthly Period: May, 2024

Interest Period: May 21, 2024 to June 20, 2024













Reporting Date: June 11, 2024 Payment Date: June 20, 2024

Period No.: 3

Monthly Period: May, 2024

Interest Period: May 21, 2024 to June 20, 2024

= 30 days

18. Car Type & Customer Group

Initial Portfolio

Car Type	Aggregate Outstanding Principal Balance (in EUR)	Aggregate Outstanding Principal Balance (in % of total)	Number of Contracts	Number of Contracts (in % of total)
New	363,503,693.62	48.45	10,601	33.50
Used	386,696,287.39	51.55	21,046	66.50
Total	750,199,981.01	100.00	31,647	100.00

Customer Group	Aggregate Outstanding Principal Balance (in EUR)	Aggregate Outstanding Principal Balance (in % of total)	Number of Contracts	Number of Contracts (in % of total)
Commercial	225,059,298.73	30.00	6,128	19.36
Private Individual	525,140,682.28	70.00	25,519	80.64
Total	750,199,981.01	100.00	31,647	100.00

Car Type	Aggregate Outstanding Principal Balance (in EUR)	Aggregate Outstanding Principal Balance (in % of total)	Number of Contracts	Number of Contracts (in % of total)
New	365,902,017.41	48.77	11,232	33.40
Used	384,297,978.66	51.23	22,400	66.60
Total	750,199,996.07	100.00	33,632	100.00

Customer Group	Aggregate Outstanding Principal Balance (in EUR)	Aggregate Outstanding Principal Balance (in % of total)	Number of Contracts	Number of Contracts (in % of total)
Commercial	225,056,877.85	30.00	6,513	19.37
Private Individual	525,143,118.22	70.00	27,119	80.63
Total	750,199,996.07	100.00	33,632	100.00









Monthly Investor Report

Reporting Date: June 11, 2024 Payment Date: June 20, 2024

Period No.: 3

Monthly Period: May, 2024

Interest Period: May 21, 2024 to June 20, 2024

= 30 days

19. Fuel Type

Fuel Type	Aggregate Outstanding Principal Balance (in EUR)	Aggregate Outstanding Principal Balance (in % of total)	Number of Contracts	Number of Contracts (in % of total)
В	388,251,639.31	51.75	18,213	5415
D	241,080,563.03	32.14	11,141	3313
E	39,734,873.58	5.30	1,259	374
U	21,872,875.05	2.92	1,287	383
X	40,636,577.11	5.42	1,170	348
<u> Y</u>	18,623,467.99	2.48	562	167
Total	750,199,996.07	100.00	33,632	100.00

B = Petrol; D = Diesel; E = Electric; G = LPG, H = Hydrogen; M = Methane; T = Ethanol; X = Hybrid-Petrol; Y = Hybrid-Diesel; Z= Hydrogen-Electric; U = Undefined.









Reporting Date: June 11, 2024 Payment Date: June 20, 2024

Period No.: 3

Monthly Period: May, 2024

Interest Period: May 21, 2024 to June 20, 2024

= 30 days

20. Delinquencies

Initial Portfolio

Days past due	Aggregate Outstanding Principal Balance (in EUR)	Aggregate Outstanding Principal Balance (in % of total)	Number of Contracts	Number of Contracts (in % of total)
1 - 30	0.00	0.00	0	0.00
31 - 60	0.00	0.00	0	0.00
61 - 90	0.00	0.00	0	0.00
91 - 120	0.00	0.00	0	0.00
> 120	0.00	0.00	0	0.00
Total	0.00	0.00	0	0.00

Days past due	Aggregate Principal Balance (in EUR)	Aggregate Principal Balance (in % of total)	Number of Contracts	Number of Contracts (in % of total)
1 - 30	7,377,089.00	0.98	267	0.79
31 - 60	399,522.59	0.05	10	0.03
61 - 90	0.00	0.00	0	0.00
91 - 120	0.00	0.00	0	0.00
> 120	0.00	0.00	0	0.00
Total	7.776.611,59	1.04	277	0.82









Monthly Investor Report

Reporting Date: June 11, 2024 Payment Date: June 20, 2024

Period No.: 3

Monthly Period: May, 2024

Interest Period: May 21, 2024 to June 20, 2024

= 30 days

21. Delinquencies Analysis

Monthly Period	Performing (in EUR)	31-60 days past due (in EUR)	61-90 days past due (in EUR)	91-120 days past due (in EUR)	>120 days past due (in EUR)
Mar - 24	750,199,981.78	0.00	0.00	0.00	0.00
Apr - 24	750,151,511.35	48,458.59	0.00	0.00	0.00
May - 24	749,800,473.48	399,522.59	0.00	0.00	0.00









Reporting Date: June 11, 2024 Payment Date: June 20, 2024

Period No.:

Monthly Period: May, 2024

Interest Period: May 21, 2024 to June 20, 2024

3

= 30 days

22. Seasoning

Initial Portfolio

Group (in months)	Aggregate Outstanding Principal Balance (in EUR)	Aggregate Outstanding Principal Balance (in % of total)	Number of Contracts	Number of Contracts (in % of total)
<= 6	260,231,696.21	34.69	9,085	28.71
> 6 - <= 12	254,349,320.96	33.90	9,859	31.15
> 12 - <= 24	154,051,837.53	20.53	7,107	22.46
> 24 - <= 36	39,476,902.97	5.26	2,513	7.94
> 36 - <= 42	11,673,038.44	1.56	782	2.47
> 42 - <= 48	7,894,670.91	1.05	608	1.92
> 48 - <= 53	12,175,208.61	1.62	880	2.78
> 53	10,347,305.38	1.38	813	2.57
Total	750,199,981.01	100.00	31,647	100.00

WA Seasoning (in months): 12.20
Min (in months): 2.00
Max (in months): 60.00









Monthly Investor Report

Reporting Date: June 11, 2024 Payment Date: June 20, 2024

Period No.: 3

Monthly Period: May, 2024

Interest Period: May 21, 2024 to June 20, 2024

= 30 days

22. Seasoning

Current Portfolio

Group (in months)	Aggregate Principal Balance (in EUR)	Aggregate Principal Balance (in % of total)	Number of Contracts	Number of Contracts (in % of total)
<= 6	120,392,297.63	16.05	4,185	12.44
> 6 - <= 12	289,707,903.69	38.62	11,276	33.53
> 12 - <= 24	245,898,763.63	32.78	11,155	33.17
> 24 - <= 36	51,808,128.91	6.91	3,478	10.34
> 36 - <= 42	10,390,918.44	1.39	724	2.15
> 42 - <= 48	8,925,279.01	1.19	758	2.25
> 48 - <= 53	8,788,259.75	1.17	684	2.03
> 53	14,288,445.01	1.90	1,372	4.08
Total	750,199,996.07	100.00	33,632	100.00

 WA Seasoning Term :
 14,76

 Min :
 2,00

 Max :
 63,00









Reporting Date: June 11, 2024 Payment Date: June 20, 2024 3

Period No.:

Monthly Period: May, 2024

Interest Period: May 21, 2024 to June 20, 2024

= 30 days

23. Remaining Term

Initial Portfolio

Group (in months)	Aggregate Outstanding Principal Balance (in EUR)	Aggregate Outstanding Principal Balance (in % of total)	Number of Contracts	Number of Contracts (in % of total)
<= 6	18,193,972.46	2.43	1,624	5.13
> 6 - <= 12	30,551,660.73	4.07	2,406	7.60
> 12 - <= 24	106,314,280.06	14.17	6,260	19.78
> 24 - <= 36	249,819,543.36	33.30	9,737	30.77
> 36 - <= 42	91,875,592.36	12.25	3,412	10.78
> 42 - <= 48	92,994,354.38	12.40	3,141	9.93
> 48 - <= 53	77,494,080.65	10.33	2,490	7.87
> 53	82,956,497.01	11.06	2,577	8.14
Total	750,199,981.01	100.00	31,647	100.00

WA Remaining Term (in months): 35.36 Min (in months): 3.00 Max (in months): 60.00









Monthly Investor Report

Reporting Date: June 11, 2024 Payment Date: June 20, 2024

Period No.: 3

Monthly Period: May, 2024

Interest Period: May 21, 2024 to June 20, 2024

= 30 days

23. Remaining Term

Current Portfolio

Group (in months)	Aggregate Principal Balance (in EUR)	Aggregate Principal Balance (in % of total)	Number of Contracts	Number of Contracts (in % of total)
<= 6	26,437,648.84	3.52	3,582	10.65
> 6 - <= 12	31,317,995.77	4.17	2,512	7.47
> 12 - <= 24	141,845,419.93	18.91	7,677	22.83
> 24 - <= 36	239,710,035.22	31.95	9,316	27.70
> 36 - <= 42	100,493,031.85	13.40	3,657	10.87
> 42 - <= 48	86,896,584.55	11.58	2,969	8.83
> 48 - <= 53	86,280,853.90	11.50	2,781	8.27
> 53	37,218,426.01	4.96	1,138	3.38
Total	750,199,996.07	100.00	33,632	100.00

 WA RemainingTerm:
 32.89

 Min:
 0.00

 Max:
 58.00







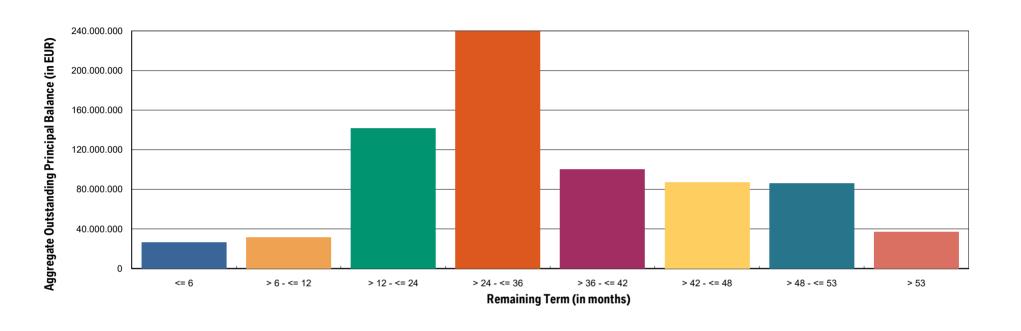


Reporting Date: June 11, 2024 Payment Date: June 20, 2024 3

Period No.:

Monthly Period: May, 2024

Interest Period: May 21, 2024 to June 20, 2024











Monthly Investor Report

Reporting Date: June 11, 2024 Payment Date: June 20, 2024

Period No.: 3

Monthly Period: May, 2024

Interest Period: May 21, 2024 to June 20, 2024

= 30 days

24. Original Term

Initial Portfolio

Group (in months)	Aggregate Outstanding Principal Balance (in EUR)	Aggregate Outstanding Principal Balance (in % of total)	Number of Contracts	Number of Contracts (in % of total)
<= 6	0.00	0.00	0	0.00
> 6 - <= 12	207,531.26	0.03	61	0.19
> 12 - <= 24	25,586,814.03	3.41	2,075	6.56
> 24 - <= 36	263,861,845.06	35.17	11,262	35.59
> 36 - <= 42	4,314,766.55	0.58	282	0.89
> 42 - <= 48	161,535,453.50	21.53	6,270	19.81
> 48 - <= 53	899,191.34	0.12	70	0.22
> 53	293,794,379.27	39.16	11,627	36.74
Total	750,199,981.01	100.00	31,647	100.00

WA Original Term (in months): 47.56
Min (in months): 12.00
Max (in months): 96.00









Monthly Investor Report

Reporting Date: June 11, 2024 Payment Date: June 20, 2024

Period No.: 3

Monthly Period: May, 2024

Interest Period: May 21, 2024 to June 20, 2024

= 30 days

24. Original Term

Current Portfolio

Group (in months)	Aggregate Principal Balance (in EUR)			Number of Contracts (in % of total)
<= 6	0.00	0.00	0	0.00
> 6 - <= 12	128,802.41	0.02	67	0.20
> 12 - <= 24	23,728,242.89	3.16	2,217	6.59
> 24 - <= 36	263,015,927.57	35.06	11,959	35.56
> 36 - <= 42	4,281,212.36	0.57	300	0.89
> 42 - <= 48	163,352,044.86	21.77	6,685	19.88
> 48 - <= 53	828,435.72	0.11	75	0.22
> 53	294,865,330.26	39.30	12,329	36.66
Total	750,199,996.07	100.00	33,632	100.00

 WA Original Term :
 47.66

 Min :
 12.00

 Max :
 96.00









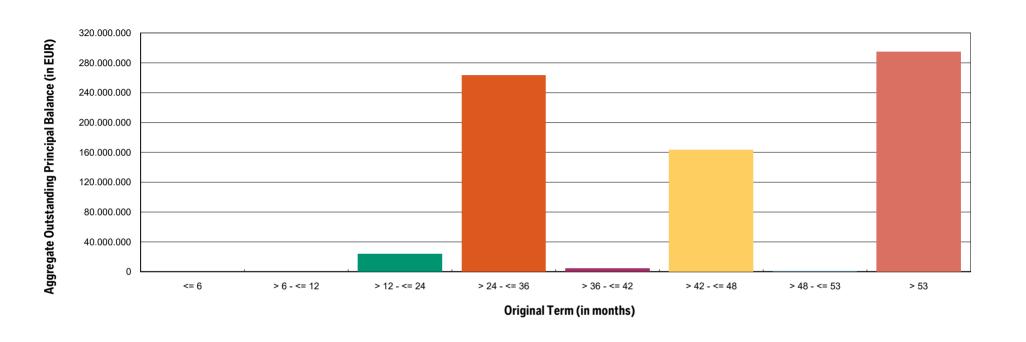
Reporting Date: June 11, 2024 Payment Date: June 20, 2024 3

Period No.:

Monthly Period: May, 2024

Interest Period: May 21, 2024 to June 20, 2024

= 30 days











Monthly Investor Report

Reporting Date: June 11, 2024 Payment Date: June 20, 2024

Period No.: 3

Monthly Period: May, 2024

Interest Period: May 21, 2024 to June 20, 2024

= 30 days

25. Vehicle Class

Initial Portfolio

Group	Aggregate Outstanding Principal Balance (in EUR)	Aggregate Outstanding Principal Balance (in % of total)	Number of Contracts	Number of Contracts (in % of total)
BMW 1 Series	58,060,639.46	7.74	3,711	11.73
BMW 2 Series	52,395,670.10	6.98	2,606	8.23
BMW 3 Series	77,563,313.21	10.34	3,327	10.51
BMW 4 Series	48,920,549.81	6.52	1,498	4.73
BMW 5 Series	67,269,115.33	8.97	2,745	8.67
BMW 6 Series	3,642,919.32	0.49	139	0.44
BMW 7 Series	12,150,122.59	1.62	289	0.91
BMW 8 Series	9,997,822.16	1.33	153	0.48
BMW X1 Series	55,794,126.08	7.44	2,734	8.64
BMW X2 Series	17,294,540.31	2.31	801	2.53
BMW X3 Series	60,385,959.31	8.05	2,048	6.47
BMW X4 Series	21,201,180.49	2.83	639	2.02
BMW X5 Series	55,818,614.05	7.44	1,170	3.70
BMW X6 Series	17,918,719.10	2.39	332	1.05
BMW X7 Series	9,919,570.10	1.32	133	0.42
BMW Z Series	11,570,764.00	1.54	346	1.09
BMWi Series	5,007,327.63	0.67	237	0.75
MINI	88,156,800.20	11.75	5,069	16.02
Non BMW Group Models (incl. Motorcycles)	24,398,544.40	3.25	1,219	3.85
Other BMW Group (incl. Motorcycles)	52,733,683.36	7.03	2,451	7.74
Total	750,199,981.01	100.00	31,647	100.00









Monthly Investor Report

Reporting Date: June 11, 2024 Payment Date: June 20, 2024

Period No.: 3

Monthly Period: May, 2024

Interest Period: May 21, 2024 to June 20, 2024

= 30 days

25. Vehicle Class

Group	Aggregate Principal Balance (in EUR)	Aggregate Principal Balance (in % of total)	Number of Contracts	Number of Contracts (in % of total)
BMW 1 Series	58,593,403.79	7.81	3,976	11.82
BMW 2 Series	52,206,590.41	6.96	2,774	8.25
BMW 3 Series	77,852,083.80	10.38	3,564	10.60
BMW 4 Series	49,084,342.30	6.54	1,593	4.74
BMW 5 Series	65,845,185.51	8.78	2,886	8.58
BMW 6 Series	3,546,613.26	0.47	144	0.43
BMW 7 Series	11,943,056.13	1.59	300	0.89
BMW 8 Series	10,188,134.77	1.36	165	0.49
BMW X1 Series	55,895,711.45	7.45	2,907	8.64
BMW X2 Series	17,632,138.98	2.35	856	2.55
BMW X3 Series	60,684,013.10	8.09	2,171	6.46
BMW X4 Series	20,829,904.69	2.78	663	1.97
BMW X5 Series	55,678,096.73	7.42	1,228	3.65
BMW X6 Series	18,285,663.23	2.44	356	1.06
BMW X7 Series	10,444,202.77	1.39	144	0.43
BMW Z Series	11,298,254.62	1.51	358	1.06
BMWi Series	5,099,182.45	0.68	258	0.77
MINI	89,057,645.35	11.87	5,416	16.10
Non BMW Group Models (incl. Motorcycles)	23,780,720.87	3.17	1,290	3.84
Other BMW Group (incl. Motorcycles)	52,255,051.86	6.97	2,583	7.68
Total	750,199,996.07	100.00	33,632	100.00









Reporting Date: June 11, 2024 Payment Date: June 20, 2024 3

Period No.:

Monthly Period: May, 2024

Interest Period: May 21, 2024 to June 20, 2024

= 30 days

26. Payment Type

Initial Portfolio:

Group	Aggregate Outstanding Principal Balance (in EUR)	Aggregate Outstanding Principal Balance (in % of total)	Number of Contracts	Number of Contracts (in % of total)
Direct debit	748,630,297.22	99.79	31,596	99.84
Self payment	1,569,683.79	0.21	51	0.16
Total	750,199,981.01	100.00	31,647	100.00

Group	Aggregate Principal Balance (in EUR)	Aggregate Principal Balance (in % of total)	Number of Contracts	Number of Contracts (in % of total)
Direct debit	748,203,528.01	99.73	33,558	99.78
Self payment	1,996,468.06	0.27	74	0.22
Total	750,199,996.07	100.00	33,632	100.00









Monthly Investor Report

Reporting Date: June 11, 2024 Payment Date: June 20, 2024

Period No.: 3

Monthly Period: May, 2024

Interest Period: May 21, 2024 to June 20, 2024

= 30 days

27. Interest Rates

		Weighted Average Interest Rate (APR in %)
Aggregate Outstanding Principal Balance (Initial)	750,199,981.01	4.99
Aggregate Outstanding Principal Balance	750,199,996.07	5.01

		Weighted Average Nominal Interest Rate (in %)
Aggregate Outstanding Principal Balance (Initial)	750,199,981.01	4.87
Aggregate Outstanding Principal Balance	750,199,996.07	4.88









Monthly Investor Report

Reporting Date: June 11, 2024 Payment Date: June 20, 2024

Period No.: 3

Monthly Period: May, 2024

Interest Period: May 21, 2024 to June 20, 2024

= 30 days

28. Credit Type

Initial Portfolio

Credit Type	Aggregate Outstanding Principal Balance (in EUR)	Aggregate Outstanding Principal Balance (in % of total)	Number of Contracts	Number of Contracts (in % of total)
Balloon	738,212,049.81	98.40	30,233	95.53
Equal Instalment Loan	11,987,931.20	1.60	1,414	4.47
Total	750,199,981.01	100.00	31,647	100.00

Total	750,199,996.07	100.00	33,632	100.00
Equal Instalment Loan	11,237,591.77	1.50	1,517	4.51
Balloon	738,962,404.30	98.50	32,115	95.49
Credit Type	Aggregate Principal Balance (in EUR)	Aggregate Principal Balance (in % of total)		









Reporting Date: June 11, 2024 Payment Date: June 20, 2024

Period No.: 3

Monthly Period: May, 2024

Interest Period: May 21, 2024 to June 20, 2024

= 30 days

29. Contracts per Customer

Initial Portfolio

Group	Aggregate Outstanding Principal Balance (in EUR)	Aggregate Outstanding Principal Balance (in % of total)	Number of Contracts	Number of Contracts (in % of total)
1	726,310,424.09	96.82	30,931	97.74
2 - 4	20,955,910.49	2.79	621	1.96
5 - 7	465,884.43	0.06	16	0.05
8 - 10	984,078.39	0.13	20	0.06
> 10	1,483,683.61	0.20	59	0.19
Total	750,199,981.01	100.00	31,647	100.00

Group	Aggregate Outstanding Principal Balance (in EUR)	Aggregate Outstanding Principal Balance (in % of total)	Number of Contracts	Number of Contracts (in % of total)
1	726,195,111.04	96.80	32,841	97.65
2 - 4	21,013,022.53	2.80	689	2.05
5 - 7	773,359.47	0.10	21	0.06
8 - 10	929,627.37	0.12	20	0.06
>10	1,288,875.66	0.17	61	0.18
Total	750,199,996.07	100.00	33,632	100.00









Reporting Date: June 11, 2024 Payment Date: June 20, 2024 3

Period No.:

Monthly Period: May, 2024

Interest Period: May 21, 2024 to June 20, 2024

= 30 days

30. Replenishment Conditions

Replenishment Condition	Aggregate Principal Balance (in EUR)	Aggregate Principal Balance (in % of total)	Limit Value	Condition met?
Single Borrower Limit	480,612.56	0.06	<= 1,000,000.00	yes
Used Vehicle Limit	384,297,978.66	51.23	<= 60.00	yes
Commercial Customer Limit	225,056,877.85	30.00	<= 30.00	yes

Replenishment Condition	Current Value (in %)	Limit Value (in %)	Condition met?
Weighted Average APR	5.01	>= 4.00	yes









Reporting Date: June 11, 2024 Payment Date: June 20, 2024

Period No.: 3

Monthly Period: May, 2024

Interest Period: May 21, 2024 to June 20, 2024

= 30 days

31. Amortisation

Initial Portfolio

Period	Principal Balance (in EUR)
	750,199,981.01
1	741,106,853.00
2	731,977,606.74
3	719,010,402.97
4	705,862,099.65
5	693,205,946.84
6	679,567,631.54
7	667,006,217.05
8	654,745,102.85
9	641,801,916.63
10	628,744,941.75
11	615,933,227.87
12	603,542,411.88
13	591,571,366.26
14	579,056,644.50
15	566,707,200.21
16	554,394,318.04
17	540,959,335.05
18	527,578,906.20
19	514,709,917.26
20	501,618,621.81
21	487,676,256.15
22	472,853,881.30
23	456,325,086.53
24	440,456,509.54
25	422,071,997.97
26	402,732,036.89
27	385,322,141.14
28	366,029,197.00
29	343,918,376.17
30	323,326,211.87

Period	Principal Balance in EUR	Reduction in EUR
	750,199,996.07	
1	736,087,664.28	14,112,331.79
2	723,206,374.64	12,881,289.64
3	709,348,863.55	13,857,511.09
4	696,513,412.45	12,835,451.10
5	683,835,243.99	12,678,168.46
6	670,451,402.70	13,383,841.29
7	657,065,037.19	13,386,365.51
8	643,901,240.89	13,163,796.30
9	631,104,467.42	12,796,773.47
10	618,663,516.16	12,440,951.26
11	605,791,271.01	12,872,245.15
12	593,185,769.65	12,605,501.36
13	580,397,473.88	12,788,295.77
14	566,565,409.35	13,832,064.53
15	552,761,080.88	13,804,328.47
16	539,314,584.95	13,446,495.93
17	525,643,128.88	13,671,456.07
18	511,096,509.66	14,546,619.22
19	495,898,539.29	15,197,970.37
20	478,558,126.99	17,340,412.30
21	462,218,334.18	16,339,792.81
22	443,168,201.82	19,050,132.36
23	423,415,359.86	19,752,841.96
24	405,025,817.15	18,389,542.71
25	385,110,451.75	19,915,365.40
26	361,890,515.32	23,219,936.43
27	340,714,497.70	21,176,017.62
28	320,761,813.25	19,952,684.45
29	299,522,539.81	21,239,273.44
30	277,009,899.67	22,512,640.14









Monthly Investor Report

Compartment German Auto Loans 13

31. Amortisation

Initial Portfolio

Period	Principal Balance (in EUR)
31	304,114,360.95
32	283,710,649.10
33	261,896,086.34
34	237,195,681.31
35	228,174,167.20
36	218,726,369.78
37	207,676,306.66
38	195,867,288.07
39	184,893,540.64
40	172,454,533.25
41	159,035,257.86
42	147,900,695.17
43	136,146,625.65
44	125,565,032.69
45	114,429,466.36
46	101,602,757.32
47	93,637,951.02
48	86,378,014.85
49	78,184,730.60
50	69,507,291.61
51	61,738,122.65
52	51,901,906.85
53	41,368,954.20
54	33,716,252.85
55	24,745,651.97
56	16,388,351.46
57	8,486,952.11
58	3,668.04
59	1,194.02
60	0.00

Current Portfolio

Period	Principal Balance in EUR	Reduction in EUR
31	251,697,924.18	25,311,975.49
32	241,260,413.18	10,437,511.00
33	230,858,853.26	10,401,559.92
34	218,668,380.03	12,190,473.23
35	206,286,263.73	12,382,116.30
36	194,471,899.41	11,814,364.32
37	181,438,900.84	13,032,998.57
38	167,483,420.21	13,955,480.63
39	155,830,059.63	11,653,360.58
40	143,605,583.55	12,224,476.08
41	132,620,481.25	10,985,102.30
42	121,142,850.81	11,477,630.44
43	107,913,443.58	13,229,407.23
44	99,111,834.17	8,801,609.41
45	91,081,407.17	8,030,427.00
46	82,418,319.78	8,663,087.39
47	73,158,665.25	9,259,654.53
48	65,114,551.94	8,044,113.31
49	54,970,620.27	10,143,931.67
50	44,148,339.53	10,822,280.74
51	36,102,429.06	8,045,910.47
52	26,929,007.28	9,173,421.78
53	18,299,407.85	8,629,599.43
54	10,079,503.06	8,219,904.79
55	1,208,516.42	8,870,986.64
56	562,415.53	646,100.89
57	208,124.90	354,290.63
58	0.00	208,124.90
59	0.00	0.00
60	0.00	0.00

Reporting Date:

Payment Date:

Monthly Period: Interest Period:

Period No.:

June 11, 2024

June 20, 2024

= 30 days

May 21, 2024 to June 20, 2024

3 May, 2024









32. Priority of Payments

All values in EUR

Available Distribution Amount	+	32,962,087.96
Taxes	-	0.00
Trustee Payment	-	0.00
Senior Expenses	-	454.30
Swap Net Payment	-	0.00
Class A Interest	-	2,477,440.00
Cash Reserve	-	8,252,200.00
Replenishment Amount	-	21,110,718.31
Class A Principal	-	0.00
Class B Interest	-	125,500.00
Class B Principal	-	0.00
Swap Termination Event	-	0.00
Subordinated Loan Interest	-	40,002.54
Subordinated Loan Principal	-	0.00
Seller	-	955,772.81

Reporting Date: June 11, 2024 Payment Date: June 20, 2024

Period No.: 3

Monthly Period: May, 2024

Interest Period: May 21, 2024 to June 20, 2024

= 30 days









Monthly Investor Report

Compartment German Auto Loans 13

Reporting Date: June 11, 2024 Payment Date: June 20, 2024

Period No.:

Monthly Period: May, 2024

Interest Period: May 21, 2024 to June 20, 2024

3

= 30 days

33. Transaction Costs

Cost Category (in EUR)	Class A	Class B	Subordinated Loan	Total
Senior Expenses				454.30
Interest accrued for the Period	2,477,440.00	125,500.00	40,002.54	2,642,942.54
Interest payments for the Period	2,477,440.00	125,500.00	40,002.54	2,642,942.54
Cumulative Interest Payments	7,643,230.00	384,868.34	123,214.52	8,151,312.86
Unpaid Interest for the Period	0.00	0.00	0.00	0.00
Cumulative Unpaid Interest	0.00	0.00	0.00	0.00









Reporting Date: June 11, 2024 Payment Date: June 20, 2024 3

Period No.:

Monthly Period: May, 2024

Interest Period: May 21, 2024 to June 20, 2024

= 30 days

34. Ratings

	Fitch	S&P	Moodys	DBRS
Notes - current ratings				
Class A	AAA	N/A	N/A	AAA
Class B	N/A	N/A	N/A	N/A

			Fitch	S&P	Moodys	DBRS	Trigger Breached
Transaction Parties -	current ratings						
	BMW AG	long term	N/A	Α	A2	N/A	no
		short term	N/A	A-1	P-1	N/A	no
Issuer Account Bank:	The Bank of New York Mellon	long term	AA	N/A	N/A	AA high	no
		short term	F1+	N/A	N/A	R-1 H	no
Swap Provider:	ING Bank N.V.	long term	AA-	N/A	N/A	AA low	no
-		short term	F1+	N/A	N/A	R-1 M	no

			Fitch	S&P	Moodys	DBRS
Transaction Parties -	required ratings					
	BMW AG	long term	BBB	N/A	N/A	BBB low
		short term	F2	N/A	N/A	N/A
Issuer Account Bank:	The Bank of New York Mellon	long term	Α	N/A	N/A	Α
		short term	F1	N/A	N/A	N/A
Swap Provider:	ING Bank N.V.	long term	Α	N/A	N/A	А
		short term	F1	N/A	N/A	N/A









Monthly Investor Report

35. Swap Counterparty Data

Swap Counterparty Data	
Swap counterparty provider	ING Bank N.V.
Swap termination event	No

Swap Data	
Swap type	Fixed floating interest rate swap
Notional amount (in EUR)	700,000,000.00
Fixed rate (in %)	2.8970
Floating rate (Euribor in %)	3.8170
Net swap payments (in EUR) (- from SPV / + to SPV)	536,666.66

Reporting Date: June 11, 2024 Payment Date: June 20, 2024

Period No.: 3

Monthly Period: May, 2024

Interest Period: May 21, 2024 to June 20, 2024

= 30 days